

# Credit Card Transaction Report

Revenue

55M

Interest

7.84M

Trans Count

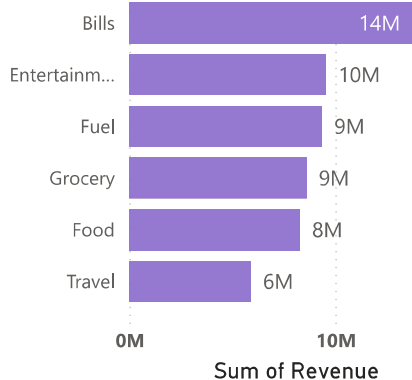
656K

Trans Amt

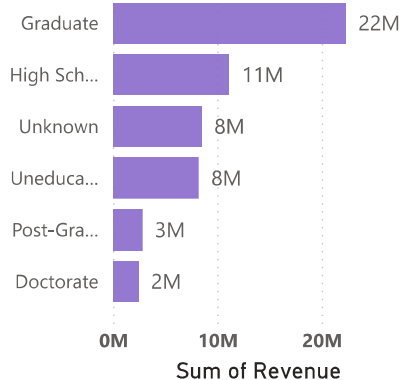
45M

Card_Category	Sum of Revenue	Sum of Total_Trans_Amt	Sum of Interest_Earned
Blue	46139398	36957875	64,95,887.74
Gold	2454072	2024078	3,73,784.16
Platinum	1135608	953314	1,61,629.05
Silver	5586332	4586746	8,12,081.28
Total	55315410	44522013	78,43,382.23

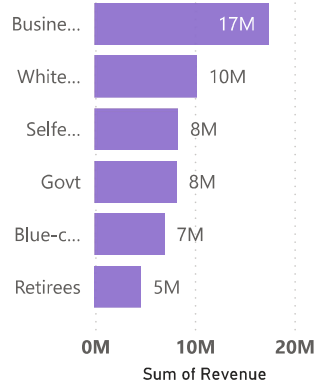
Revenue by Exp Type



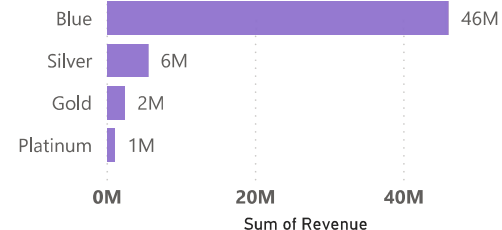
Revenue by Education\_Level



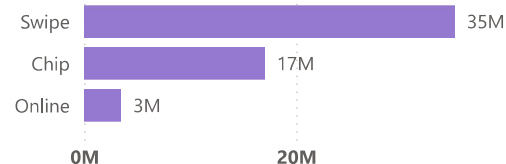
Revenue by Customer\_Job



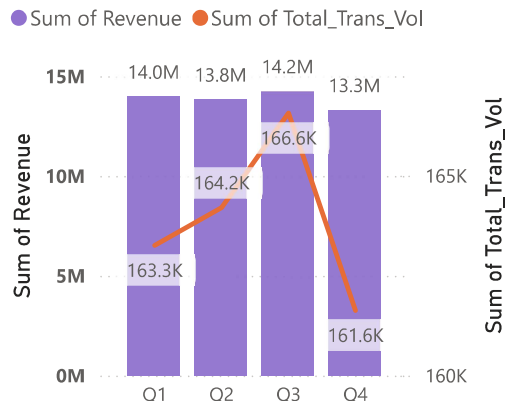
Revenue by Card\_Category



Revenue by Use Chip



QTR Revenue and Total Trans Count



Q4

Q3

Q2

Q1

Week\_Start\_Date

All

F

M

Med

Low

High

Silver

Blue

Gold

Platinum