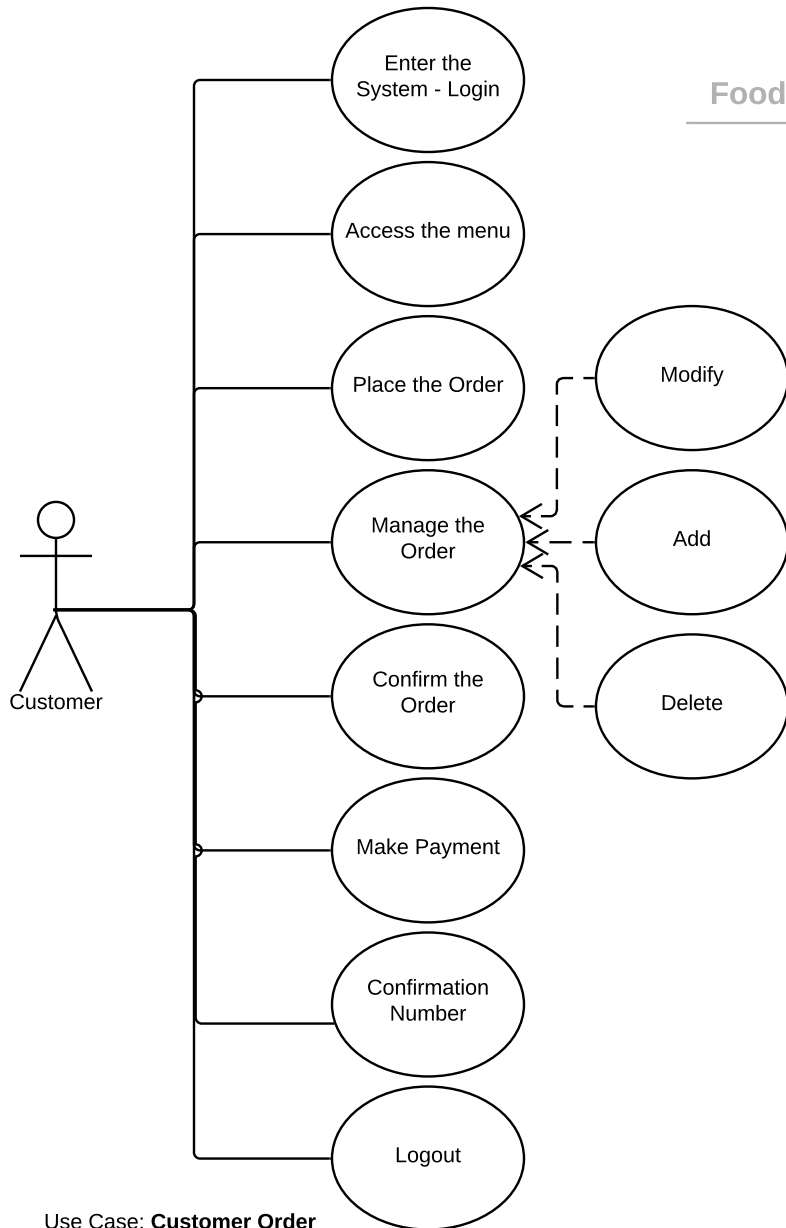


Food Kiosk - Requirements (Use Cases)

Mohamed, Mona | May 29, 2019



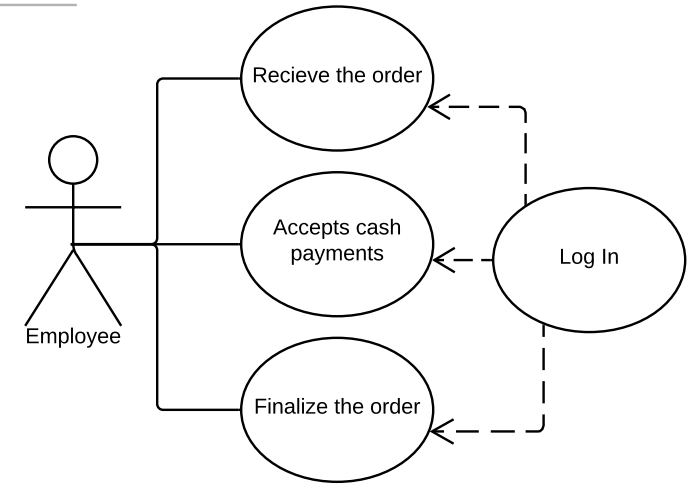
Use Case: Customer Order

Initial Condition: System Welcome Screen

Steps:

1. Login on the System
2. Access the menu
3. Select Items from the menu
4. Review the order before confirmation
5. Make changes if needed
6. Confirm the order
7. Choose the payment method
8. Make the payment
9. Recieve the confirmation of the order
10. Logout

Post Condition: Return to Welcome Screen



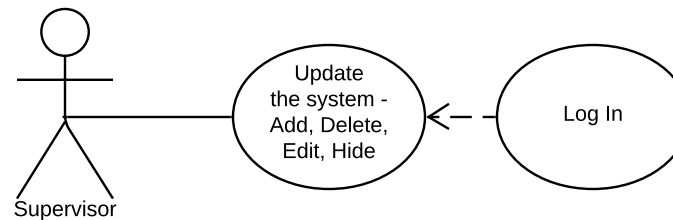
Use Case: Employee Accepts Cash and complete the order

Initial Condition: Welcome Screen - Customer choose cash payment on kiosk

Steps:

1. Recieve the confirmation number from the customer
2. Check the cofirmation number
3. Recive the cash amount from the customer
4. Provides change if required
5. Update the payment status
6. Finalize and close the order

Post Condition: Transaction is completed



Use Case: Supervisor Update the system

Initial Condition: Welcome Screen - Some adjustments need to be done

Steps:

1. Login
2. Access Admin Panel
3. Make the required adjustments: (Add new menu items, delete items that are not exisit anymore, update price, update ingredients, hide items that can not be served on this day ..etc)
4. Confirm and save the adjustments
5. Log out

Post Condition: System is returned to normal status