

# ESG



18.41

Average of Total ESG Risk ...

4.91

Average of Environment ...

5.75

Average of Governance Ri...

7.75

Average of Social Risk Score

Industry

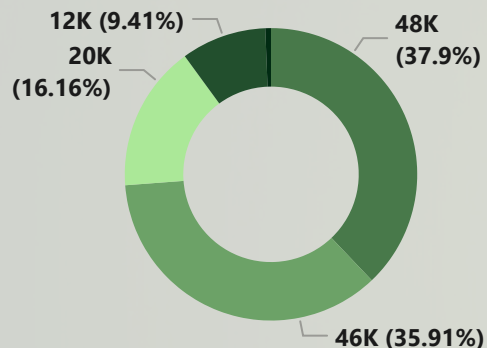
All

Sector

All

## ESG RISK ANALYSIS

### ESG Risk level Distribution



ESG Risk Category

Medium

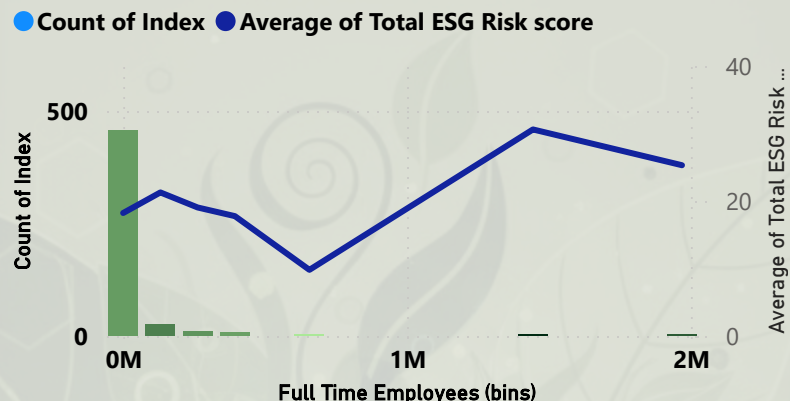
Low

Negligible

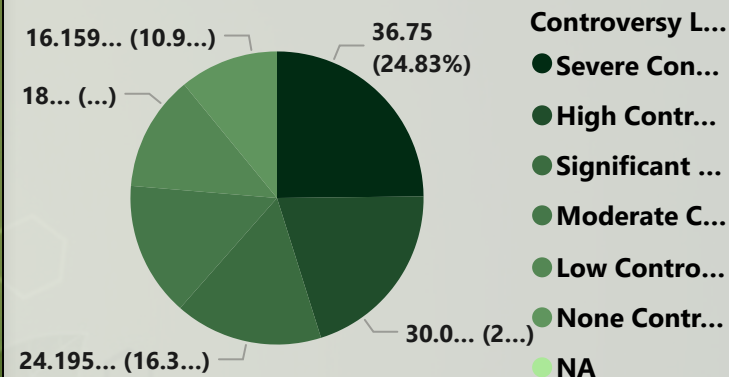
High

Severe

### Average Risk Score by Employee Count



### Average Risk score by Controversy Level



### Average of Risk score by Sector

Sector ●Energy ●Utilities ●Consu... ●Basic ... ●Financi... ●Industr...

Energy	Consumer Def...	Financial Services	Healthc...	Techn...
20.43	23.33	20.23	16.78	13.58
Utilities	Basic Materials	Industrials	Communication S...	Real Estate
23.37	23.07	19.74	17.20	

### Average of Risk score by Industry

Average of Total ESG Risk score 29.90 to 39.10

