




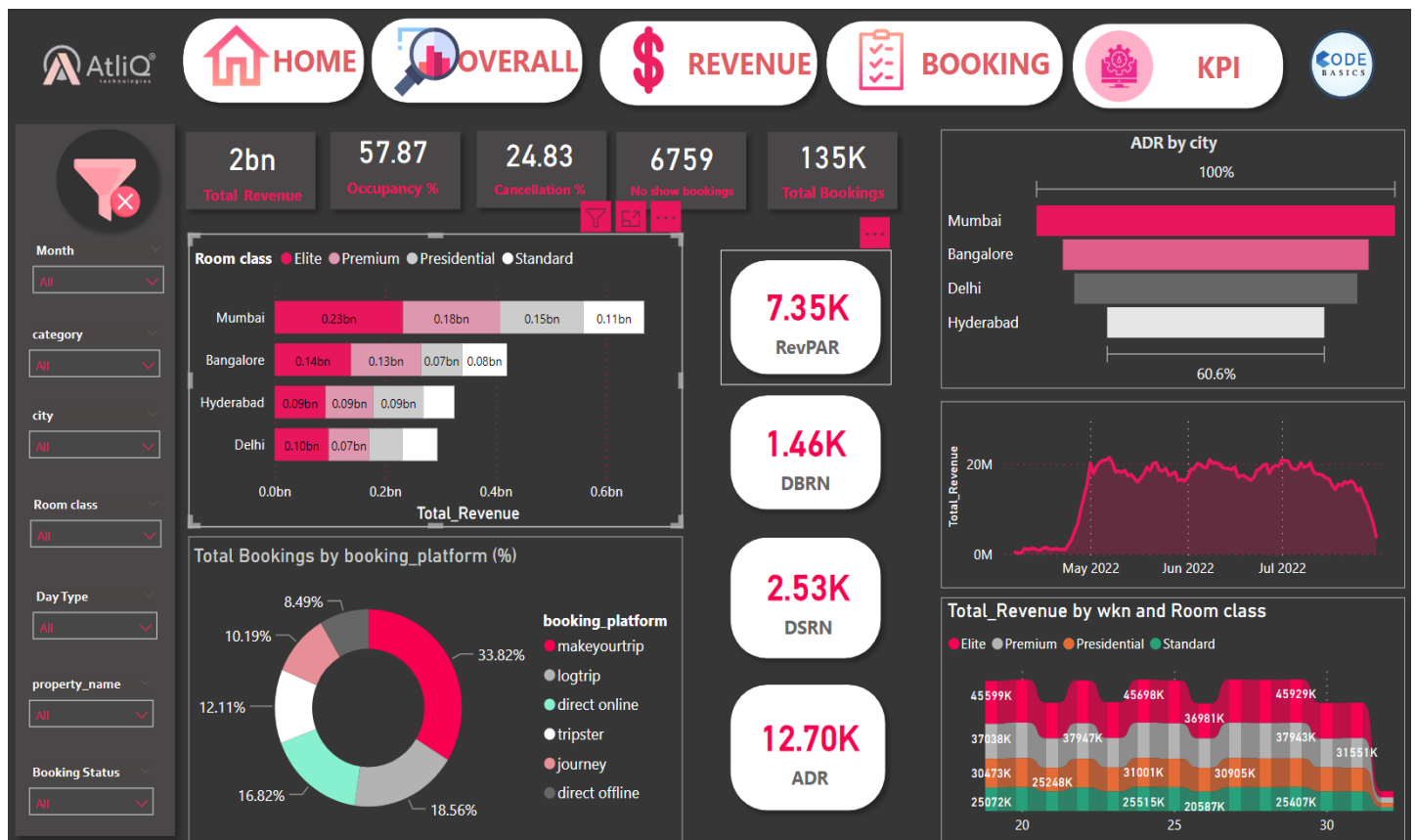
## HOSPITALITY ANALYSIS

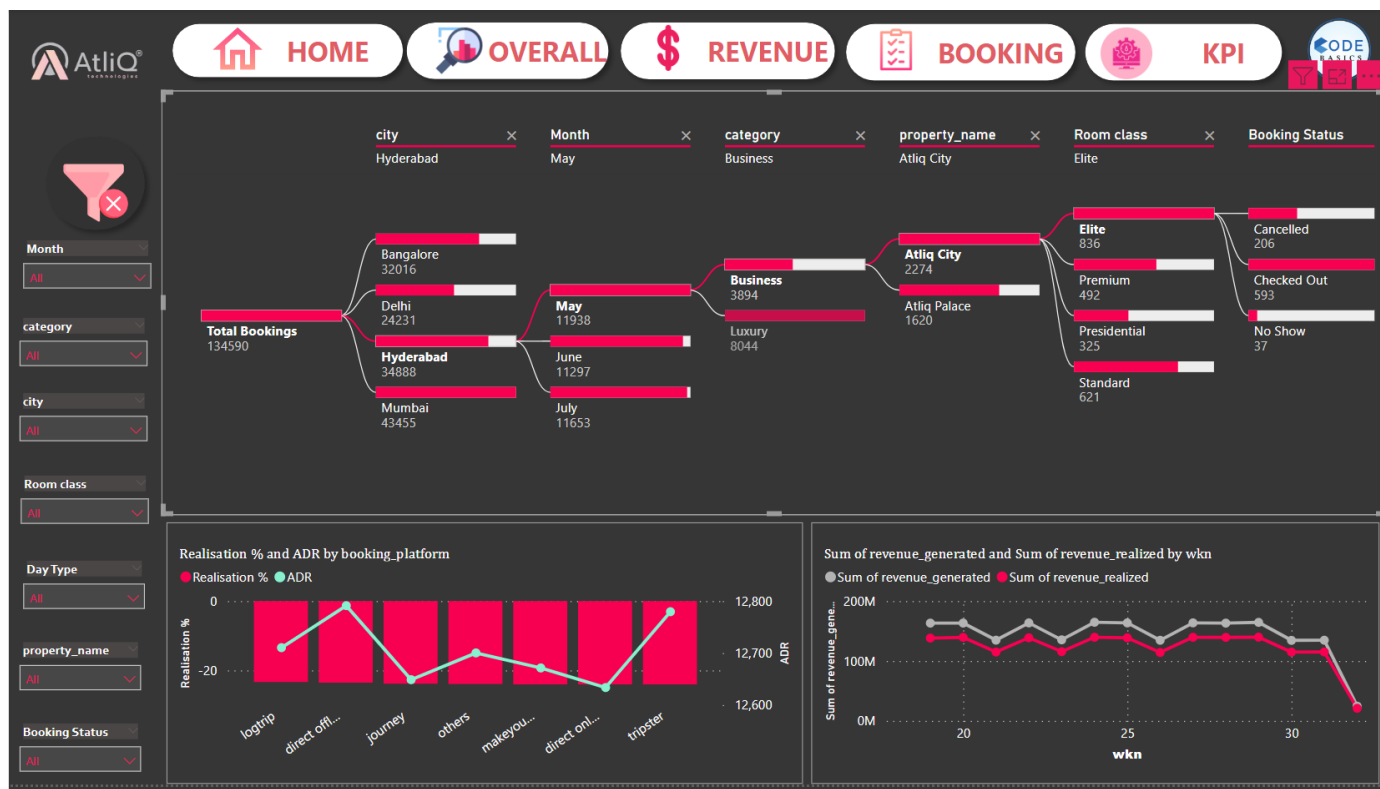
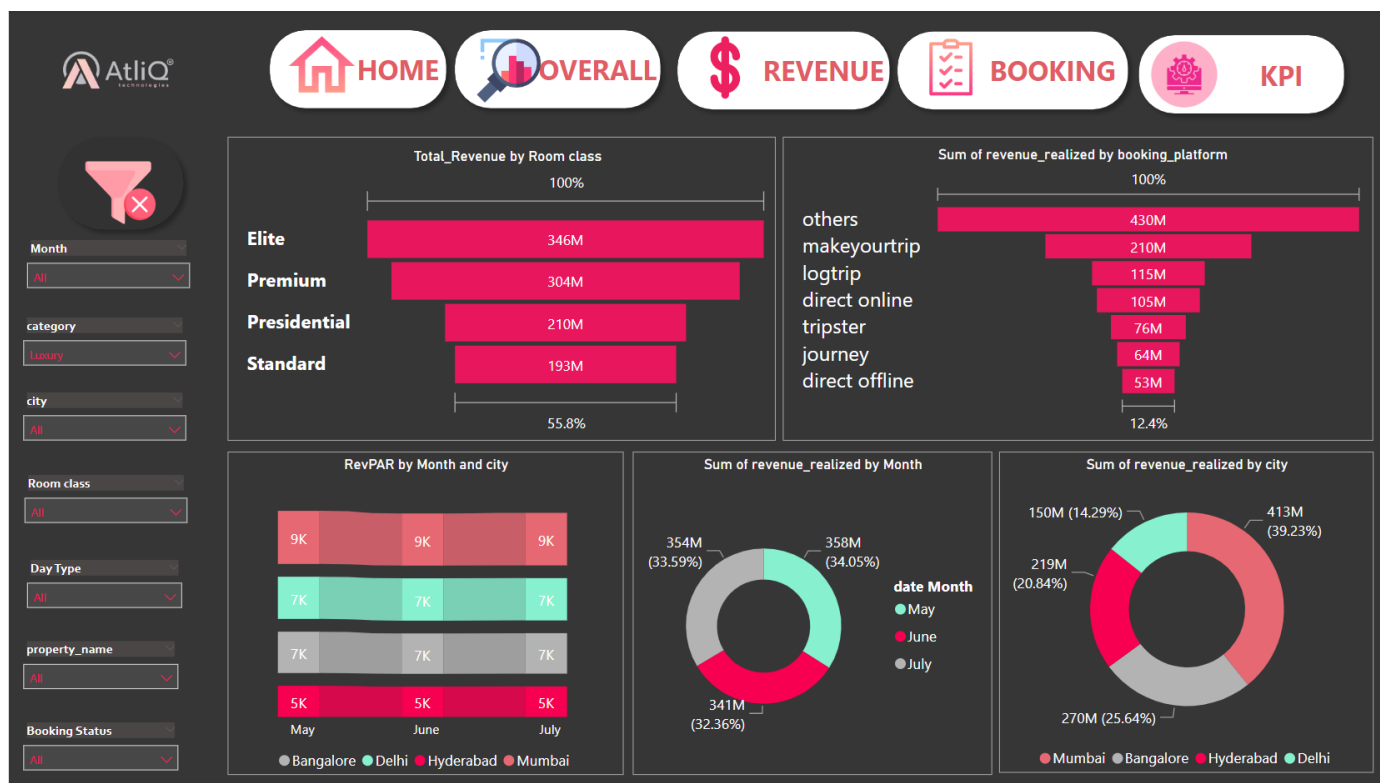


monikachoudhary5767@gmail.com



Monika Dhankhar | LinkedIn







Month

All

category

Luxury

city

All

Room class

All

Day Type

All

property\_name

All

Booking Status

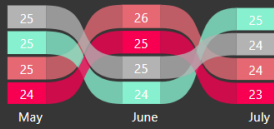
All

Average Rating

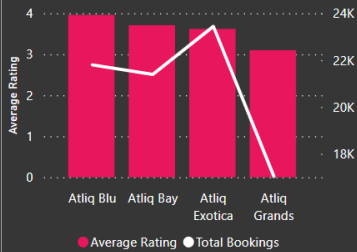


Cancellation % by Month and Room class

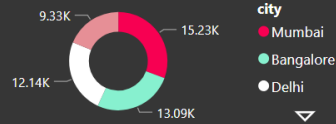
● Elite ● Premium ● Presidential ● Standard



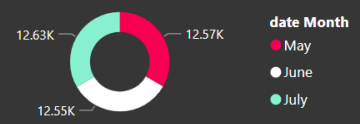
Average Rating and Total Bookings by property\_name



ADR by city



ADR by Month



wkn	RevPAR	Realisation WoW change %	ADR	Cancellation %	DBRN	DSRN	DURN	Occupancy WoW change %	Revenue WoW Change %
19	7,712.09	-25.83	12,457.39	25.78	976.29	1,577.00	675.29	-1.00	-1.00
20	7,805.36	-0.05	12,624.67	24.60	975.00	1,577.00	685.00	0.00	0.01
21	6,368.39	0.00	12,585.15	24.58	798.00	1,577.00	557.57	-0.18	-0.18
22	7,737.09	0.02	12,593.60	24.95	968.86	1,577.00	673.71	0.21	0.21
23	6,467.08	-0.02	12,593.07	24.52	809.86	1,577.00	569.00	-0.16	-0.16
24	7,791.72	0.02	12,518.23	25.08	981.57	1,577.00	682.14	0.21	0.20
25	7,694.32	0.02	12,511.06	25.66	969.86	1,577.00	673.86	-0.01	-0.01
26	6,382.15	-0.03	12,585.30	24.96	799.71	1,577.00	563.29	-0.18	-0.17
27	7,772.55	-0.02	12,571.59	24.41	975.00	1,577.00	690.86	0.22	0.22
28	7,811.37	-0.02	12,651.07	24.02	973.71	1,577.00	690.00	0.00	0.00
29	7,845.35	0.03	12,619.10	24.65	980.43	1,577.00	695.00	0.01	0.00
30	6,430.04	-0.04	12,679.75	23.63	799.71	1,577.00	568.29	-0.18	-0.18
31	6,396.38	0.02	12,635.94	24.16	798.29	1,577.00	560.14	0.00	-0.01
32	8,068.96	0.01	12,524.36	24.31	1,016.00	1,577.00	714.00	0.27	-0.82