

Credit Card Transection Report

Revenue

111M

Total Interstet

16M

Amount

89M

Count

1M

Q4

Q3

Q2

Q1

week_start_date

All

F

M

Silver

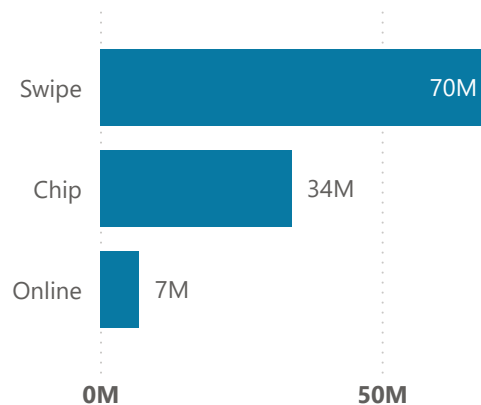
Blue

Gold

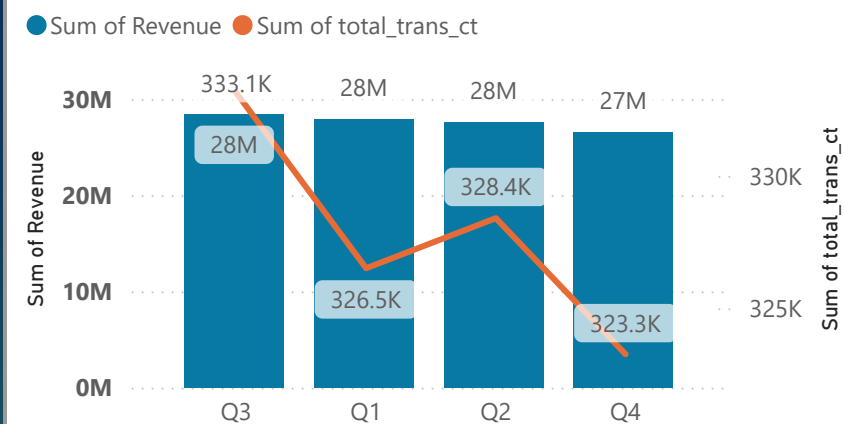
Platin...

card_category	Sum of Revenue	Sum of total_trans_amt	Sum of interest_earned
Blue	92278795	73915750	12991775
Silver	11172665	9173492	1624163
Gold	4908144	4048156	747568
Platinum	2271216	1906628	323258
Total	110630820	89044026	15686764

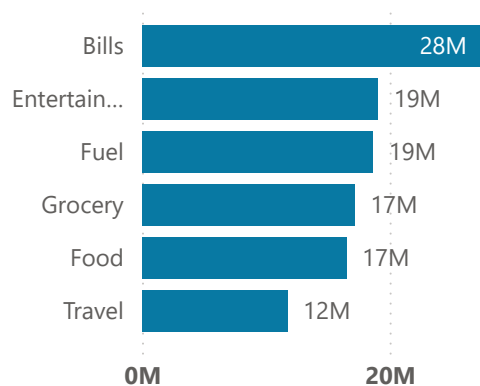
Revenue by exp_type



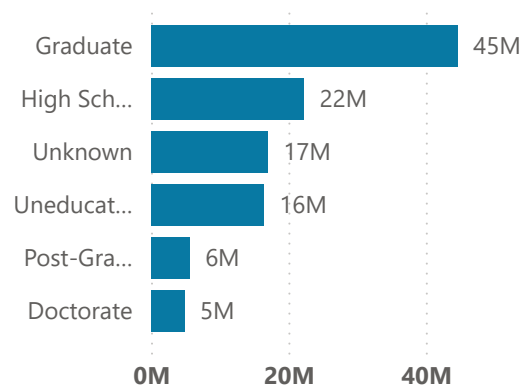
Revenue and Total_trans_count



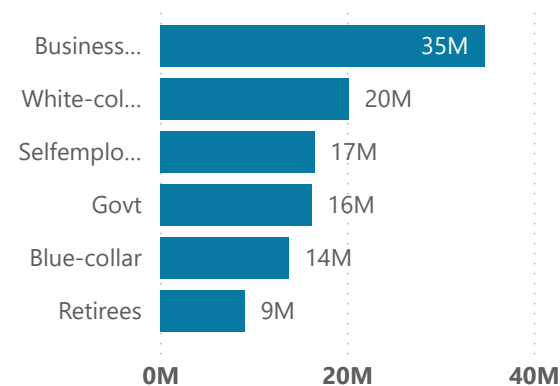
Revenue by exp_type



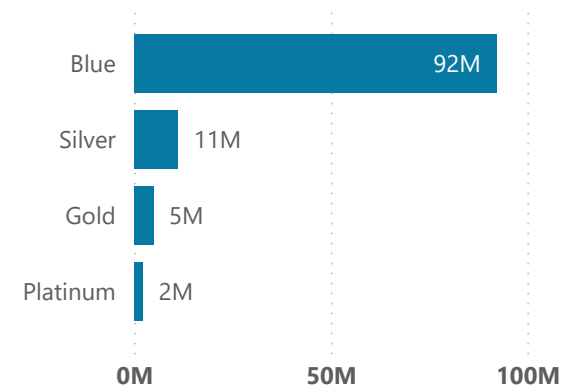
Revenue by exp_type



Revenue by exp_type



Revenue by Card Category





Credit Card Customer Report

Q4

Q3

Q2

Q1

week_start_date

All

Revenue

111M

Total Interstet

16M

Income

576M

CSS

3.19

M

60M

F

50M

Silver

Blue

Gold

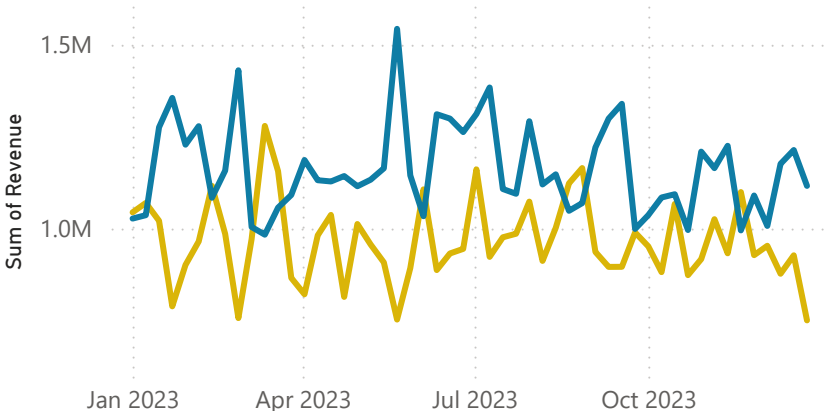
Platinum

Swipe

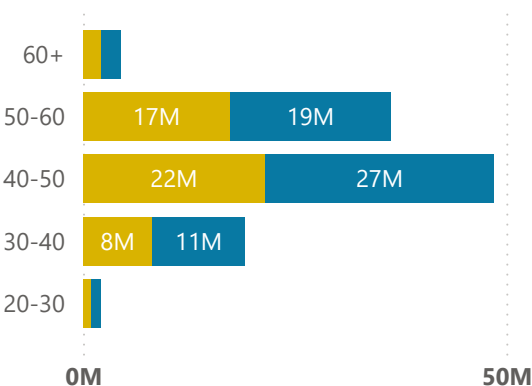
Online

Chip

Revenue by Week

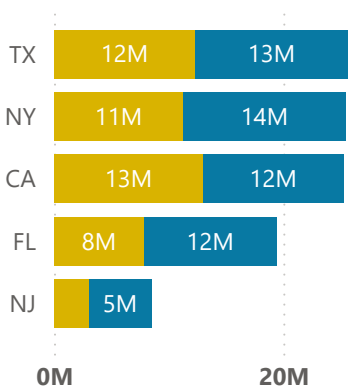


Revenue by Age Group

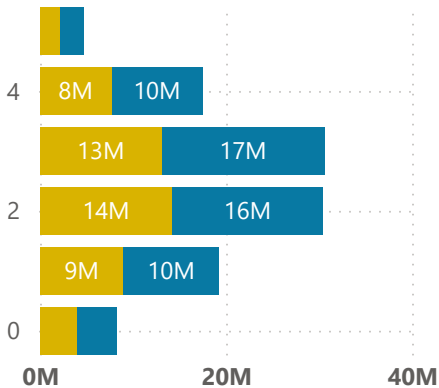


customer_job	Sum of Revenue	Sum of interest_earned	Sum of income
Blue-collar	13808557	1905601	72262158
Businessman	34775665	5078781	186959919
Govt	16223403	2320033	88773989
Retirees	9070368	1260718	48675030
Selfemployeed	16523516	2239484	75313288
White-collar	20229312	2882148	103930055
Total	110630820	15686764	575914439

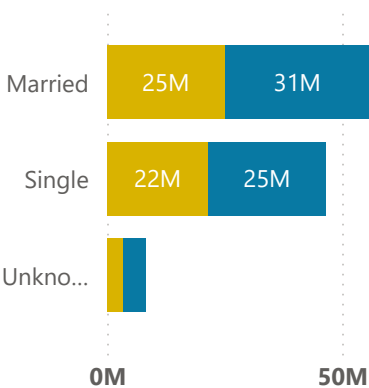
Top 5 State



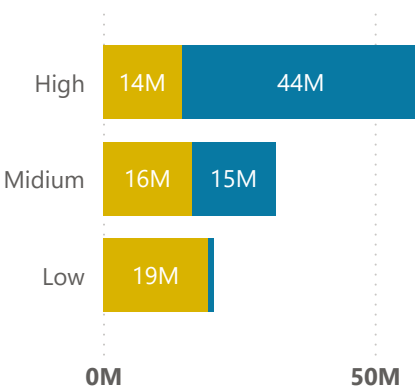
Revenue by dependent Count



Revenue by marital Status



Revenue by Income Group



Revenue by education

