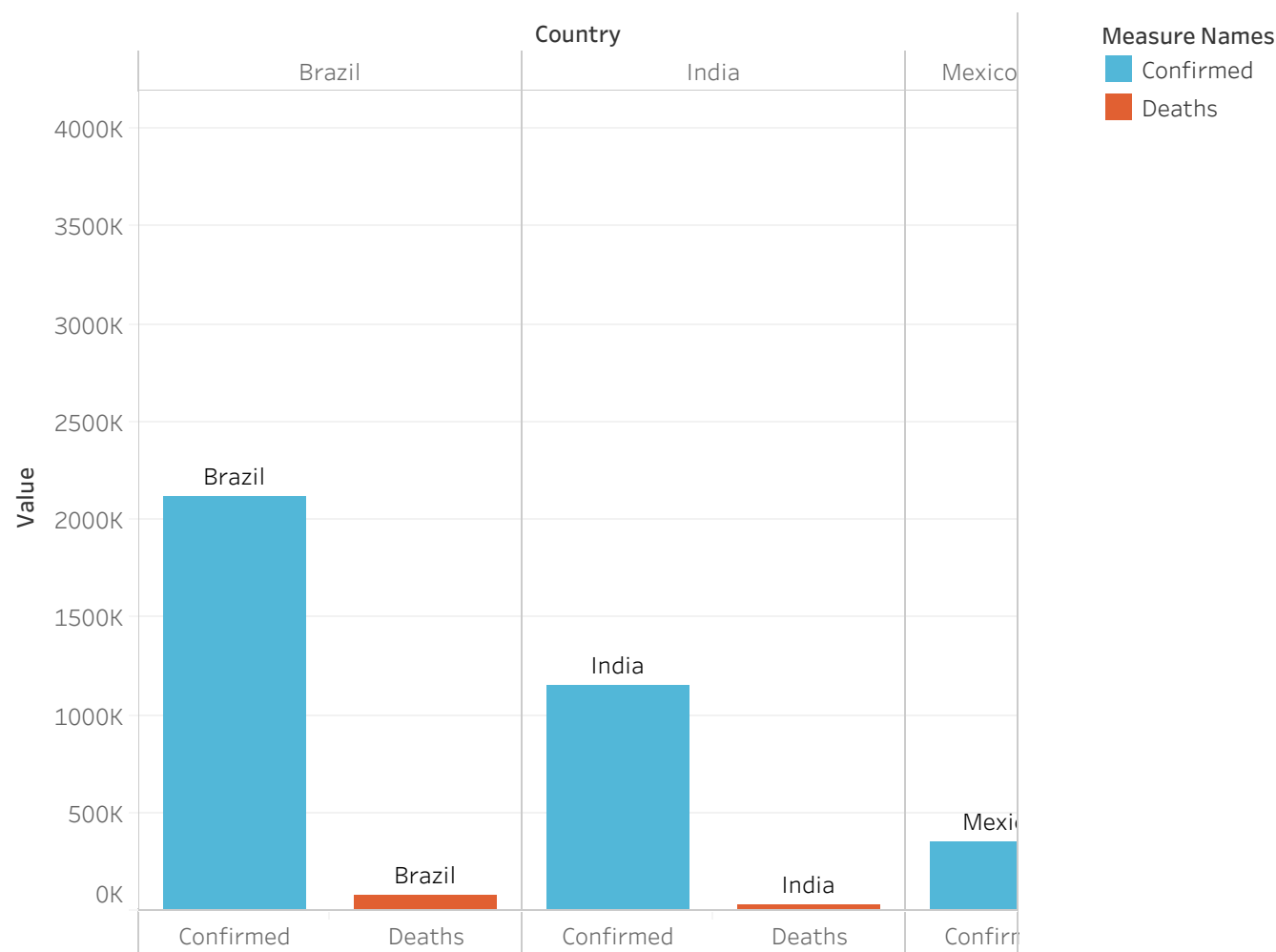


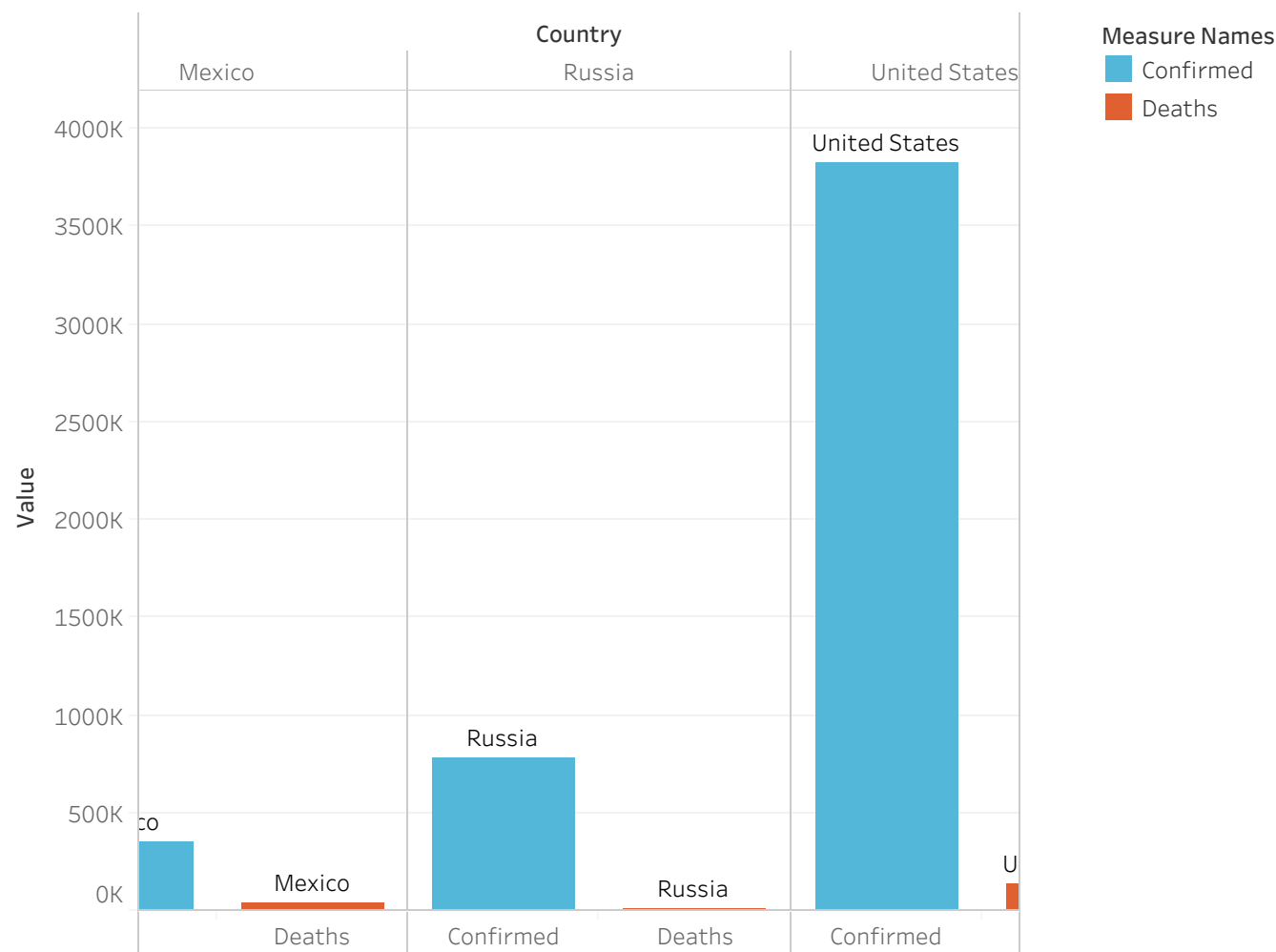
World Map Comparing



Top 5 Countries



Top 5 Countries



Top 5 Countries



Percentile Comparison

Country	No Mea..	Percentile comparison Calculation
Afghanistan	73.1%	high
Albania	47.4%	low
Algeria	68.0%	
Andorra	22.9%	
Angola	21.1%	
Antigua and Barbuda	6.9%	
Argentina	89.7%	
Armenia	72.6%	
Australia	61.1%	
Austria	66.3%	
Azerbaijan	70.3%	
Bahamas	12.6%	
Bahrain	73.7%	
Bangladesh	91.4%	
Barbados	8.6%	
Belarus	82.9%	
Belgium	82.3%	
Belize	5.1%	
Benin	32.0%	
Bhutan	8.0%	
Bolivia	81.7%	
Bosnia and Herzegovina	55.4%	
Botswana	19.4%	
Brazil	99.4%	
Brunei	11.4%	
Bulgaria	56.6%	
Burkina Faso	25.7%	
Burundi	14.3%	
Cambodia	12.0%	
Cameroon	64.0%	
Canada	89.1%	
Central African Republic	49.1%	
Chad	23.4%	
Chile	96.0%	
China	86.3%	
Colombia	90.9%	
Comoros	14.9%	
Costa Rica	59.4%	
Croatia	48.6%	
Cuba	40.0%	
Cyprus	24.0%	
Czech Republic	63.4%	
Denmark	61.7%	
Djibouti	49.7%	

Percentile Comparison

Country	No Mea..	Percentile comparison Calculation
Dominica	1.1%	high
Dominican Republic	78.9%	low
Ecuador	85.1%	
Egypt	87.4%	
El Salvador	60.0%	
Equatorial Guinea	43.4%	
Eritrea	13.1%	
Estonia	38.9%	
Ethiopia	58.3%	
Fiji	4.6%	
Finland	54.9%	
France	92.0%	
Gabon	52.0%	
Gambia	10.3%	
Georgia	24.6%	
Germany	90.3%	
Ghana	70.9%	
Greece	46.9%	
Grenada	3.4%	
Guatemala	75.4%	
Guinea	52.6%	
Guinea-Bissau	36.6%	
Guyana	15.4%	
Haiti	53.7%	
Honduras	72.0%	
Hong Kong	33.7%	
Hungary	48.0%	
Iceland	35.4%	
India	98.9%	
Indonesia	86.9%	
Iran	95.4%	
Iraq	88.0%	
Ireland	69.1%	
Israel	77.7%	
Italy	93.1%	
Jamaica	22.3%	
Japan	68.6%	
Jordan	29.1%	
Kazakhstan	84.6%	
Kenya	62.3%	
Kosovo	50.9%	
Kuwait	80.6%	
Kyrgyzstan	69.7%	
Laos	2.3%	

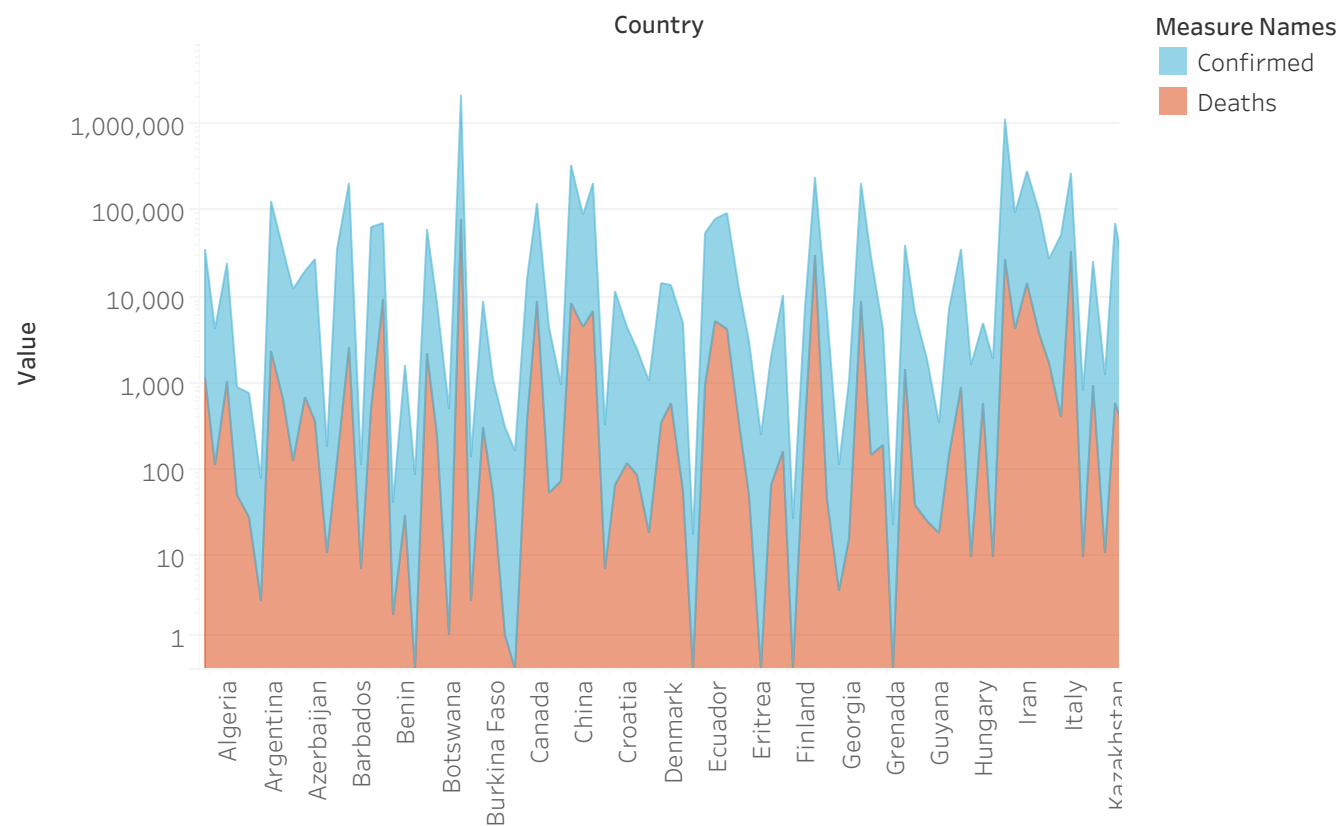
Percentile Comparison

Country	No Mea..	Percentile comparison Calculation
Latvia	28.6%	high
Lebanon	41.7%	low
Lesotho	16.6%	
Liberia	28.0%	
Libya	38.3%	
Liechtenstein	7.4%	
Lithuania	36.0%	
Luxembourg	50.3%	
Macau	5.7%	
Madagascar	54.3%	
Malawi	42.3%	
Malaysia	56.0%	
Maldives	42.9%	
Mali	40.6%	
Malta	20.0%	
Mauritania	51.4%	
Mauritius	16.0%	
Mexico	96.6%	
Moldova	66.9%	
Monaco	9.7%	
Mongolia	13.7%	
Montenegro	39.4%	
Morocco	65.1%	
Mozambique	30.9%	
Namibia	29.7%	
Nepal	65.7%	
Netherlands	78.3%	
New Zealand	31.4%	
Nicaragua	44.6%	
Niger	27.4%	
Nigeria	74.3%	
Norway	57.7%	
Oman	83.4%	
Pakistan	94.9%	
Panama	79.4%	
Papua New Guinea	2.3%	
Paraguay	46.3%	
Peru	97.1%	
Philippines	84.0%	
Poland	76.0%	
Portugal	77.1%	
Qatar	88.6%	
Romania	74.9%	
Russia	98.3%	

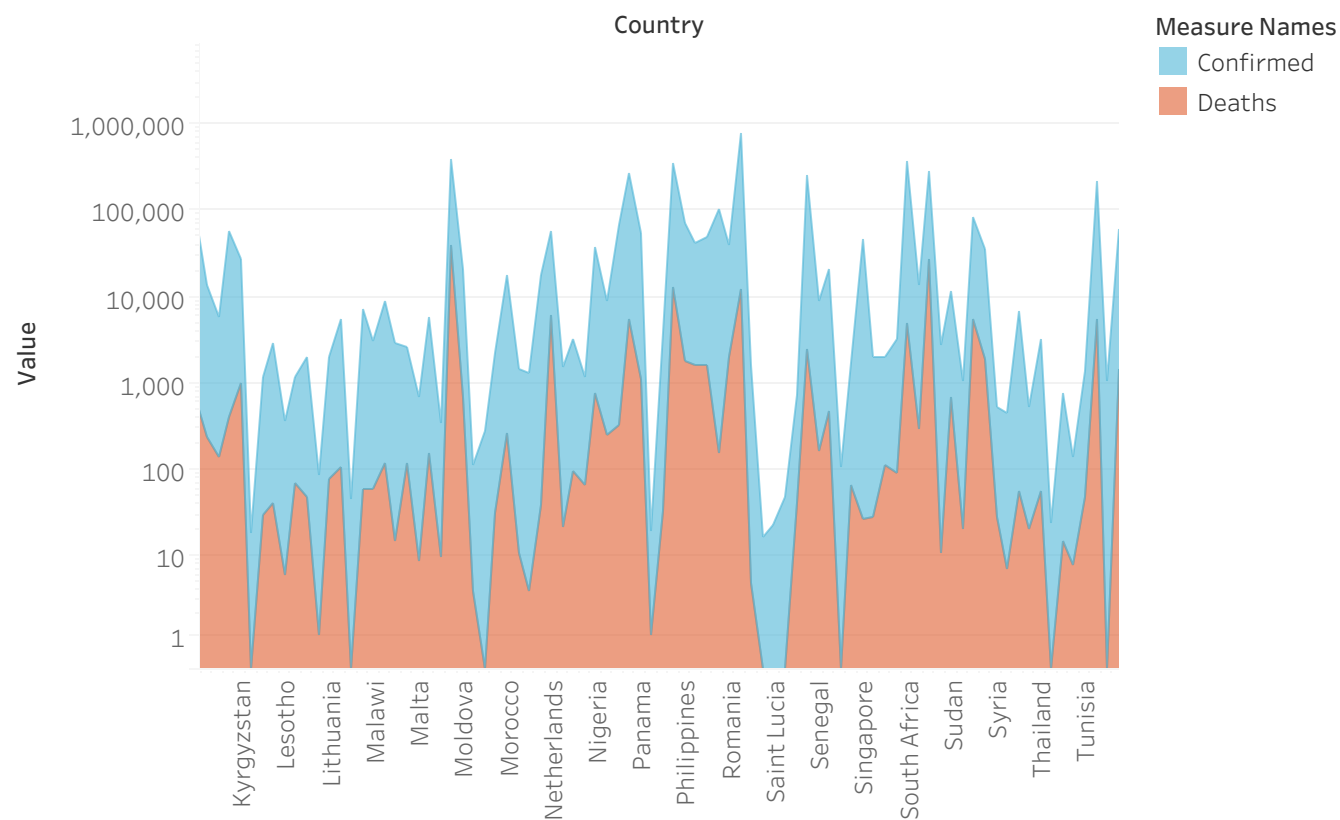
Percentile Comparison

Country	No Mea..	Percentile comparison Calculation
Rwanda	33.1%	high
Saint Kitts and Nevis	0.6%	low
Saint Lucia	3.4%	
Saint Vincent and the Gre..	6.3%	
San Marino	20.6%	
Saudi Arabia	93.7%	
Senegal	57.1%	
Serbia	67.4%	
Seychelles	9.1%	
Sierra Leone	34.3%	
Singapore	76.6%	
Slovakia	38.3%	
Slovenia	37.1%	
Somalia	44.0%	
South Africa	97.7%	
South Korea	62.9%	
Spain	94.3%	
Sri Lanka	41.1%	
Sudan	58.9%	
Suriname	26.9%	
Sweden	85.7%	
Switzerland	71.4%	
Syria	19.4%	
Taiwan	17.7%	
Tajikistan	53.1%	
Tanzania	18.3%	
Thailand	45.1%	
Timor-Leste	4.0%	
Togo	21.7%	
Trinidad and Tobago	10.9%	
Tunisia	30.3%	
Turkey	92.6%	
Uganda	26.3%	
Ukraine	81.1%	
United Arab Emirates	80.0%	
United States	100.0%	
Uruguay	25.1%	
Uzbekistan	64.6%	
Venezuela	60.6%	
Vietnam	17.1%	
Western Sahara	0.0%	
Yemen	32.6%	
Zambia	45.7%	
Zimbabwe	34.9%	

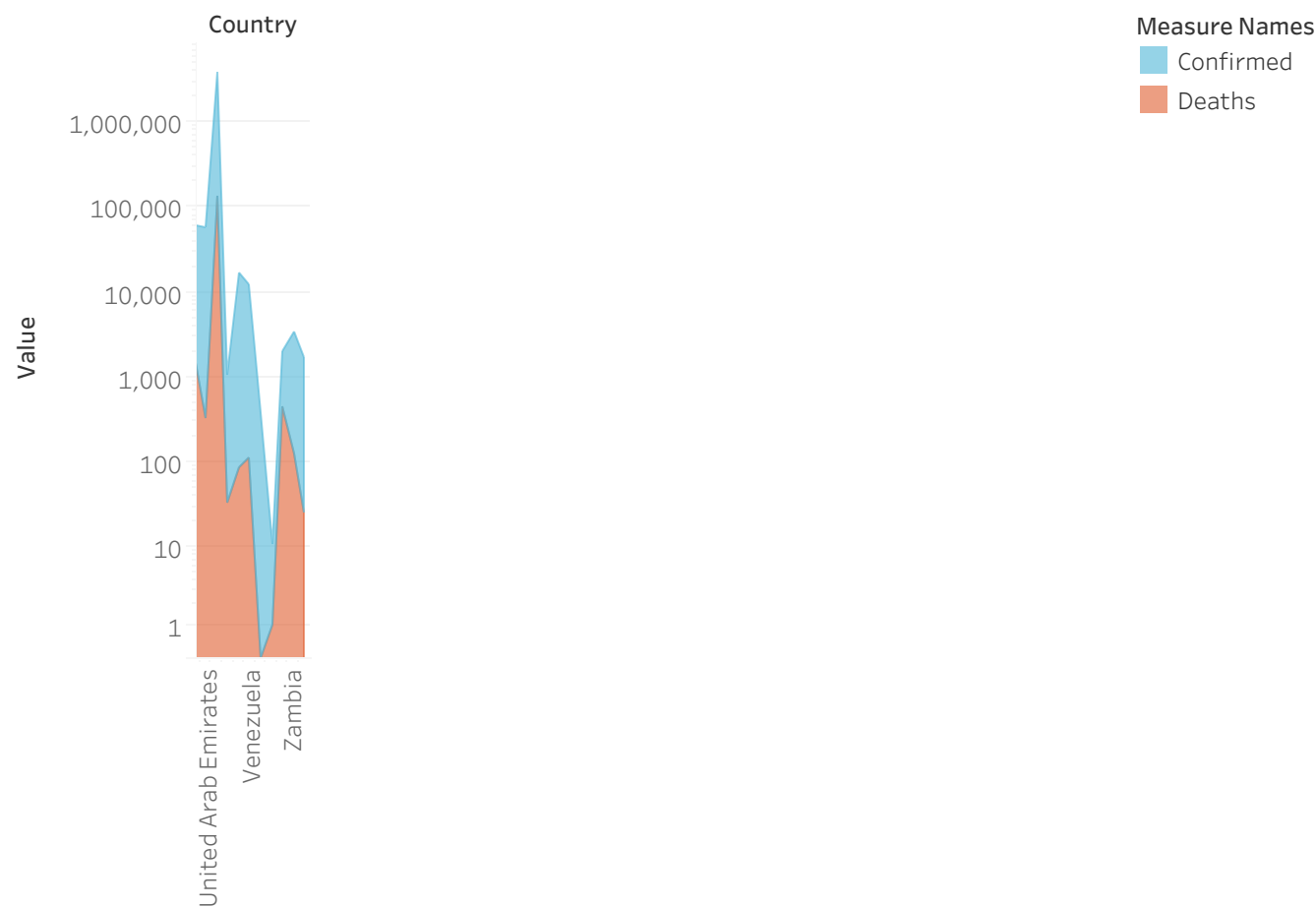
Log axis



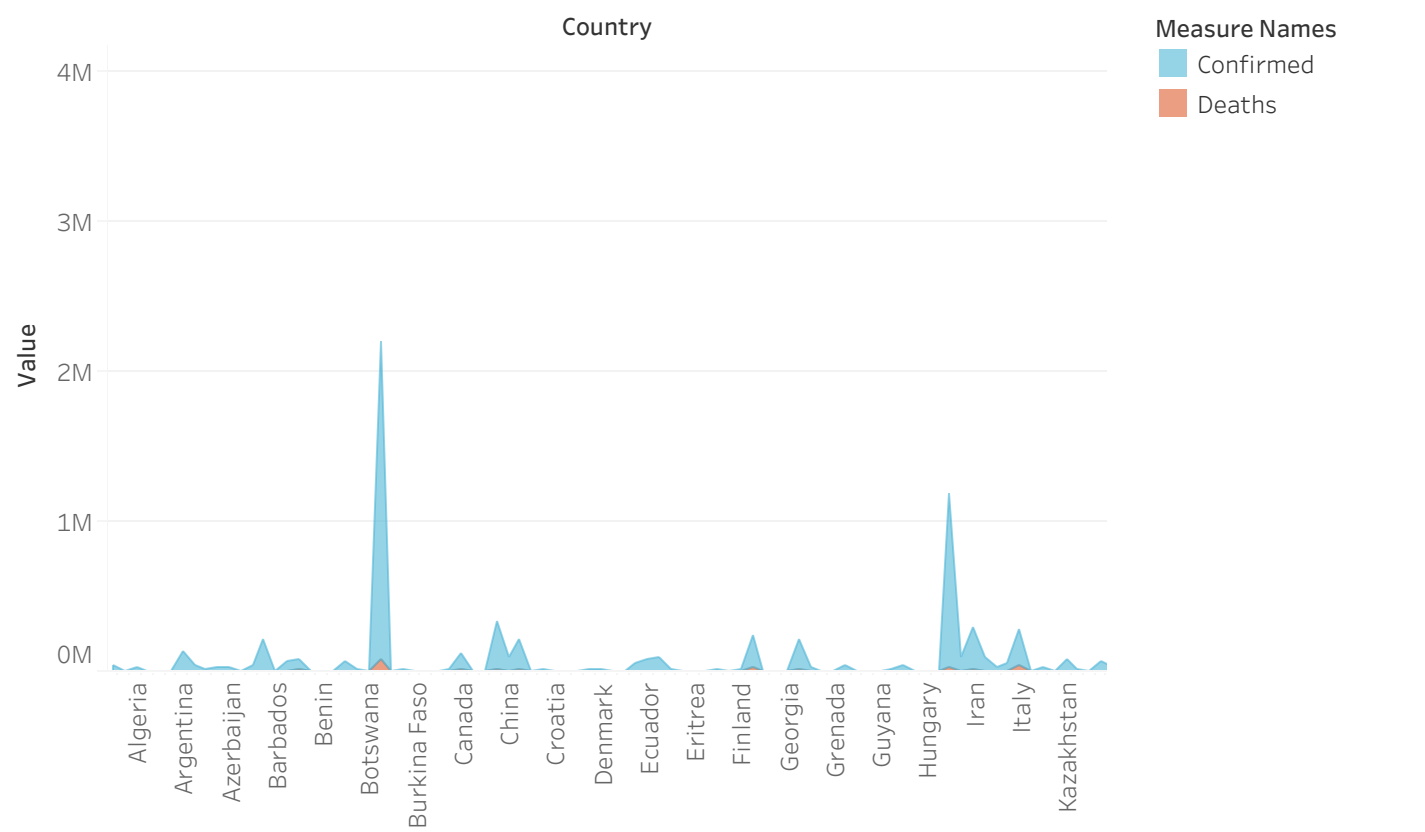
Log axis



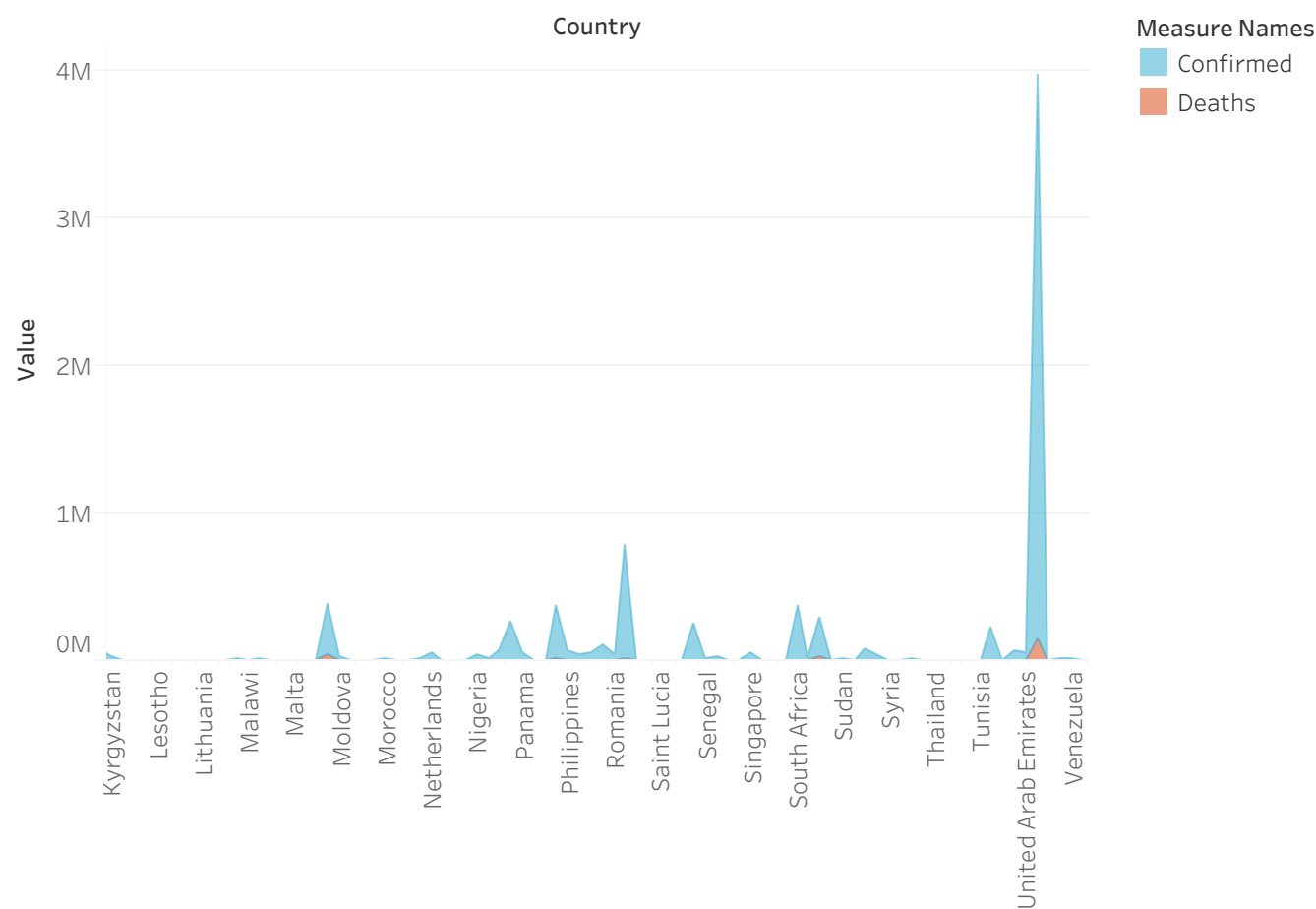
Log axis



Default axis



Default axis



Default axis



Log Axis
Button




Default Axis
Button



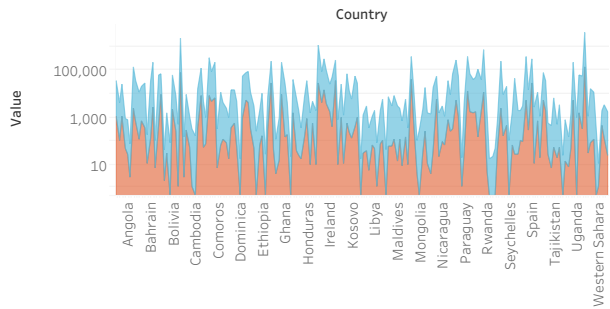
Measure Names

Confirmed

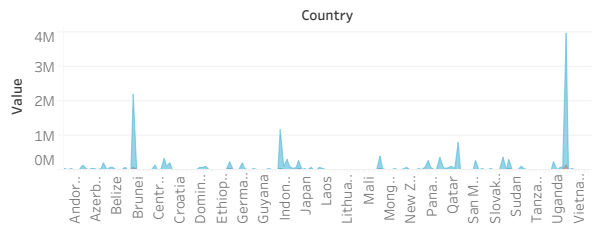
Deaths



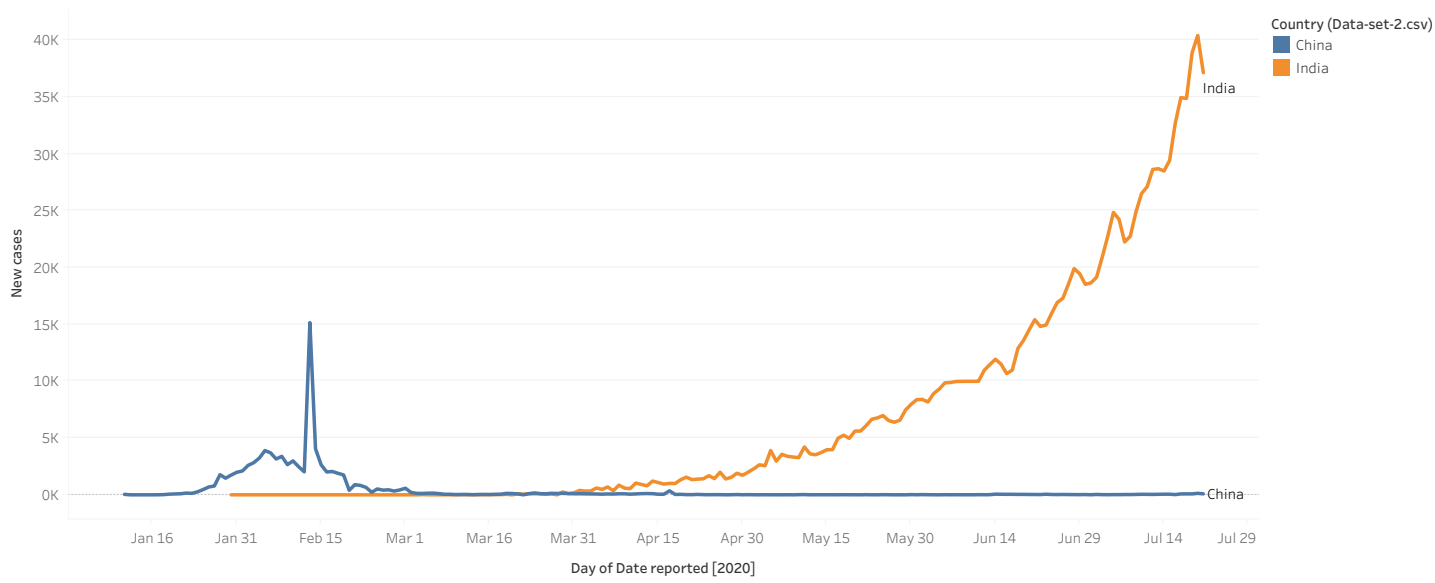
Log axis



Default axis



Cases Per day



Highest new death

Year of Dat..	Month of D..	Day of Date..	
2020	January	31	43
		30	38
		29	26
		28	26
		27	24
		25	16
		26	15
		24	8
		23	8
		22	3
		21	2
		20	1
		19	1
		17	1
		11	1
		18	0
		16	0
		15	0
		14	0
		13	0
		12	0
	February	13	256
		24	164
		15	144
		16	142
		19	138
		21	120
		20	118
		22	113
		11	108
		17	106
		23	101
		18	98
		12	97
		10	97
		9	89
		8	86
		25	83
		7	73
		6	73
		29	68
		5	66
		4	64
		26	61

Highest new death

Year of Dat..	Month of D..	Day of Date..	
2020	February	28	59
		3	57
		2	46
		1	46
		27	43
		14	13
	March	31	3,670
		29	3,441
		30	3,401
		28	3,385
		26	2,867
		27	2,698
		25	2,391
		24	2,280
		23	2,049
		21	1,763
		20	1,558
		19	1,221
		18	1,074
		17	834
		22	811
		16	740
		15	733
		13	487
		14	434
		11	359
		12	358
		10	283
		8	246
		9	205
		6	113
		5	101
		7	95
		4	91
		2	87
		3	80
		1	45
	April	17	12,404
		16	7,864
		10	7,445
		11	6,893
		8	6,879
		19	6,830
		22	6,724

Highest new death

Year of Dat..	Month of D..	Day of Date..	
2020	April	4	6,646
		23	6,629
		18	6,576
		26	6,372
		9	6,352
		24	6,294
		12	6,208
		15	6,178
		30	5,887
		25	5,847
		5	5,799
		13	5,619
		14	5,456
		21	5,427
		7	5,385
		29	5,250
		20	5,094
		6	5,003
		2	4,931
		3	4,880
		27	4,791
		1	4,246
		28	4,034
	May	3	8,545
		9	6,356
		1	6,303
		7	6,179
		2	5,612
		8	5,329
		16	5,161
		15	5,123
		24	5,062
		29	5,027
		30	4,902
		14	4,899
		21	4,798
		23	4,687
		11	4,649
		17	4,582
		18	4,514
		10	4,504
		22	4,486
		28	4,387
		31	4,315

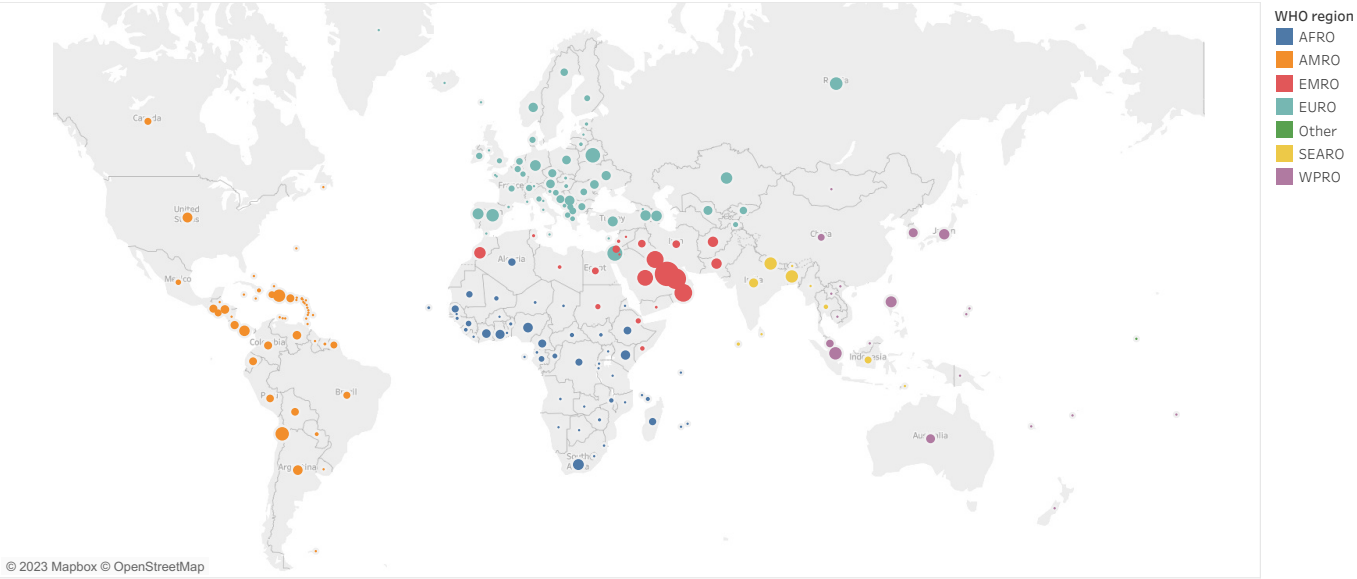
Highest new death

Year of Dat..	Month of D..	Day of Date..	
2020	May	13	4,226
		6	4,068
		20	3,557
		12	3,503
		25	3,493
		27	3,428
		26	3,035
		19	2,892
		4	2,889
		5	2,107
	June	27	6,891
		6	5,661
		17	5,503
		11	5,344
		25	5,335
		18	5,240
		19	5,166
		26	5,117
		5	5,097
		20	5,082
		13	5,060
		12	4,937
		4	4,869
		21	4,749
		28	4,623
		7	4,594
		14	4,289
		24	4,174
		29	4,159
		22	4,036
		15	3,932
		30	3,931
		23	3,877
		1	3,781
		10	3,655
		3	3,646
		9	3,547
		8	3,482
		2	3,466
		16	3,263
	July	18	7,359
		17	5,681
		16	5,580
		9	5,571

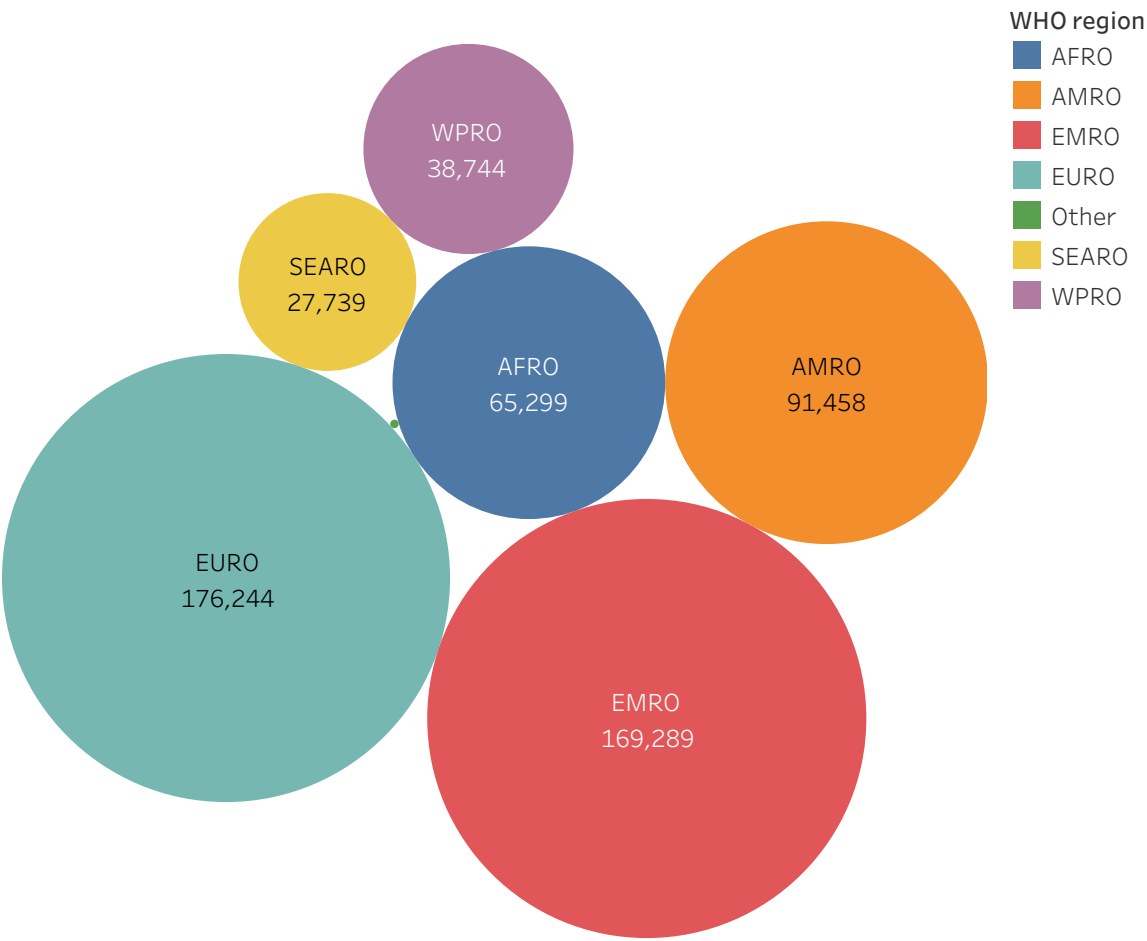
Highest new death

Year of Dat..	Month of D..	Day of Date..	
2020	July	10	5,561
		19	5,493
		12	5,285
		11	5,282
		5	5,187
		20	5,111
		4	5,105
		3	5,043
		13	5,037
		2	4,798
		15	4,183
		1	4,183
		8	4,145
		6	4,136
		21	4,083
		14	3,631
		7	3,418

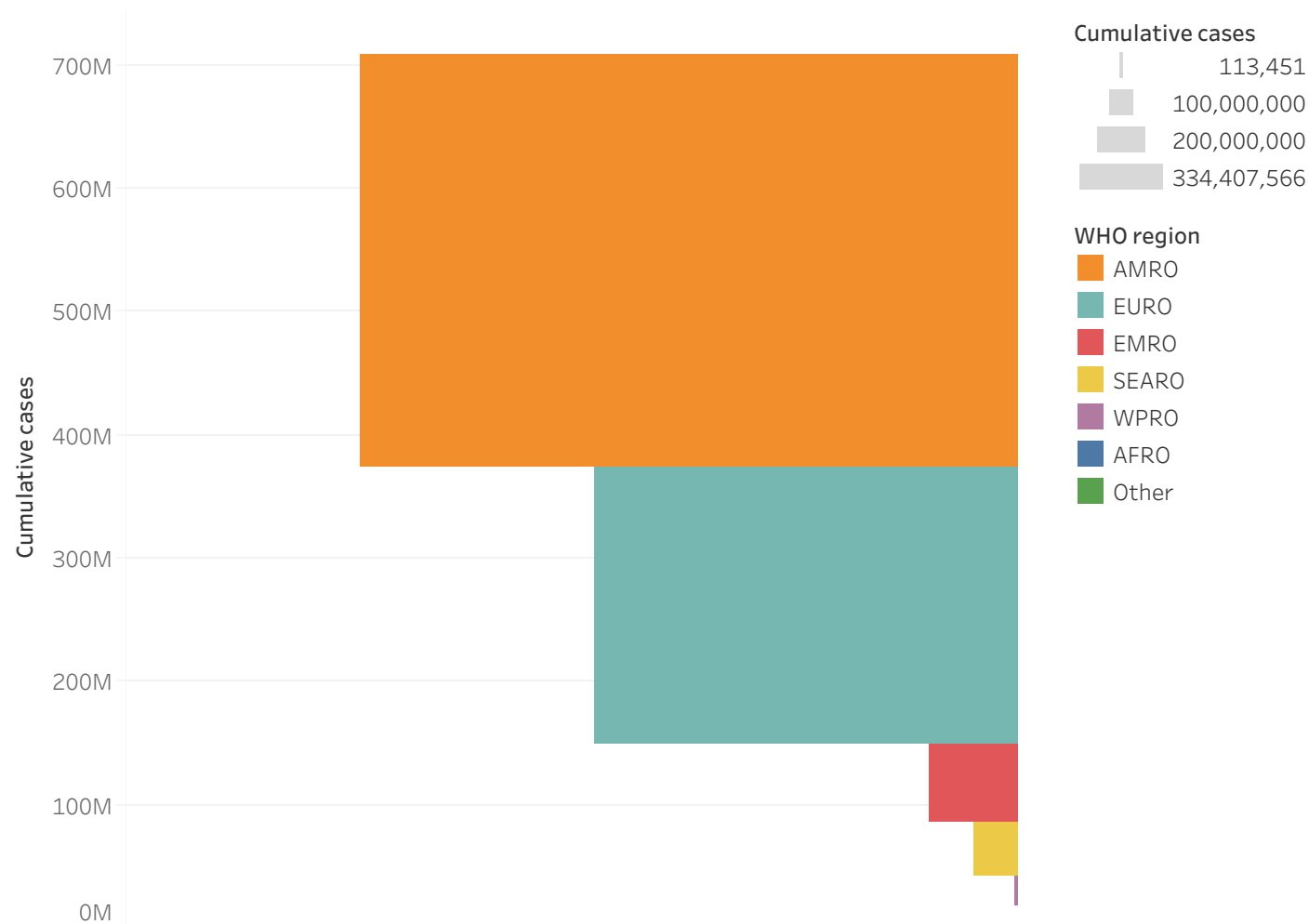
WHO Region



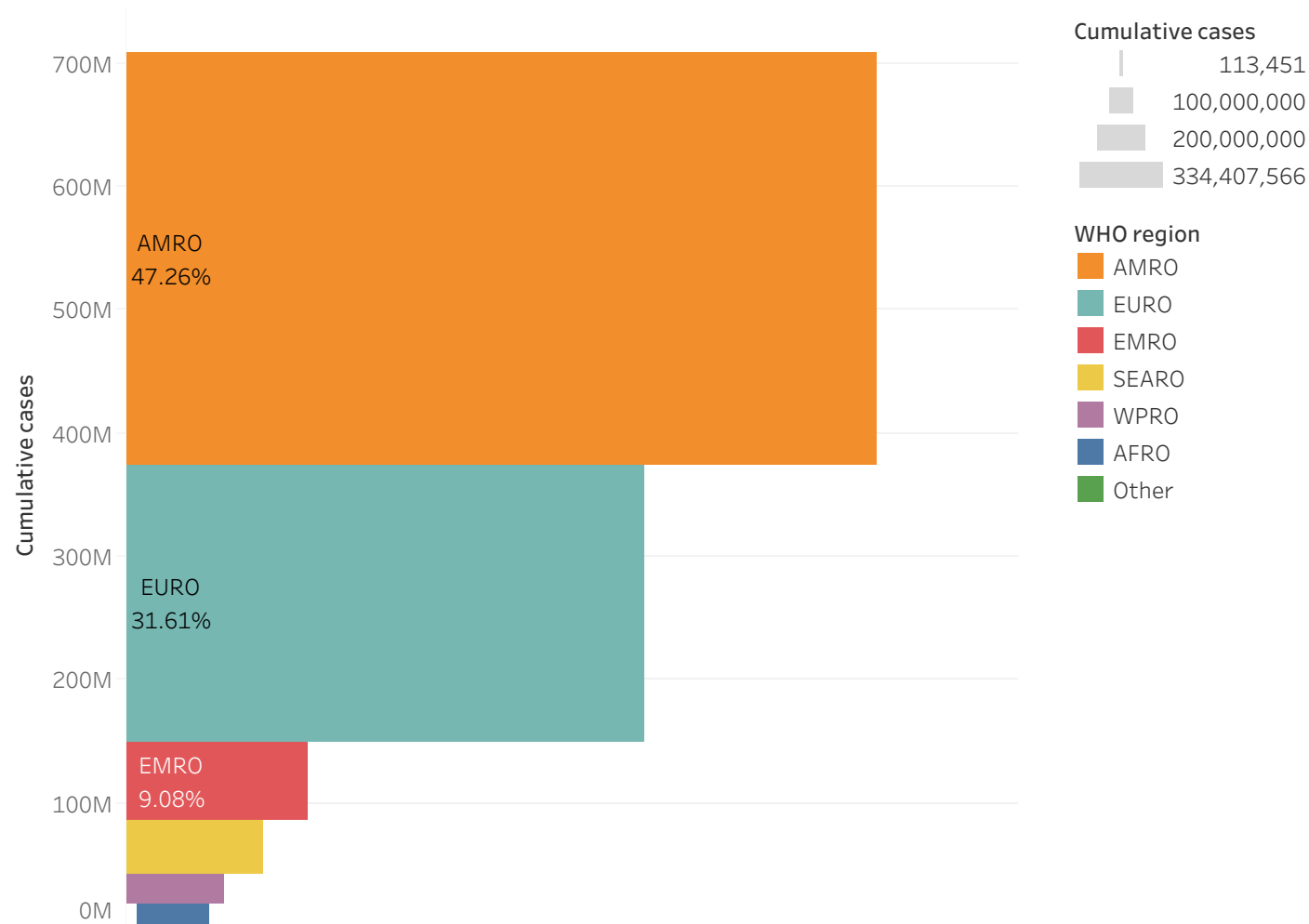
Top WWho region



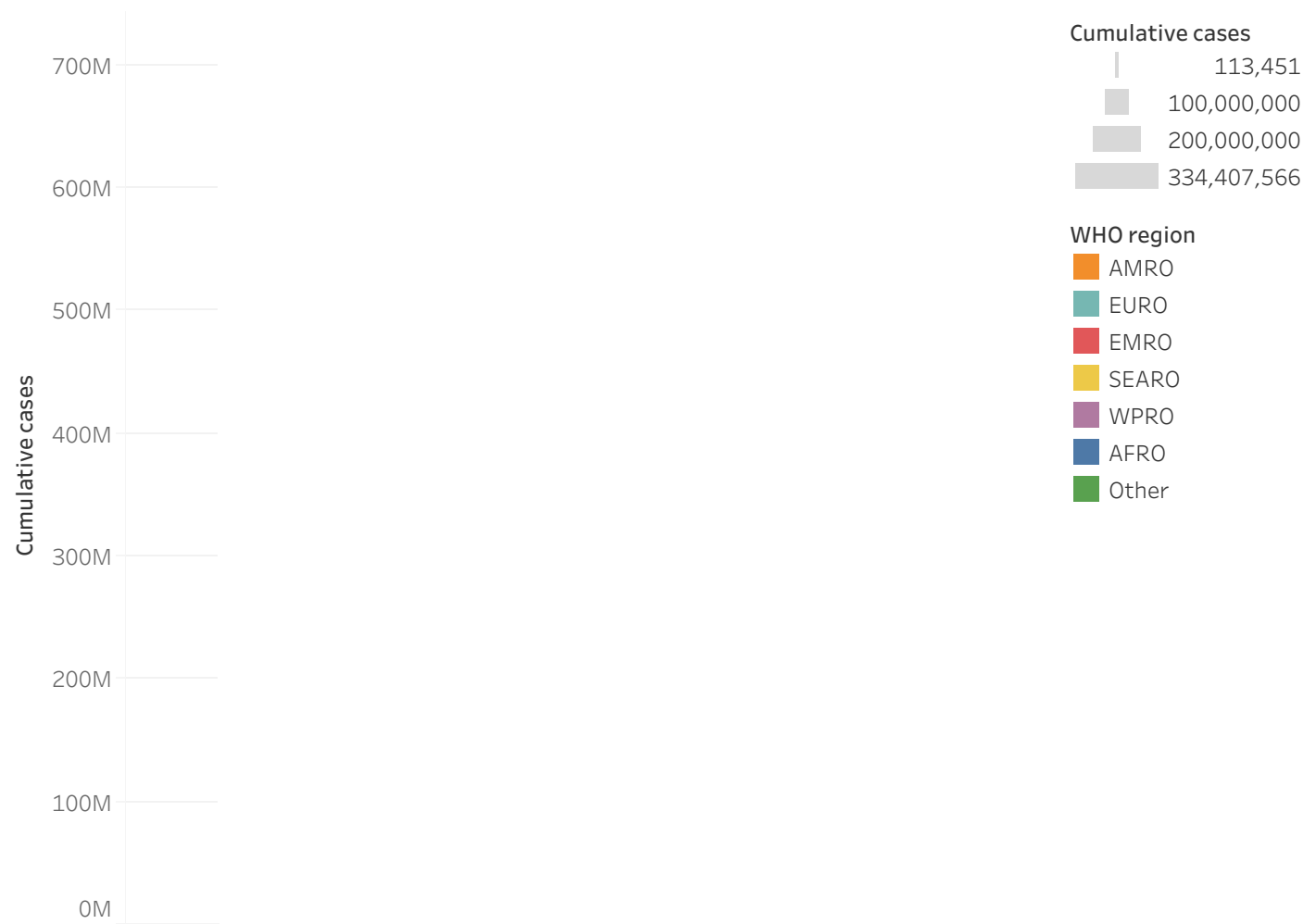
Average WHO Region



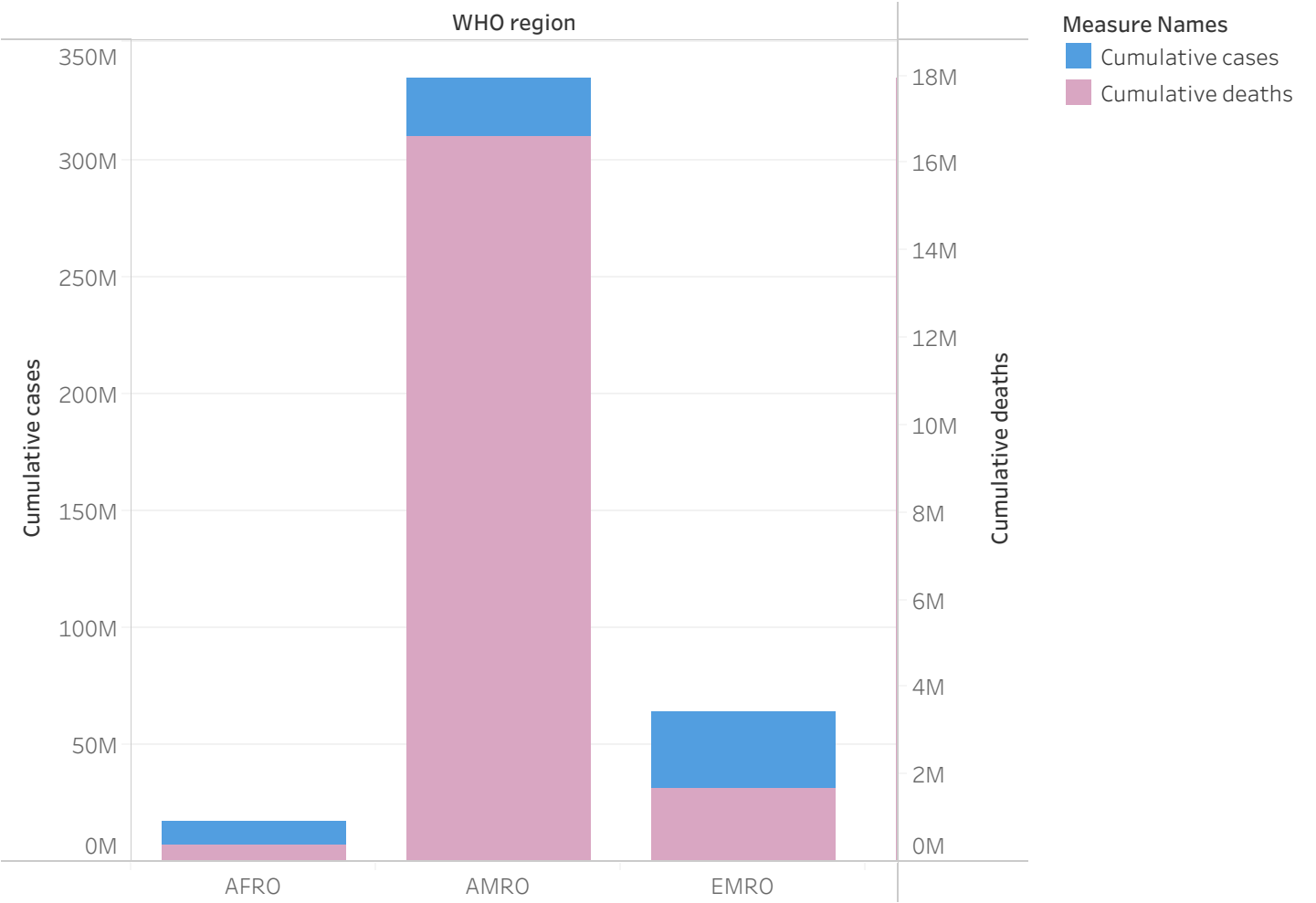
Average WHO Region



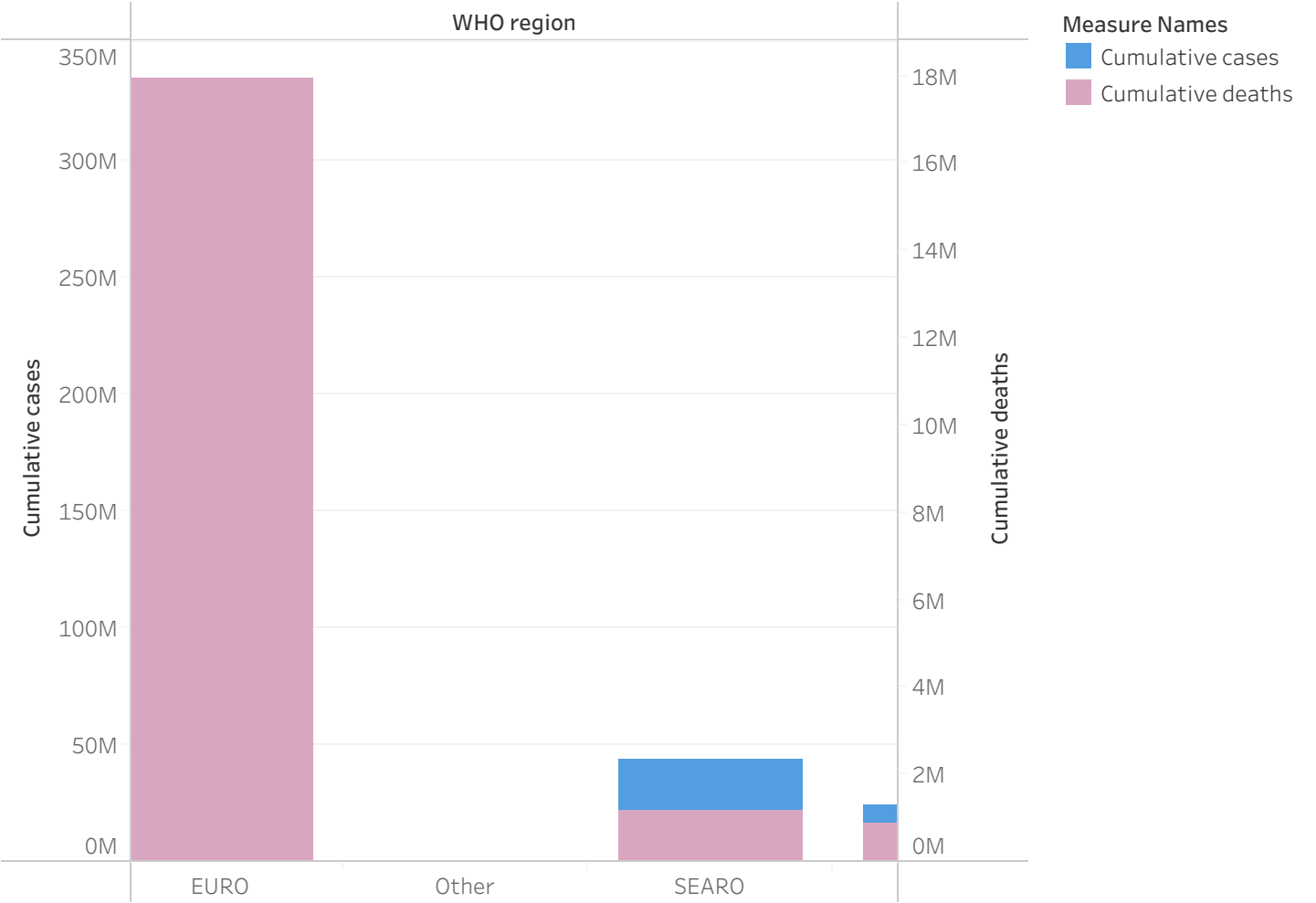
Average WHO Region



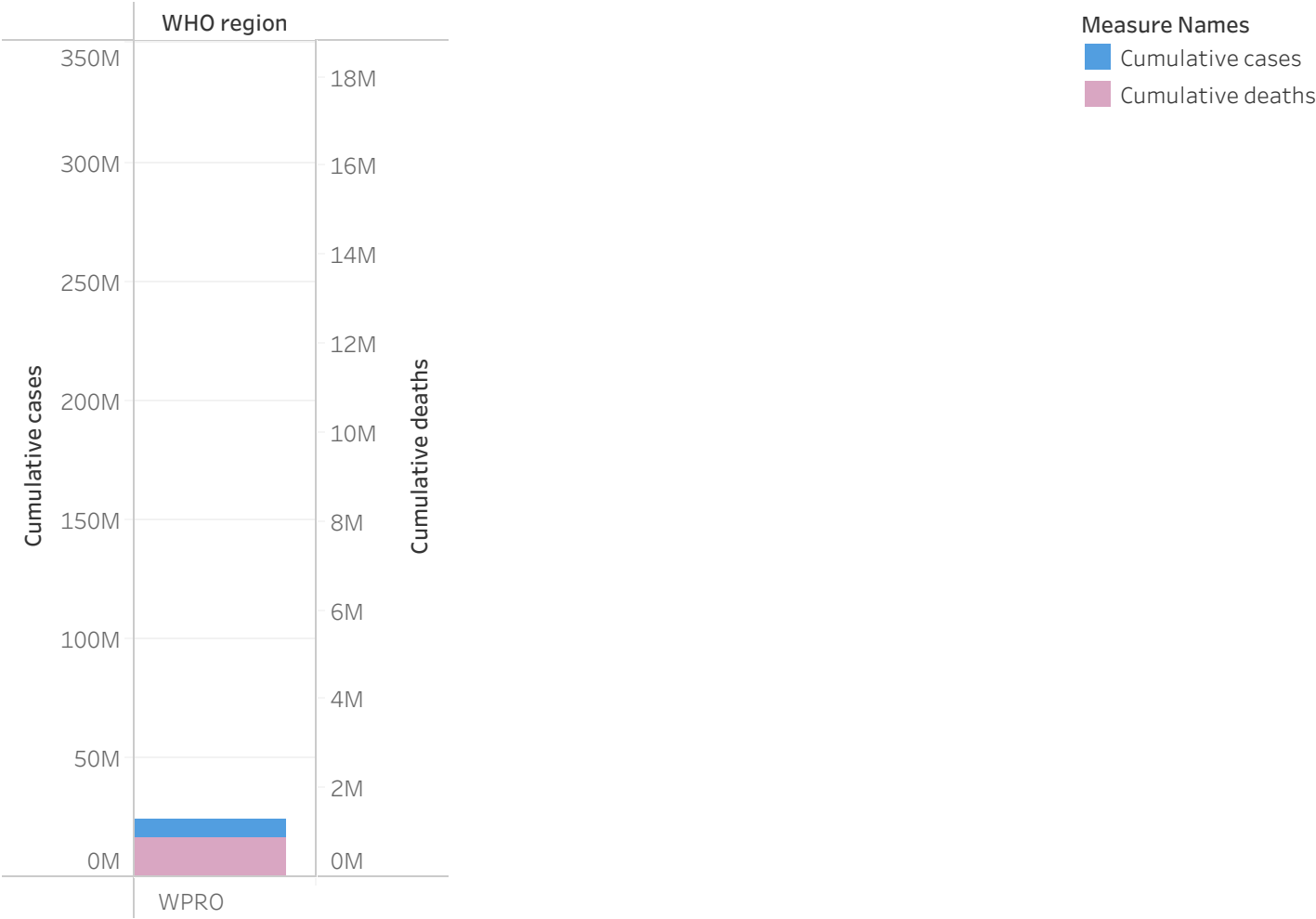
Bar Chart



Bar Chart



Bar Chart



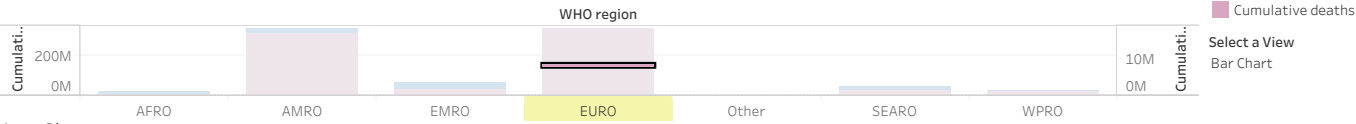
Line Chart

Measure Names

Map

Measure Names

Bar Chart



Line Chart

Map