

HR DASHBOARD

Education

All

TOTAL NUMBER OF
EMPLOYEE

1470

ATTRITION COUNT

237

ATTRITION RATE

16.12%

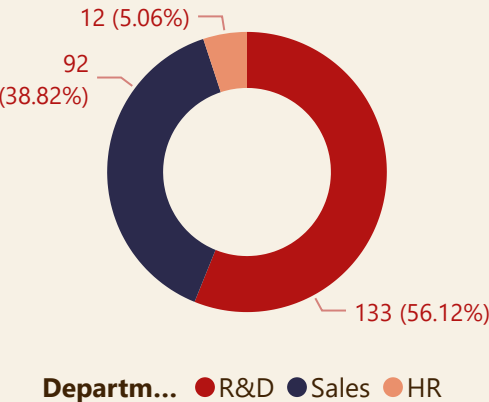
ACTIVE EMPLOYEE

1233

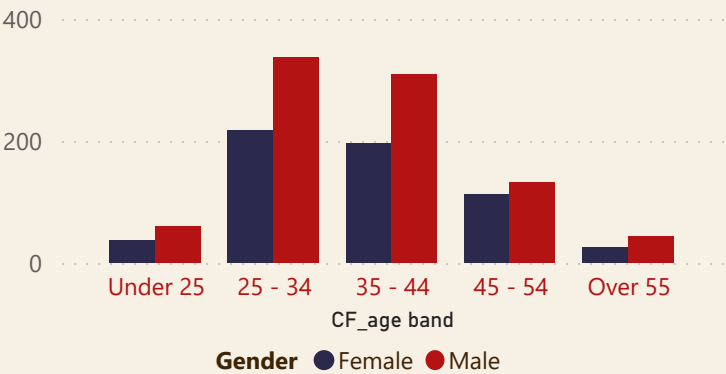
AVERAGE AGE

36.92

Sum of Attrition Count by Department

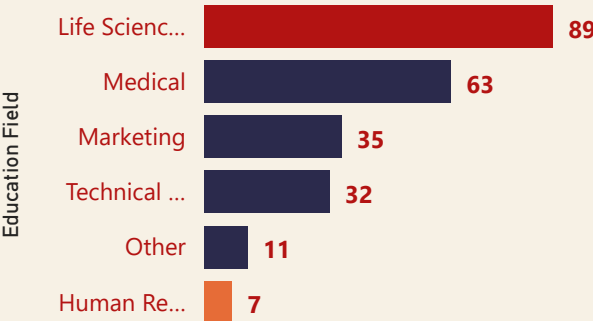


Sum of Employee Count by CF_age band and Gender



Job Role	1	2	3	4	Total
Healthcare Representative	26	19	43	43	131
Human Resources	10	16	13	13	52
Laboratory Technician	56	48	75	80	259
Manager	21	21	27	33	102
Manufacturing Director	26	32	49	38	145
Research Director	15	16	27	22	80
Research Scientist	54	53	90	95	292
Sales Executive	69	54	91	112	326
Sales Representative	12	21	27	22	82

Sum of Attrition Count by Education Field



Attrition Count by Gender for Different Age Groups

