

Overview of Sales Report 2014-2017

Record Count

337

↑ 17.0%

Total Sale

103.7K

↑ 9.6%

Profit

24.6K

↑ 20.9%

Total Quantity

1,241

↑ 13.1%

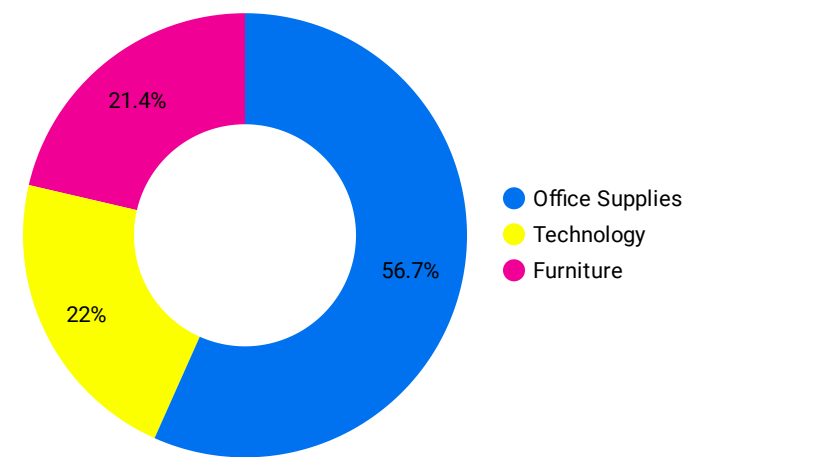
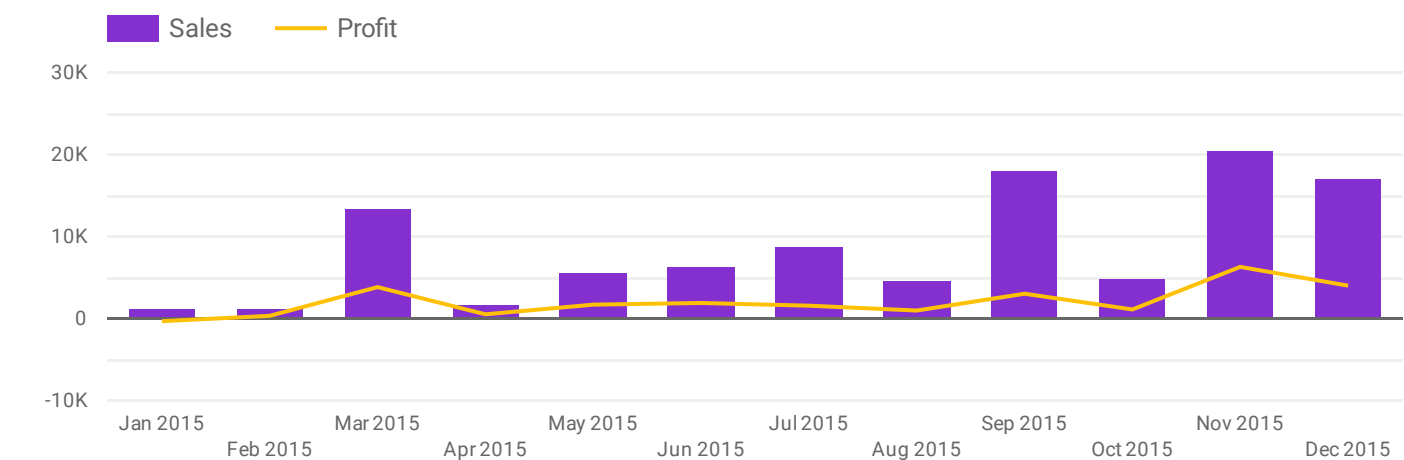
% Profit

23.7%

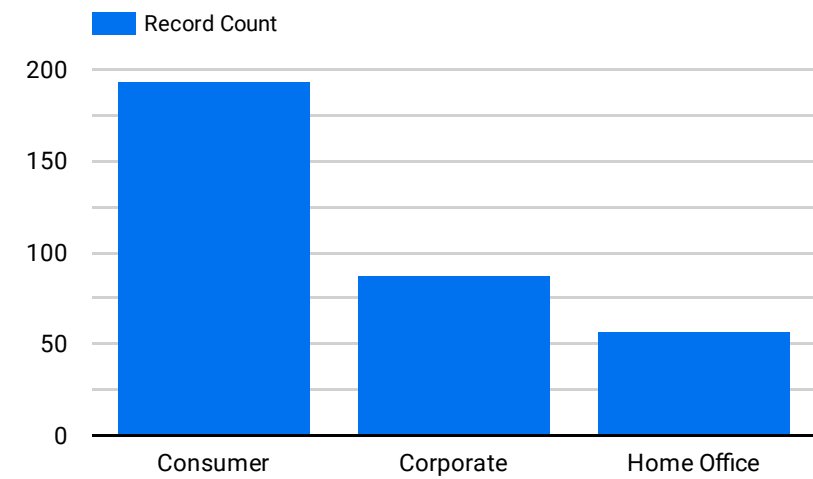
↑ 10.3%

Jan 1, 2015 - Dec 31, 2015

State: Washington, New York (2)



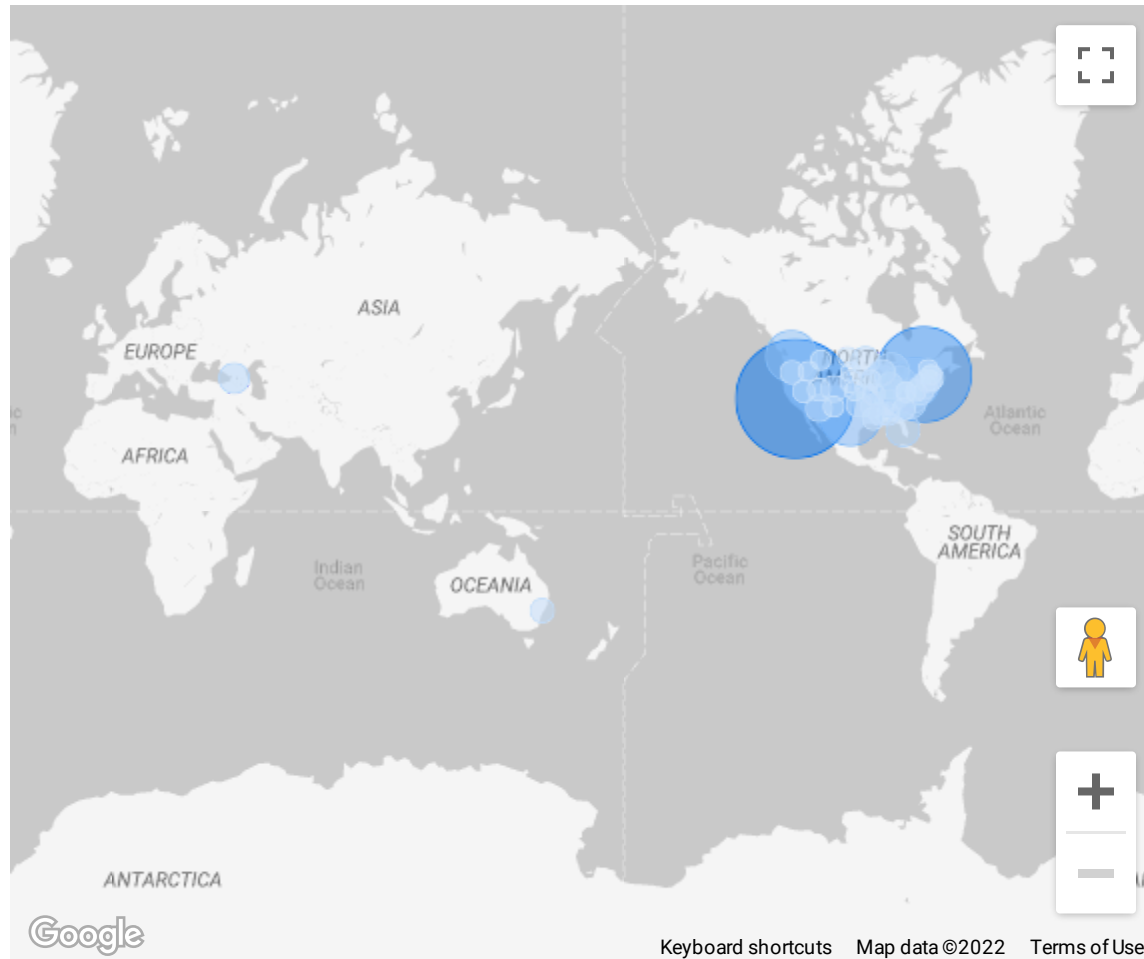
	Customer Name	Postal Code	State	City	Record Count	Avg_sale	Avg_profit
1.	Peter Fuller	10035	New York	New York City	10	767.82	54.33
2.	Naresj Patel	10024	New York	New York City	10	338.56	80.01
3.	Tamara Manning	13021	New York	Auburn	6	32.21	7.46
4.	Mark Packer	10035	New York	New York City	5	333.8	42.18
5.	Tamara Willingha...	98105	Washington	Seattle	5	842.13	119.62
6.	Keith Dawkins	10024	New York	New York City	5	1,170.1	501.82
7.	Dave Hallsten	10035	New York	New York City	5	289.13	91.31
8.	Andy Gerbode	10011	New York	New York City	5	130.95	-16.14



Overview of Sales Report 2014-2017

Segment: Consumer

(1) ▾



Sales
45.73 • ● 229,636.08

Sales
45.73 229,636.08

