

# Veterinary website

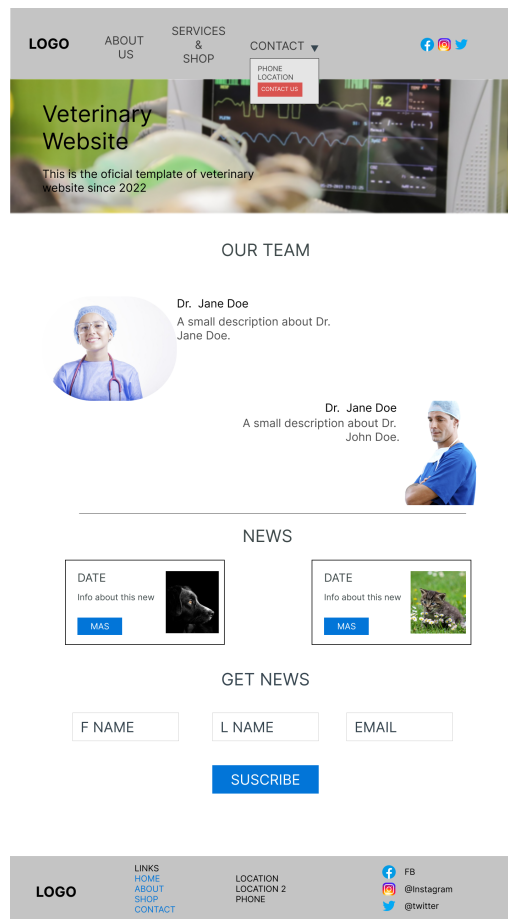
Montoya Montes P

## 1. Introducción

Veterinary website, simple and easy to navigate, showing all the services, prices, location and veterinarians. the main objective is that the user can make an appointment or buy in a simple way.

## 2. User Interface Design and Prototype

### 2.1. Sample user interface



## 2.2. Explanation

The page is made up of 4 pages:

- HOME

Show the name, and brief description about veterinary, team, some news, suscribe section.

- ABOUT-US

Show full information about veterinarians and the veterinary in general,.

- SERVICES&SHOP

Show all services and possibility to shop/see what the veterinary sell.

- CONTACT-US

Give a formulary to schedule an appointment also give map of the veterinary.

## 3. Navigation Structure

### 3.1. Overview of the navigation structure

From all pages can redirect all other pages from the header.

The user will be able to back to homepage clicking the logo or *HOME* both in header and subsection *HOME/CURRENT-PAGE*.

### 3.2. Typical flow

The index page is HOME.html

From here the user can go to any other page, depends what the user wants.

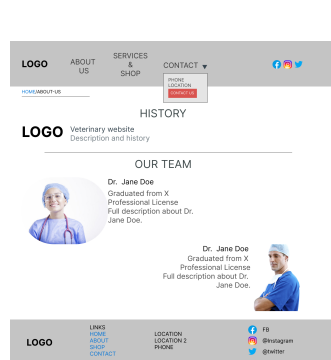


Figure 1. ABOUTUS page

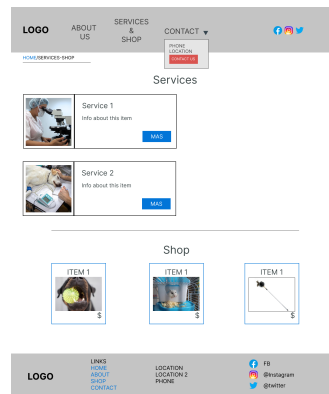


Figure 2. SERVICES page

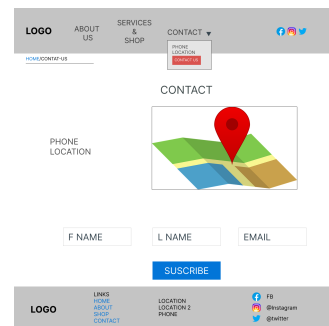


Figure 3. CONTACTUS page

## 4. References

Facebook, Instagram, Twitter icon by Icons8

Project in: <https://www.figma.com/file/izuAmvAZ64h4LQH5MKAz7Y/Untitled?node-id=0%3A1>