

박민

syacucloud@naver.com

Java 개발 환경 설정

JDK

•

Google

jdk

전체

뉴스

도서

동영상

지도

더보기

설정

도구

검색결과 약 15,800,000개 (0.29초)

Java SE Development Kit 8 - Downloads - Oracle

<https://www.oracle.com/.../jdk8-downloads-2133151.html> ▾ 이 페이지 번역하기

Thank you for downloading this release of the Java™ Platform, Standard Edition Development Kit (JDK™). The JDK is a development environment for building ...

Java SE - Downloads | Oracle Technology Network | Oracle

<https://www.oracle.com/technetwork/java/javase/.../index.html> ▾ 이 페이지 번역하기

Oracle Customers and ISVs targeting Oracle LTS releases: Oracle JDK is Oracle's supported Java SE version for customers and for developing, testing, ...

Java SE Development Kit 11- - Downloads - Oracle

<https://www.oracle.com/.../jdk11-downloads-5066655.htm...> ▾ 이 페이지 번역하기

Thank you for downloading this release of the Java™ Platform, Standard Edition Development Kit (JDK™). The JDK is a development environment for building ...

JDK를 사용하여 Java 프로그램 개발

<https://www.java.com/ko/download/faq/develop.xml> ▾

Java 애플릿 및 응용 프로그램을 작성하려면 JDK와 같은 개발 키트가 필요합니다. JDK는 Java 런타임 환경, Java 컴파일러 및 Java API를 포함합니다.

자바 개발 키트 - 위키백과, 우리 모두의 백과사전

https://ko.wikipedia.org/wiki/자바_개발_키트 ▾

자바 개발 키트(Java Development Kit, JDK)는 자바 SE, 자바 EE, 또는 자바 ME 플랫폼 중 하나를 구현한 것으로 솔라리스, 리눅스, 맥 OS X, 또는 윈도우 자바 개발자를 대상으로 오라클에 의해 바이너리 제품으로 제공됩니다. 자바 플랫폼의 등장 이래 지금까지 가장 널리 사용되는 소프트웨어 개발 키트다. 위키백과

자바 개발 키트

소프트웨어

자바 개발 키트는 자바 SE, 자바 EE, 또는 자바 ME 플랫폼 중 하나를 구현한 것으로 솔라리스, 리눅스, 맥 OS X, 또는 윈도우 자바 개발자를 대상으로 오라클에 의해 바이너리 제품으로 제공됩니다. 자바 플랫폼의 등장 이래 지금까지 가장 널리 사용되는 소프트웨어 개발 키트다. 위키백과

프로그래밍 언어: 자바

관련 검색어

10개 이상 항목 더보기

자바

이클립스

넷빈즈

자바 실행 환경

리눅스

Java SE Development Kit 8 Downloads

Thank you for downloading this release of the Java™ Platform, Standard Edition Development Kit (JDK™). The JDK is a development environment for building applications, applets, and components using the Java programming language.

The JDK includes tools useful for developing and testing programs written in the Java programming language and running on the Java platform.

See also:

- [Java Developer Newsletter](#): From your Oracle account, select **Subscriptions**, expand **Technology**, and subscribe to **Java**.
- [Java Developer Day hands-on workshops \(free\) and other events](#)
- [Java Magazine](#)

JDK 8u191 [checksum](#)

JDK 8u192 [checksum](#)

Java SE Development Kit 8u191

You must accept the [Oracle Binary Code License Agreement for Java SE](#) to download this software.



Accept License Agreement



Decline License Agreement

Product / File Description	File Size	Download
Linux ARM 32 Hard Float ABI	72.97 MB	jdk-8u191-linux-arm32-vfp-hflt.tar.gz
Linux ARM 64 Hard Float ABI	69.92 MB	jdk-8u191-linux-arm64-vfp-hflt.tar.gz
Linux x86	170.89 MB	jdk-8u191-linux-i586.rpm
Linux x86	185.69 MB	jdk-8u191-linux-i586.tar.gz
Linux x64	167.99 MB	jdk-8u191-linux-x64.rpm
Linux x64	182.87 MB	jdk-8u191-linux-x64.tar.gz
Mac OS X x64	245.92 MB	jdk-8u191-macosx-x64.dmg
Solaris SPARC 64-bit (SVR4 package)	133.04 MB	jdk-8u191-solaris-sparcv9.tar.Z
Solaris SPARC 64-bit	94.28 MB	jdk-8u191-solaris-sparcv9.tar.gz
Solaris x64 (SVR4 package)	134.04 MB	jdk-8u191-solaris-x64.tar.Z
Solaris x64	92.13 MB	jdk-8u191-solaris-x64.tar.gz
Windows x86	197.34 MB	jdk-8u191-windows-i586.exe
Windows x64	207.22 MB	jdk-8u191-windows-x64.exe

- Oracle Jdk 다운로드 페이지

<https://www.oracle.com/technetwork/java/javase/downloads/index.html>

Java SE 8u191 / Java SE 8u192

Java SE 8u191 / Java SE 8u192 includes important bug fixes. Oracle strongly recommends that all Java SE 8 users upgrade to this release.

[Learn more](#) ▶

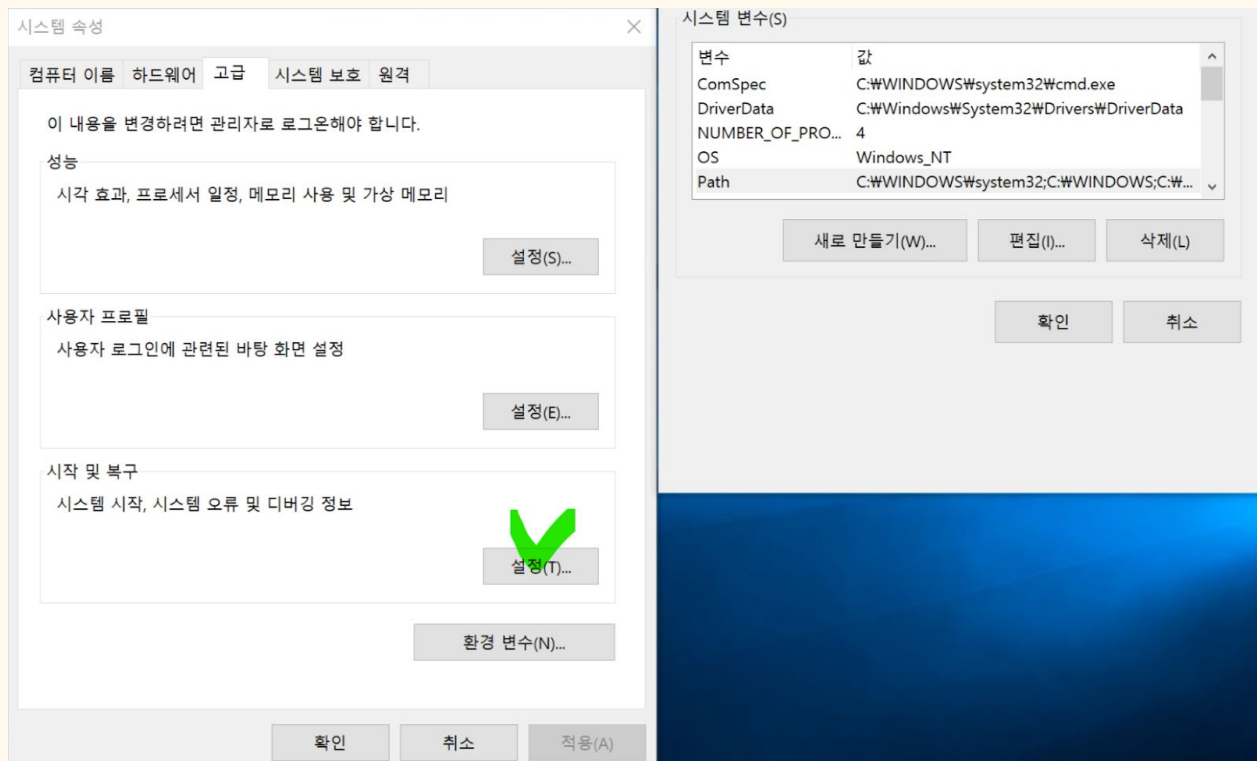
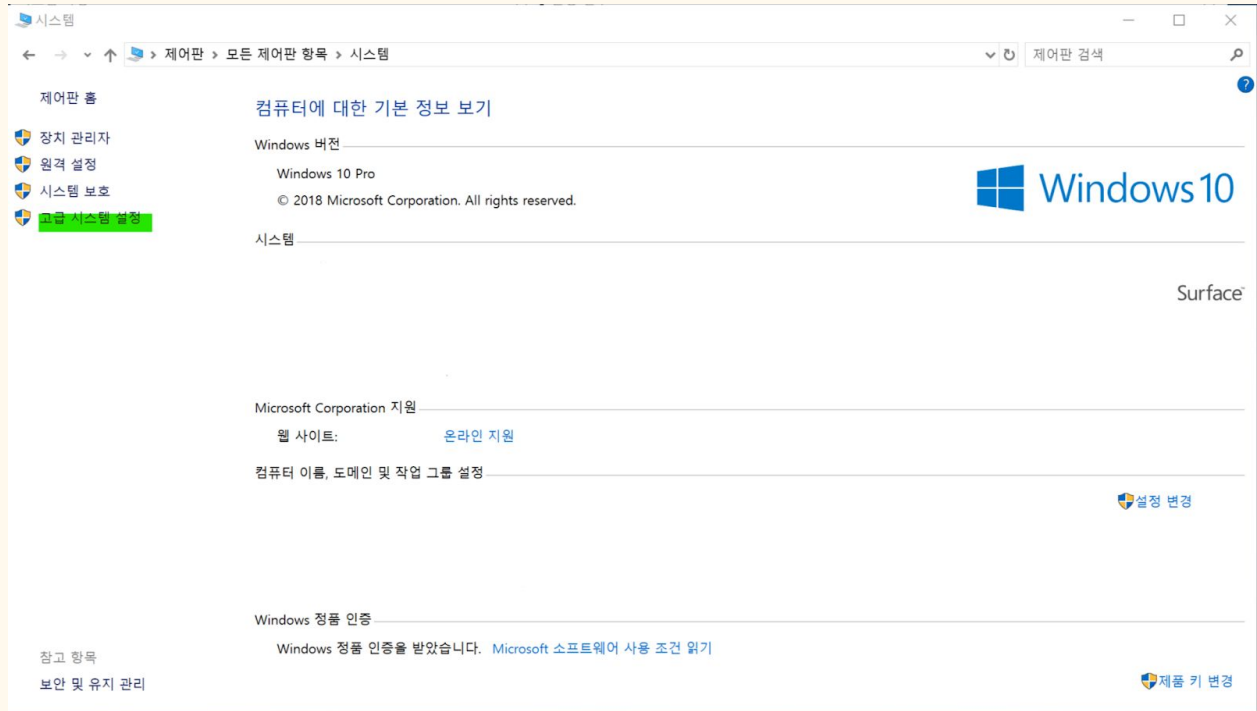
<ul style="list-style-type: none"> ▪ Installation Instructions ▪ Release Notes ▪ Oracle License ▪ Java SE Licensing Information User Manual <ul style="list-style-type: none"> ▪ Includes Third Party Licenses ▪ Certified System Configurations ▪ Readme Files <ul style="list-style-type: none"> ▪ JDK ReadMe ▪ JRE ReadMe 	<div>JDK</div> <div>DOWNLOAD ↕</div>
	<div>Server JRE</div> <div>DOWNLOAD ↕</div>
	<div>JRE</div> <div>DOWNLOAD ↕</div>

Which Java package do I need?

- **Software Developers: JDK** (Java SE Development Kit). For Java Developers. Includes a complete JRE plus tools for developing, debugging, and monitoring Java applications.
- **Administrators running applications on a server: Server JRE** (Server Java Runtime Environment) For deploying Java applications on servers. Includes tools for JVM monitoring and tools commonly required for server applications, but does not include browser integration (the Java plug-in), auto-update, nor an installer. [Learn more](#) ▶
- **End user running Java on a desktop: JRE:** (Java Runtime Environment). Covers most end-users needs. Contains everything required to run Java applications on your system.

- <https://jdk.java.net/> 에서 OpenJdk도 사용 가능

환경 변수 설정



새 시스템 변수

변수 이름(N): JAVA_HOME

변수 값(V):

디렉터리 찾아보기(D)... 파일 찾아보기(F)... 확인 취소

시스템 변수 편집

변수 이름(N): Path

변수 값(V): WindowsPowerShell\v1.0%;%SYSTEMROOT%\System32\OpenSSH;%JAVA_HOME%\bin;

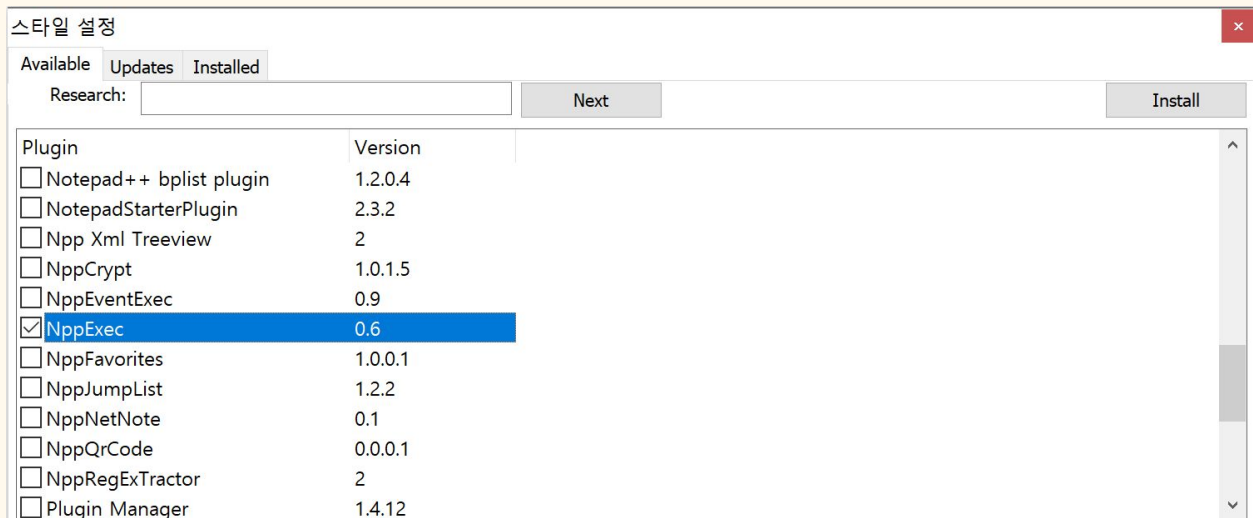
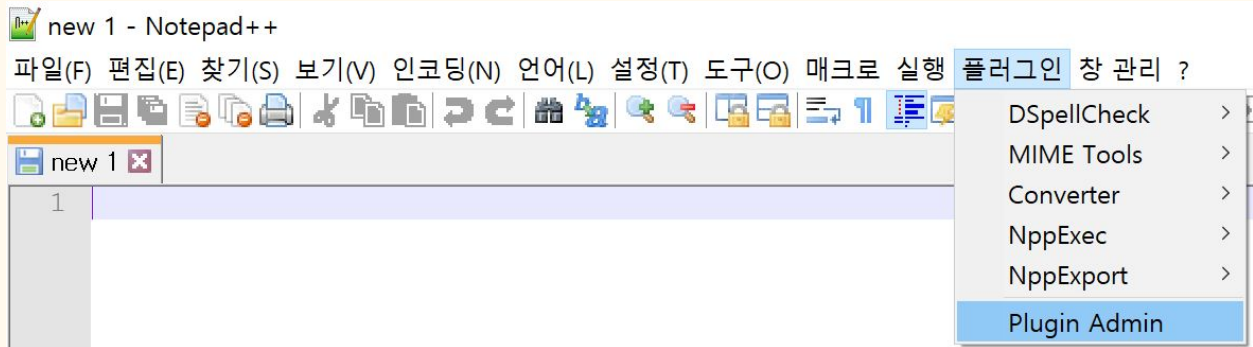
디렉터리 찾아보기(D)... 파일 찾아보기(F)... 확인 취소

- <https://www.java.com/ko/download/help/path.xml>

NotePad++

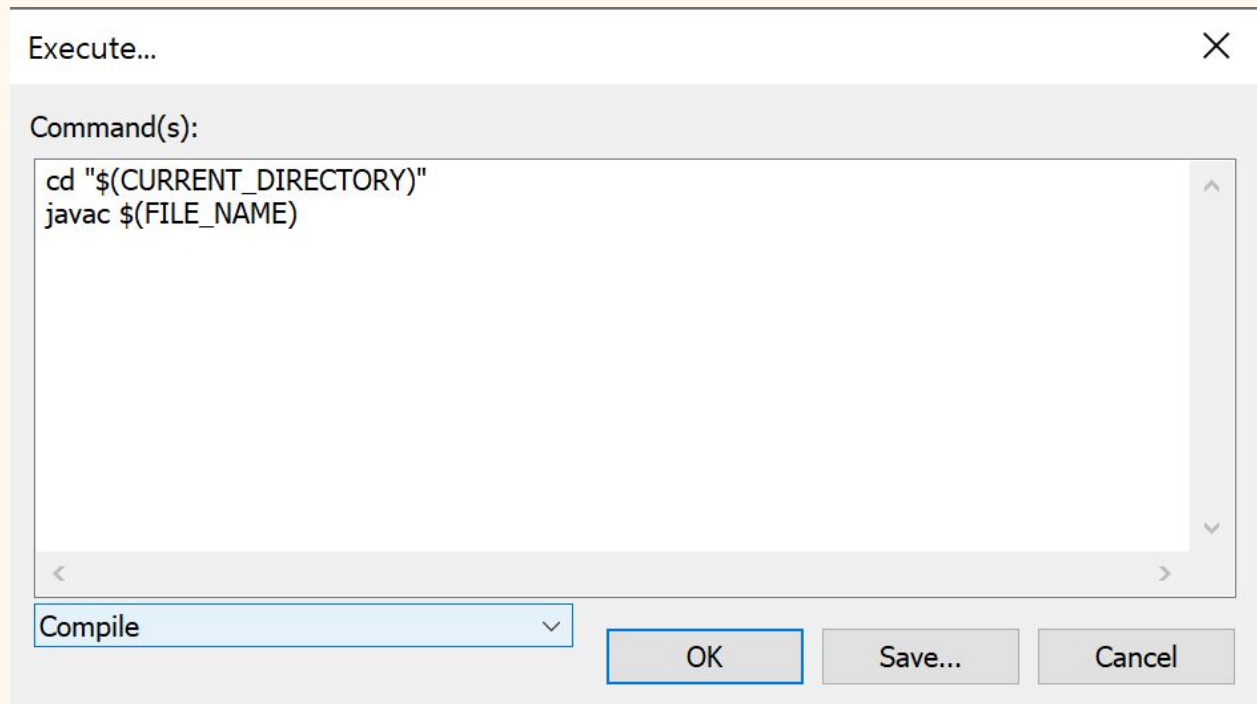
- 무료 텍스트 에디터

<https://notepad-plus-plus.org/>



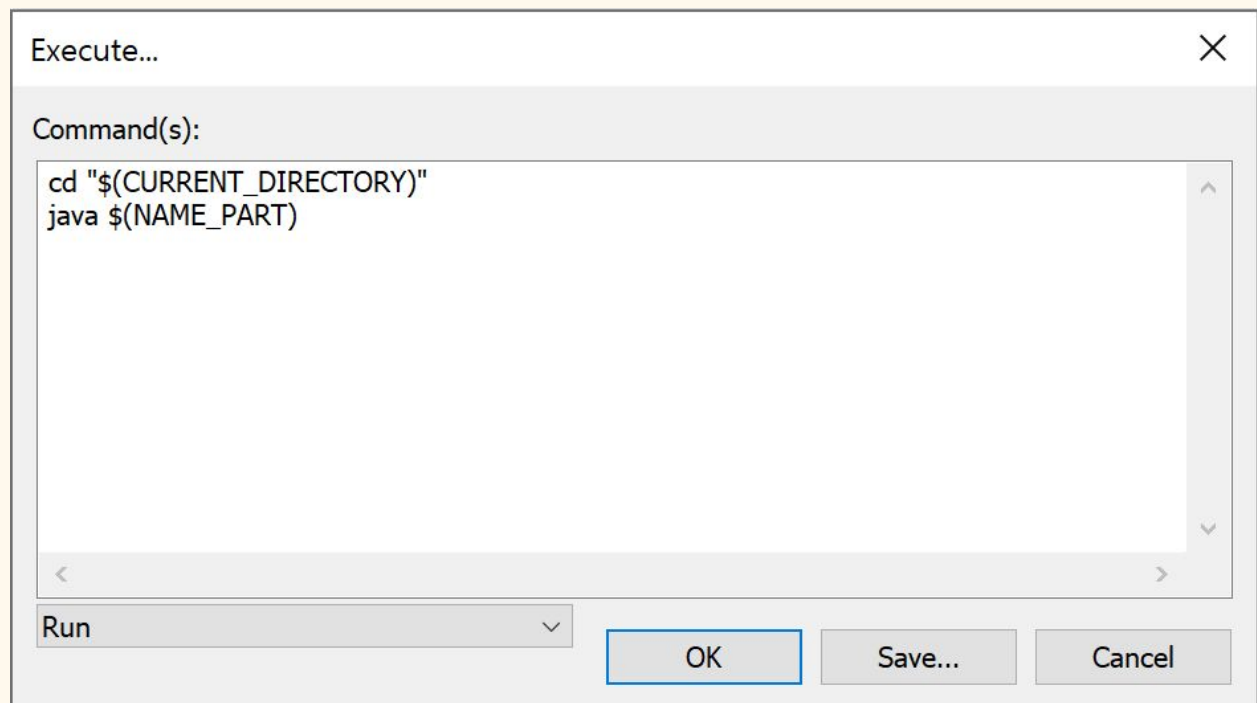
플러그인 창 관리 ?

DSpellCheck	>		
MIME Tools	>		
Converter	>		
NppExec	>	Execute...	F6
NppExport	>	Direct Execute Previous	Ctrl+F6
Plugin Admin		<input checked="" type="checkbox"/> Show Console	
		Toggle Console	Ctrl+~
		Go to next error	
		Go to previous error	
		Console Commands History	
		Console Output... {OEM/OEM}	
		No internal messages	
		<input checked="" type="checkbox"/> Save all files on execute	
		<input checked="" type="checkbox"/> Follow \$(CURRENT_DIRECTORY)	
		Disable command aliases	
		Console Output Filters...	Shift+F6
		Advanced Options...	
		Change Console Font...	
		Help/Manual	
		Help/Docs...	
		Help/About...	



```
cd "$(CURRENT_DIRECTORY)"
```

```
javac "$(FILE_NAME)"
```



```
cd "$(CURRENT_DIRECTORY)"
```

```
java "$(NAME_PART)"
```


플러그인 창 관리 ?

- DSpellCheck >
- MIME Tools >
- Converter >
- NppExec >
- NppExport >
- Plugin Admin



- Execute... F6
- Direct Execute Previous Ctrl+F6
- ☒ Show Console
- Toggle Console Ctrl+~
- Go to next error
- Go to previous error
- Console Commands History
- Console Output... {OEM/OEM}
- No internal messages
- ☒ Save all files on execute
- ☒ Follow \$(CURRENT_DIRECTORY)
- Disable command aliases
- Console Output Filters... Shift+F6
- Advanced Options...
- Change Console Font...
- Help/Manual
- Help/Docs...
- Help/About...

NppExec Advanced Options

Menu items *

☒ Place to the Macros submenu

Compile :: Compile
Run :: Run

Move up

Move down

* Assign shortcut keys using Settings:
Shortcut Mapper -> Plugin commands

Menu item

Item name:

Compile

Associated script:

Compile



Add/Modify

Delete

매크로 실행 플러그인 창 관리 ?

기록 시작(S)

기록 중지(S)

실행(P)

Ctrl+Shift+P

현재 기록된 매크로 저장

매크로 반복 실행...

Trim Trailing Space and Save

Alt+Shift+S

단축키 변경/매크로 삭제...

Compile

F9

Run

F10

Shortcut mapper

Main menu Macros Run commands Plugin commands Scintilla commands

	Name	Shortcut	Plugin
35	No internal messages		NppExec.dll
36	Save all files on execute		NppExec.dll
37	Follow \$(CURRENT_DIRECTORY)		NppExec.dll
38	Disable command aliases		NppExec.dll
39	Console Output Filters...	Shift+F6	NppExec.dll
40	Advanced Options...		NppExec.dll
41	Change Console Font...		NppExec.dll
42	Help/Manual		NppExec.dll
43	Help/Docs...		NppExec.dll
44	Help/About...		NppExec.dll
45			NppExec.dll
46	Compile	F9	NppExec.dll
47	Run	F10	NppExec.dll
48	Export to RTF		NppExport.dll
49	Export to HTML		NppExport.dll
50	Copy RTF to clipboard		NppExport.dll
51	Copy HTML to clipboard		NppExport.dll
52	Copy all formats to clipboard		NppExport.dll

No shortcut conflicts for this item.

Filter :

Modify

Clear

Delete

Close