

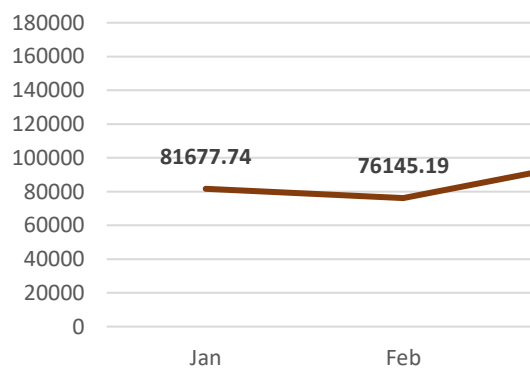
# MAVEN COFFEE SALES

## store\_location

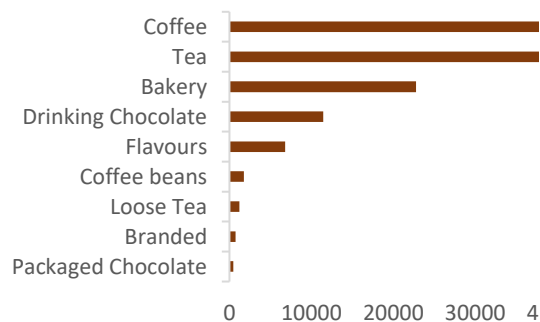
Astoria

Hell's Kitchen

## Reven



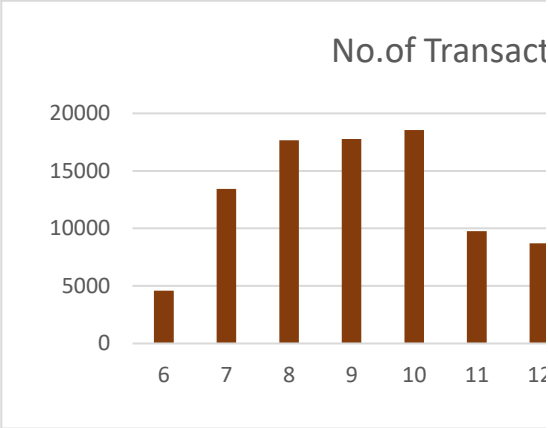
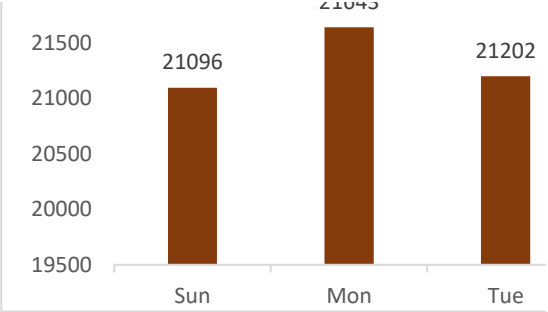
## No.of Transacations per Product type



## No. of Transa

22000

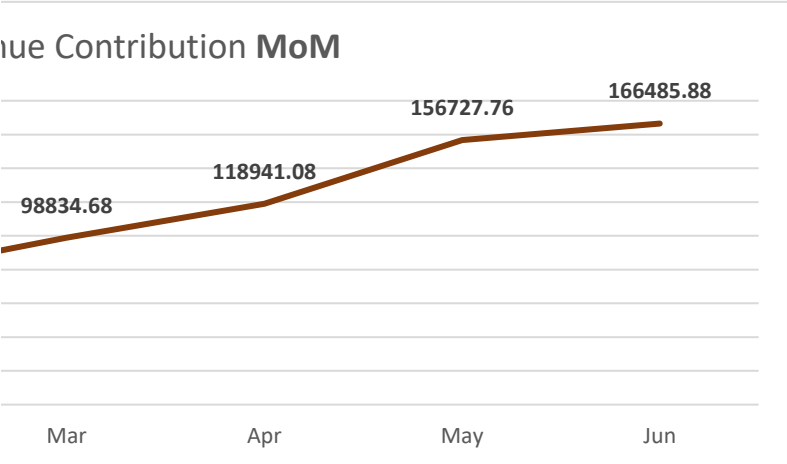
21643



Row Labels
Brewed Chai tea
Gourmet brewed coffee
Barista Espresso
Hot chocolate
Brewed Black tea
Brewed herbal tea
Scone
Organic brewed coffee
Drip coffee
Premium brewed coffee
Pastry
Biscotti
Brewed Green tea
Regular syrup
Sugar free syrup
Grand Total

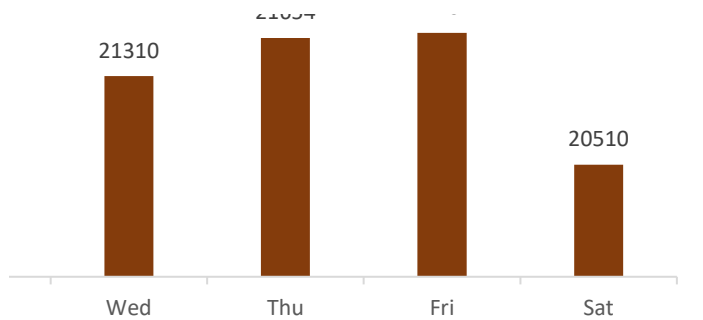


Lower Manhattan

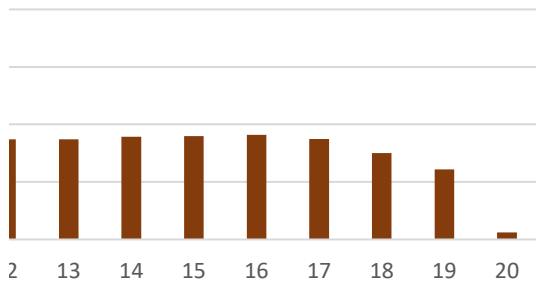


	Row Labels	Count of transaction_id
	Packaged Chocolate	487
	Branded	747
	Loose Tea	1210
	Coffee beans	1753
	Flavours	6790
	Drinking Chocolate	11468
	Bakery	22796
	Tea	45449
	Coffee	58416
	Grand Total	149116





Transactions per Hour per Day



Count of transaction_id	Sum of Revenue
17183	77081.95
16912	70034.6
16403	91406.2
11468	72416
11350	47932
11245	47539.5
10173	36866.12
8489	37746.5
8477	31984
8135	38781.15
6912	25655.99
5711	19793.53
5671	23852.5
4979	6084.8
1811	2324
144919	629498.84

