



[Review](#) your favorite Linux distribution.



HomeForumsHCLReviewsTutorialsArticlesRegisterSearch

LinuxQuestions.org > Forums > Linux Forums > Linux - Software

[SOLVED] Virtualbox won't start after upgrading to Ubuntu 14.10

Linux - Software

This forum is for Software issues.
Having a problem installing a new program? Want to know which application is best for the job? Post your question in this forum.

User Name

User Name

☒ Remember Me?

Password

Log in

Main Menu

- . Linux Forum
- . Android Forum
- . Chrome OS Forum
- . Search
- . LQ Tags
- . Linux HCL
- . Linux Tutorials
- . LQ Job Marketplace
- . LQ Deals
- . Linux Wiki
- . Distro Reviews
- . Book Reviews
- . Download Linux
- . Social Groups
- . LQ Blogs

(Con't)

Notices

Welcome to **LinuxQuestions.org**, a friendly and active Linux Community.

You are currently viewing LQ as a guest. By joining our community you will have the ability to post topics, receive our newsletter, use the advanced search, subscribe to threads and access many other special features. Registration is quick, simple and absolutely free. [Join our community](#) today!

Note that registered members see fewer ads, and ContentLink is completely disabled once you log in.

Are you new to LinuxQuestions.org? Visit the following links:
[Site Howto](#) | [Site FAQ](#) | [Sitemap](#) | [Register Now](#)

If you have any problems with the registration process or your account login, please [contact us](#). If you need to reset your password, [click here](#).

Having a problem logging in? Please visit [this page](#) to clear all LQ-related cookies.

Introduction to Linux - A Hands on Guide

This guide was created as an overview of the Linux Operating System, geared toward new users as an exploration tour and getting started guide, with exercises at the end of each chapter. For more advanced trainees it can be a desktop reference, and a collection of the base knowledge needed to proceed with system and network administration. This book contains many real life examples derived from the author's experience as a Linux system and network administrator, trainer and consultant. They hope these examples will help you to get a better understanding of the Linux system and that you feel encouraged to try out things on your own.

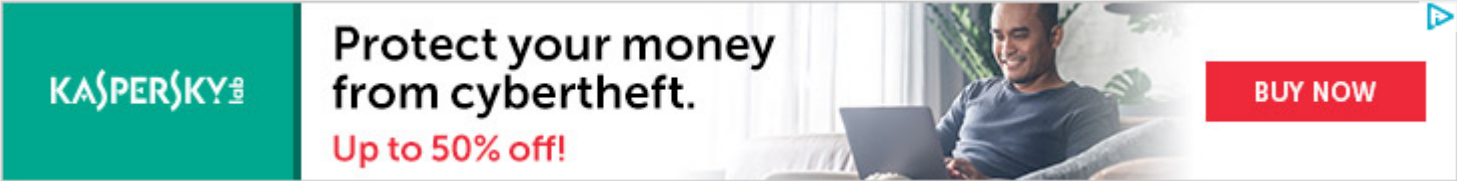
Advertisement

https://www.linuxquestions.org/questions/linux-software-2/virtualbox-won't-start-after-upgrading-to-ubuntu-14-10-a-4175534966/

1/11



[Click Here](#) to receive this Complete Guide absolutely free.



Post Reply

02-24-2015, 12:00 PM

#1

jjonas

Member

Registered: Jul 2005
Location: Finland
Distribution: Arch Linux
Posts: 80

Rep:

Virtualbox won't start after upgrading to Ubuntu 14.10

Hi,

I upgraded my Ubuntu 14.04 to 14.10 a few days ago, and noticed that Virtualbox won't start the VM anymore. Instead I get this error message:

Failed to open a session for the virtual machine Windows.

The virtual machine 'Windows' has terminated unexpectedly during startup with exit code 1 (0x1).

Result Code: NS_ERROR_FAILURE (0x80004005)

Component: Machine

Interface: IMachine {480cf695-2d8d-4256-9c7c-cce4184fa048}

In addition, another window pops up:

The VirtualBox Linux kernel driver (vboxdrv) is either not loaded or there is a permission problem with /dev/vboxdrv. Please reinstall the kernel module by executing

'/etc/init.d/vboxdrv setup'

[[Log in](#) to **get rid** of this advertisement]

Start your free trial.

Squarespace

Our all-in-one platform gives you everything you need to run your business.

OPEN

My LQ

[. Login](#)

[. Register](#)

https://www.linuxquestions.org/questions/linux-software-2/virtualbox-won't-start-after-upgrading-to-ubuntu-14-10-a-4175534966/

2/11

as root. If it is available in your distribution, you should install the DKMS package first. This package keeps track of Linux kernel changes and recompiles the vboxdrv kernel module if necessary.

As to permissions with /dev/vboxdrv, there is not such file in /dev, not even after I sudo '/etc/init.d/vboxdrv setup'. There's no error message, or any other kind of message when I run it. According to Ubuntu Software Center, DKMS package is installed.

I tried uninstalling Virtualbox (in order to reinstall it), but there was an error:

The installation or removal of a software package failed.

*installArchives() failed: (Reading database ...
(Reading database ... 5%
(Reading database ... 10%
(Reading database ... 15%
(Reading database ... 20%
(Reading database ... 25%
(Reading database ... 30%
(Reading database ... 35%
(Reading database ... 40%
(Reading database ... 45%
(Reading database ... 50%
(Reading database ... 55%
(Reading database ... 60%
(Reading database ... 65%
(Reading database ... 70%
(Reading database ... 75%
(Reading database ... 80%
(Reading database ... 85%
(Reading database ... 90%
(Reading database ... 95%
(Reading database ... 100%
(Reading database ... 637777 files and directories currently installed.)
Removing virtualbox-qt (4.3.18-dfsg-2ubuntu1) ...
Processing triggers for man-db (2.7.0.2-2) ...
Processing triggers for bamfdaemon (0.5.1+14.10.20140925-0ubuntu1) ...
Rebuilding /usr/share/applications/bamf-2.index...
Processing triggers for desktop-file-utils (0.22-1ubuntu2) ...
Processing triggers for mime-support (3.55ubuntu1.1) ...
Processing triggers for gnome-menus (3.10.1-0ubuntu2) ...
Processing triggers for menu (2.1.47ubuntu1) ...
Processing triggers for shared-mime-info (1.2-0ubuntu3) ...
Unknown media type in type 'all/all'
Unknown media type in type 'all/allfiles'
Unknown media type in type 'uri/mms'
Unknown media type in type 'uri/mmst'*



All from Earth's
biggest selection.



Write for LQ

LinuxQuestions.org is looking for people interested in writing Editorials, Articles, Reviews, and more. If

```
Unknown media type in type 'uri/mmsu'
Unknown media type in type 'uri/pnm'
Unknown media type in type 'uri/rtsp'
Unknown media type in type 'uri/rtspu'
Processing triggers for hicolor-icon-theme (0.13-1) ...
Setting up virtualbox (4.3.18-dfsg-2ubuntu1) ...
inserv: script virtualbox: service vboxdrv already provided!
inserv: exiting now!
update-rc.d: error: inserv rejected the script header
dpkg: error processing package virtualbox (--configure):
subprocess installed post-installation script returned error exit status 1
dpkg: dependency problems prevent configuration of virtualbox-dkms:
virtualbox-dkms depends on virtualbox (>= 4.3.18-dfsg-2ubuntu1); however:
Package virtualbox is not configured yet.
Package virtualbox-4.1 which provides virtualbox is not installed.

dpkg: error processing package virtualbox-dkms (--configure):
dependency problems - leaving unconfigured
No apport report written because the error message indicates its a followup error from a previous failure.
Errors were encountered while processing:
virtualbox
virtualbox-dkms
Error in function:
Setting up virtualbox (4.3.18-dfsg-2ubuntu1) ...
inserv: script virtualbox: service vboxdrv already provided!
inserv: exiting now!
update-rc.d: error: inserv rejected the script header
dpkg: error processing package virtualbox (--configure):
subprocess installed post-installation script returned error exit status 1
dpkg: dependency problems prevent configuration of virtualbox-dkms:
virtualbox-dkms depends on virtualbox (>= 4.3.18-dfsg-2ubuntu1); however:
Package virtualbox is not configured yet.
Package virtualbox-4.1 which provides virtualbox is not installed.

dpkg: error processing package virtualbox-dkms (--configure):
dependency problems - leaving unconfigured

Whatever this means, Virtualbox is no longer available in dashboard, and Software Center shows it is uninstalled. If I try to
reinstall it, I get this:

The installation or removal of a software package failed.


installArchives() failed: Selecting previously unselected package virtualbox-qt.
(Reading database ...
(Reading database ... 5%
```


you'd like to contribute content, [let us know](#).

Main Menu

- . LQ Calendar
- . LQ Rules
- . LQ Sitemap
- . Site FAQ
- . View New Posts
- . View Latest Posts
- . Zero Reply Threads
- . LQ Wiki Most Wanted
- . Jeremy's Blog
- . Report LQ Bug

Syndicate

 Latest Threads

 LQ News

Twitter: [@linuxquestions](#)

Facebook: [linuxquestions](#)

Google+: [linuxquestions](#)

```
(Reading database ... 10%
(Reading database ... 15%
(Reading database ... 20%
(Reading database ... 25%
(Reading database ... 30%
(Reading database ... 35%
(Reading database ... 40%
(Reading database ... 45%
(Reading database ... 50%
(Reading database ... 55%
(Reading database ... 60%
(Reading database ... 65%
(Reading database ... 70%
(Reading database ... 75%
(Reading database ... 80%
(Reading database ... 85%
(Reading database ... 90%
(Reading database ... 95%
(Reading database ... 100%
(Reading database ... 637620 files and directories currently installed.)
Preparing to unpack .../virtualbox-qt_4.3.18-dfsg-2ubuntu1_amd64.deb ...
Unpacking virtualbox-qt (4.3.18-dfsg-2ubuntu1) ...
Processing triggers for man-db (2.7.0.2-2) ...
Processing triggers for hicolor-icon-theme (0.13-1) ...
Processing triggers for shared-mime-info (1.2-0ubuntu3) ...
Unknown media type in type 'all/all'
Unknown media type in type 'all/allfiles'
Unknown media type in type 'uri/mms'
Unknown media type in type 'uri/mmst'
Unknown media type in type 'uri/mmsu'
Unknown media type in type 'uri/pnm'
Unknown media type in type 'uri/rtsp'
Unknown media type in type 'uri/rtspu'
Processing triggers for menu (2.1.47ubuntu1) ...
Processing triggers for bamfdaemon (0.5.1+14.10.20140925-0ubuntu1) ...
Rebuilding /usr/share/applications/bamf-2.index...
Processing triggers for desktop-file-utils (0.22-1ubuntu2) ...
Processing triggers for mime-support (3.55ubuntu1.1) ...
Processing triggers for gnome-menus (3.10.1-0ubuntu2) ...
Setting up virtualbox (4.3.18-dfsg-2ubuntu1) ...
insserv: script virtualbox: service vboxdrv already provided!
insserv: exiting now!
update-rc.d: error: insserv rejected the script header
dpkg: error processing package virtualbox (--configure):
subprocess installed post-installation script returned error exit status 1
dpkg: dependency problems prevent configuration of virtualbox-dkms:
```


*virtualbox-dkms depends on virtualbox (>= 4.3.18-dfsg-2ubuntu1); however:
Package virtualbox is not configured yet.
Package virtualbox-4.1 which provides virtualbox is not installed.*

*dpkg: error processing package virtualbox-dkms (--configure):
dependency problems - leaving unconfigured
dpkg: dependency problems prevent configuration of virtualbox-qt:
virtualbox-qt depends on virtualbox (= 4.3.18-dfsg-2ubuntu1); however:
Package virtualbox is not configured yet.
Package virtualbox-4.1 which provides virtualbox is not installed.*

*dpkg: error processing package virtualbox-qt (--configure):
dependency problems - leaving unconfigured
No apport report written because the error message indicates its a followup error from a previous failure.
No apport report written because the error message indicates its a followup error from a previous failure.
Errors were encountered while processing:*

virtualbox

virtualbox-dkms

virtualbox-qt

Error in function:

Setting up virtualbox (4.3.18-dfsg-2ubuntu1) ...

insserv: script virtualbox: service vboxdrv already provided!

insserv: exiting now!

update-rc.d: error: insserv rejected the script header

dpkg: error processing package virtualbox (--configure):

subprocess installed post-installation script returned error exit status 1

dpkg: dependency problems prevent configuration of virtualbox-dkms:

virtualbox-dkms depends on virtualbox (>= 4.3.18-dfsg-2ubuntu1); however:

Package virtualbox is not configured yet.

Package virtualbox-4.1 which provides virtualbox is not installed.

*dpkg: error processing package virtualbox-dkms (--configure):
dependency problems - leaving unconfigured
dpkg: dependency problems prevent configuration of virtualbox-qt:
virtualbox-qt depends on virtualbox (= 4.3.18-dfsg-2ubuntu1); however:
Package virtualbox is not configured yet.
Package virtualbox-4.1 which provides virtualbox is not installed.*

*dpkg: error processing package virtualbox-qt (--configure):
dependency problems - leaving unconfigured
Errors were encountered while processing:
virtualbox
virtualbox-dkms
virtualbox-qt*

Virtualbox is back, but won't start VM, giving the same error messages quoted in the beginning of this post.

I tried to follow the advice [in this thread](#), and reinstalled kernel headers (using 'sudo apt-get install linux-headers-\$(uname -r)'), but it didn't change the situation as far as I can tell.

Any ideas about how to fix this?

02-25-2015, 04:35 PM

#2

Wocky

Member

Registered: Oct 2004

Location: Australia

Posts: 37

Rep:

Have a look in /lib/modules/`uname -r`/misc for files called
vboxdrv.ko
vboxnetadp.ko
vboxnetflt.ko
vboxpci.ko

They're the kernel modules that aren't running; if they're not there, they need to be installed. The script in /etc/init.d/vboxdrv should install them, but it should also display several messages. I don't know why it's not; have a look at the script. It should give details on where to find them. They need to be installed, not just copied to /lib/modules.

If they are there, they're not being loaded. Check that /etc/rc3.d/S03vboxdrv is a symbolic link to ../init.d/vboxdrv. This assumes that your system is running in runlevel 3; you can find what runlevel you're in with the runlevel(8) command. It might also not be S03; the actual number will depend on how your system is set up. Try something like

Code:

```
ls -l /etc/rc3.d/*vbox*
```

If it's not there, you should create it; there should be some others there too: here's mine

Code:

```
$ ls -l /etc/rc3.d/*vbox*
lrwxrwxrwx 1 root root 17 May 20 2012 /etc/rc3.d/S03vboxdrv -> ../init.d/vboxdrv
lrwxrwxrwx 1 root root 17 May 20 2012 /etc/rc3.d/S04vboxballoonctrl-service -> ../init.d/vboxballoonctrl-service
lrwxrwxrwx 1 root root 17 May 20 2012 /etc/rc3.d/S03vboxweb-service -> ../init.d/vboxweb-service
$
```

You can start the vboxdrv service manually several ways:

Code:

```
sudo /etc/init.d/vboxdrv start
```

or

Code:

```
sudo modprobe vboxdrv
```

02-28-2015, 09:29 AM

#3


jjonas
Member

Registered: Jul 2005
Location: Finland
Distribution: Arch Linux
Posts: 80

Original Poster
Rep: 

Hi, thanks for your answer!

Quote:


Originally Posted by **Wocky** 
*Have a look in /lib/modules/`uname -r`/misc for files called
vboxdrv.ko
vboxnetadp.ko
vboxnetflt.ko
vboxpci.ko*

They're the kernel modules that aren't running; if they're not there, they need to be installed. The script in /etc/init.d/vboxdrv should install them, but it should also display several messages. I don't know why it's not; have a look at the script. It should give details on where to find them. They need to be installed, not just copied to /lib/modules.

I cannot really read a script, I need more advice on what to look for there.

There is no misc directory in my /lib/modules/3.16.0-30-generic directory. (Also nothing with vbox in the name in the 3.16.0-30-generic directory.)

Quote:

Originally Posted by **Wocky** 
If they are there, they're not being loaded. Check that /etc/rc3.d/S03vboxdrv is a symbolic link to ../init.d/vboxdrv. This assumes that your system is running in runlevel 3; you can find what runlevel you're in with the runlevel(8) command. It might also not be S03; the actual number will depend on how your system is set up. Try something like

Code:

```
Ls -l /etc/rc3.d/*vbox*
```

If it's not there, you should create it; there should be some others there too: here's mine

Code:

```
$ Ls -l /etc/rc3.d/*vbox*  
Lrwxrwxrwx 1 root root 17 May 20 2012 /etc/rc3.d/S03vboxdrv -> ../init.d/vboxdrv  
Lrwxrwxrwx 1 root root 17 May 20 2012 /etc/rc3.d/S04vboxballoonctrl-service -> ../init.d/vboxballoonctr
```



```
lrwxrwxrwx 1 root root 17 May 20 2012 /etc/rc3.d/S03vboxweb-service -> ../init.d/vboxweb-service
$
```

The symbolic links are there, I've got the same ones as you list, except I've got S04vboxweb-service instead of S03vboxweb-service.

Running `runlevel` produces output "N 2".

Quote:

Originally Posted by **Wocky** 
You can start the vboxdrv service manually several ways:

Code:

```
sudo /etc/init.d/vboxdrv start
```

or

Code:

```
sudo modprobe vboxdrv
```

The former produces no output, the latter produces "modprobe: FATAL: Module vboxdrv not found."

04-01-2015, 08:45 AM

#4

jjonas
Member

Registered: Jul 2005
Location: Finland
Distribution: Arch Linux
Posts: 80

Original Poster
Rep: 


I managed to remove the misbehaving virtualbox with

```
sudo apt-get purge virtualbox-*
```

as per the advice [here](#). After doing that I was able to re-install virtualbox. However, Software Center's virtualbox was an older version than the Extension Pack available on Oracle's website (which I needed), so I uninstalled the old version I had just managed to re-install, downloaded the latest version from Oracle's website, installed that, and then installed the extension pack.

That was all, everything seems to work normally now. No settings tweaking or other miserable stuff.

Shop Now



The Linux Command Line: A Complete Introduction
\$31.90 ~~\$39.95~~ ✓prime
★★★★★ (328)



Linux Bible
\$31.62 ~~\$50.00~~ ✓prime
★★★★★ (219)




UNIX and Linux System Administration Handbook (9th Edition)
\$49.93 ~~\$69.99~~ ✓prime
★★★★★ (30)




Learn How To Use Linux, Ubuntu Linux
\$15.95 ~~\$18.99~~ ✓prime
★★★★★ (67)



The Linux Programming Interface: A Linux and UNIX System Programming Handbook
\$68.58 ~~\$99.95~~ ✓prime
★★★★★ (143)



Linux Pocket Guide: Essential Commands
\$13.59 ~~\$15.99~~ ✓prime
★★★★★ (136)



How Linux Works, 2nd Edition: What Every Superuser Should Know
\$37.95 ~~\$39.95~~ ✓prime
★★★★★ (192)



CompTIA Linux+ Powered by Linux Professional Institute Study Guide:...
\$33.04 ~~\$59.99~~ ✓prime
★★★★★ (79)

Ads by Amazon

8x8 Named a Gartner Magic Quadrant Leader for UCaaS

6 Years in a Row

GET THE REPORT

Gartner

8x8

Gartner Magic Quadrant for Unified Communications Worldwide

Released 12 August 2018

Summary

8x8 is named a Magic Quadrant Leader for more than six years in a row, demonstrating its commitment to innovation and customer success.

Market Outlook/Developments

This research report provides an analysis of the unified communications market, highlighting the challenges and opportunities for providers.

Key findings include:

• Continued growth in the market, driven by the increasing adoption of cloud-based solutions.

• Increased competition from traditional telephony providers.

• The importance of integration with other business systems.

• The need for providers to offer a comprehensive suite of services.



Posting Rules

You **may not** post new threads

You **may not** post replies

You **may not** post attachments

You **may not** edit your posts

BB code is **On**

Smilies are **On**

[IMG] code is **Off**

HTML code is **Off**

[Forum Rules](#)

Similar Threads				
Thread	Thread Starter	Forum	Replies	Last Post
[SOLVED] VirtualBox won't start after upgrading Ubuntu kernel	Ari Passopolis	Linux - Software	2	01-01-2015 12:04 PM
[SOLVED] CentOS 5 won't start in virtualbox	eveningsky339	Linux - Virtualization and Cloud	3	12-30-2013 10:00 AM
[SOLVED] X won't start after upgrading it	X.Cyclop	Gentoo	7	01-15-2011 11:34 AM
[SOLVED] virtualbox won't start - gconf error	a_smith	Linux - Software	2	01-13-2010 11:32 AM
Will Upgrading to Ubuntu 8.04 Affect USB in VirtualBox CSE	taurusx5	Linux - Software	1	05-10-2008 08:20 AM

[LinuxQuestions.org](#) > [Forums](#) > [Linux Forums](#) > [Linux - Software](#)

All times are GMT -5. The time now is 07:44 AM.