

Heatmap of Top 50 DEGs – Day 10 vs Day 1

DOWN

Condition

Regulation

log2FC



Z-score

Condition

Regulation


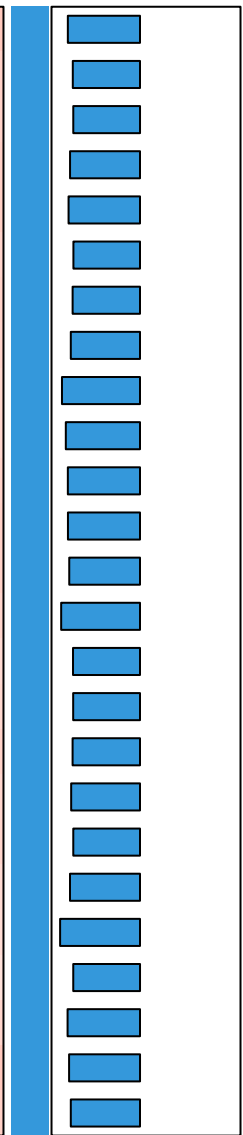


DOWN
UP

UP



Nitab4.5_0000461g0300.1
Nitab4.5_0011416g0010.1
Nitab4.5_0000495g0180.1
Nitab4.5_0002606g0030.1
Nitab4.5_0004559g0010.1
Nitab4.5_0005081g0100.1
Nitab4.5_0002477g0020.1
Nitab4.5_0004637g0030.1
Nitab4.5_0021283g0010.1
Nitab4.5_0002918g0080.1
Nitab4.5_0000707g0240.1
Nitab4.5_0000062g0170.1
Nitab4.5_0000461g0040.1
Nitab4.5_0008232g0020.1
Nitab4.5_0003076g0050.1
Nitab4.5_0006448g0020.1
Nitab4.5_0002139g0020.1
Nitab4.5_0002011g0060.1
Nitab4.5_0000223g0250.1
Nitab4.5_0001891g0100.1
Nitab4.5_0003382g0020.1
Nitab4.5_0000410g0350.1
Nitab4.5_0016299g0010.1
Nitab4.5_0001232g0040.1
Nitab4.5_0006721g0030.1

Nitab4.5_0009648g0020.1
Nitab4.5_0005255g0010.1
Nitab4.5_0005100g0050.1
Nitab4.5_0014015g0010.1
Nitab4.5_0010009g0010.1
Nitab4.5_0009946g0020.1
Nitab4.5_0003893g0030.1
Nitab4.5_0002537g0030.1
Nitab4.5_0007754g0030.1
Nitab4.5_0000500g0190.1
Nitab4.5_0006888g0010.1
Nitab4.5_0001488g0020.1
Nitab4.5_0006895g0010.1
Nitab4.5_0001301g0090.1
Nitab4.5_0000040g0340.1
Nitab4.5_0002066g0110.1
Nitab4.5_0001904g0070.1
Nitab4.5_0002537g0010.1
Nitab4.5_0000032g0010.1
Nitab4.5_0009567g0010.1
Nitab4.5_0000662g0180.1
Nitab4.5_0022765g0010.1
Nitab4.5_0009672g0010.1
Nitab4.5_0000073g0350.1
Nitab4.5_0000278g0010.1



tpm_10d_rep3 tpm_10d_rep2 tpm_10d_rep4 tpm_1d_rep1 tpm_1d_rep3 tpm_1d_rep2 tpm_10d_rep1

-5 0 5 10