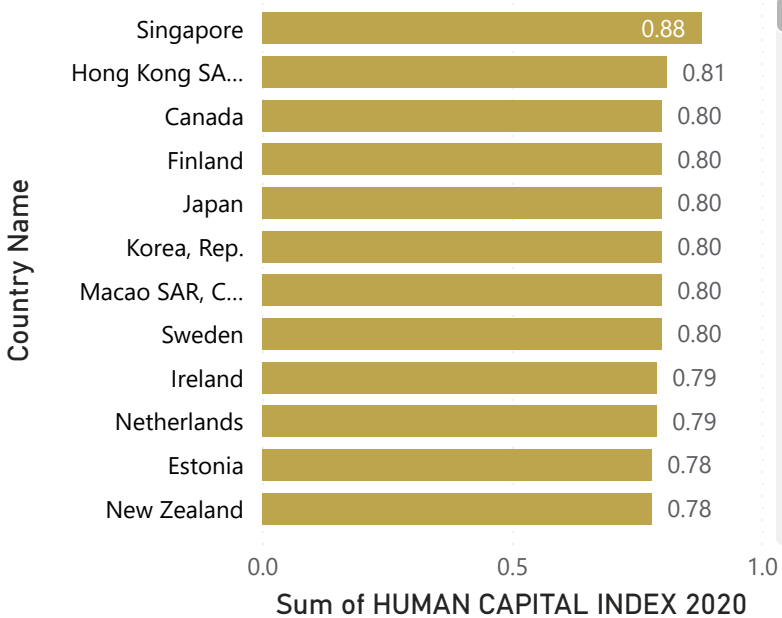
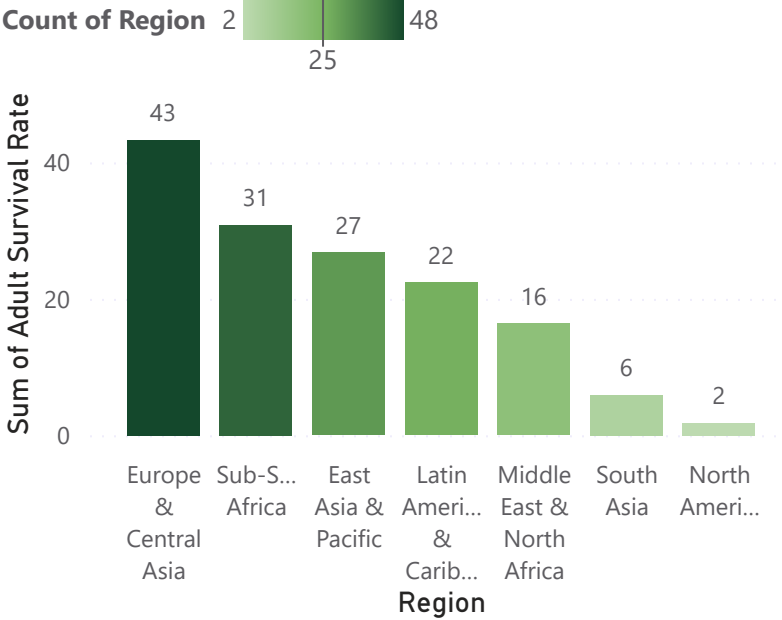


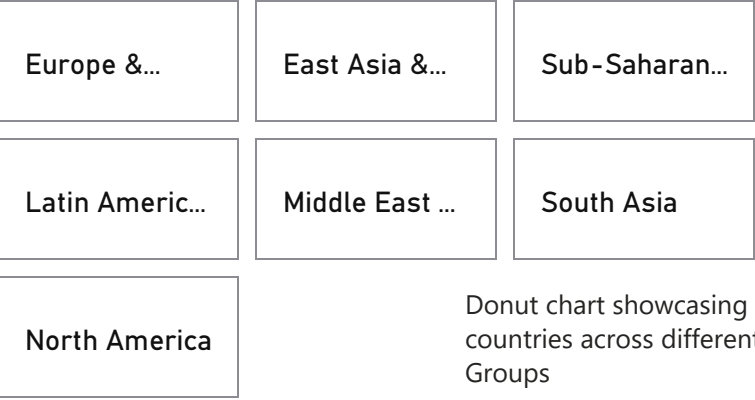
Sum of HUMAN CAPITAL INDEX 2020 by Country Name



Sum of Adult Survival Rate by Region



Sum of HUMAN CAPITAL INDEX 2020 by Region

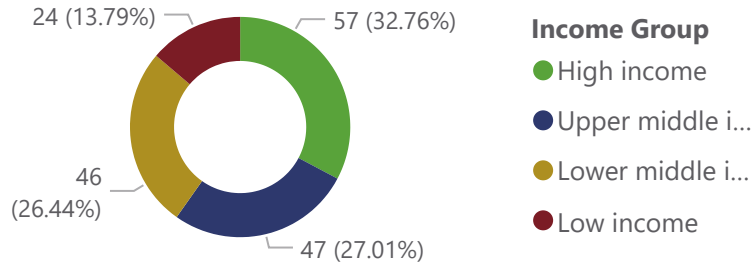


A tree map showing the HCI 2020, by income, & how the ratio of adults surviving.

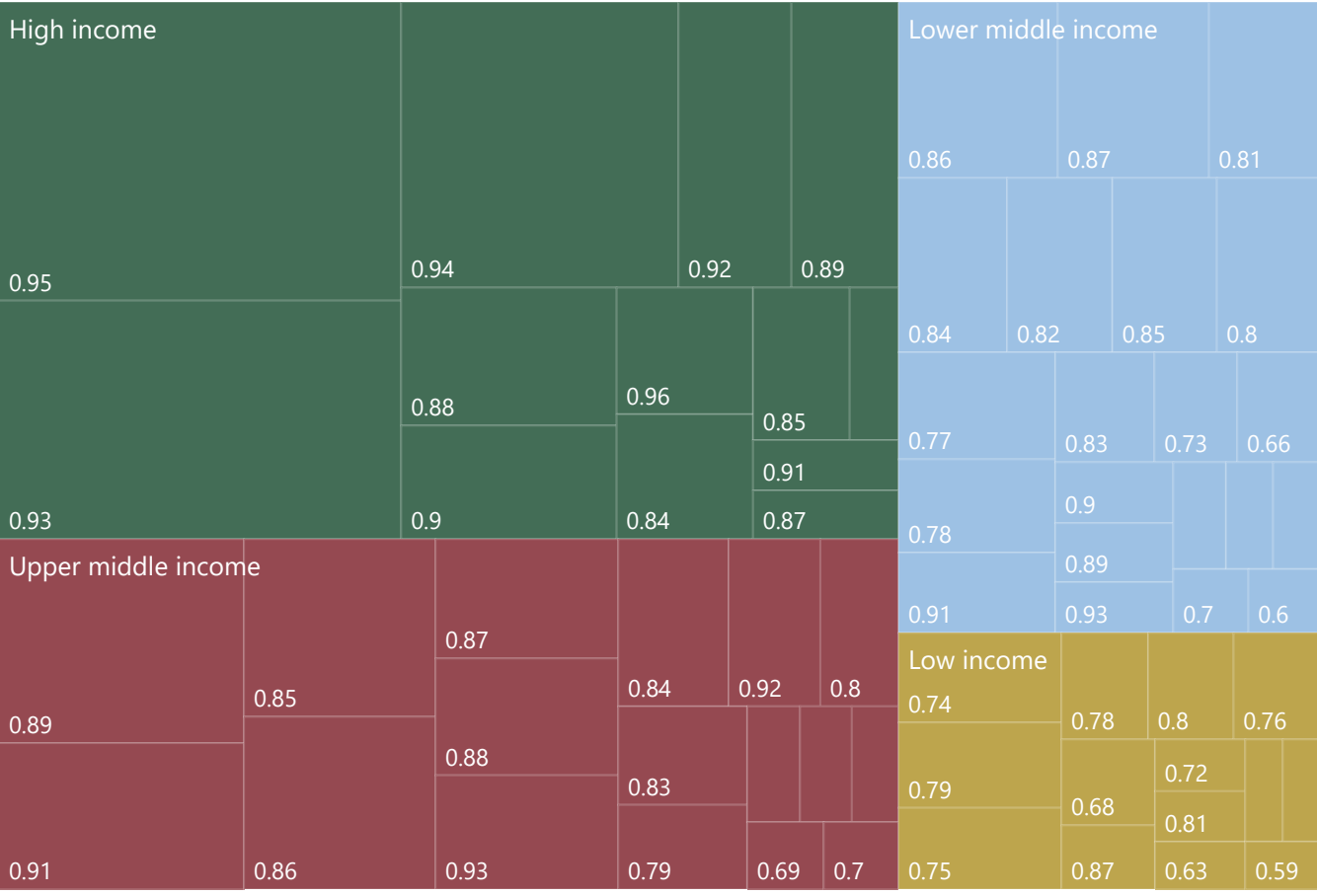
- Country Name
- ☐ Afghanistan
 - ☐ Albania
 - ☐ Algeria
 - ☐ Angola
 - ☐ Antigua and Barbuda
 - ☐ Argentina
 - ☐ Armenia
 - ☐ Australia
 - ☐ Austria
 - ☐ Azerbaijan
 - ☐ Bahrain

Showing the HCI of each country where you can filter out specific regions to show each the Index. UK is highlighted Blue as this is the country I live in.

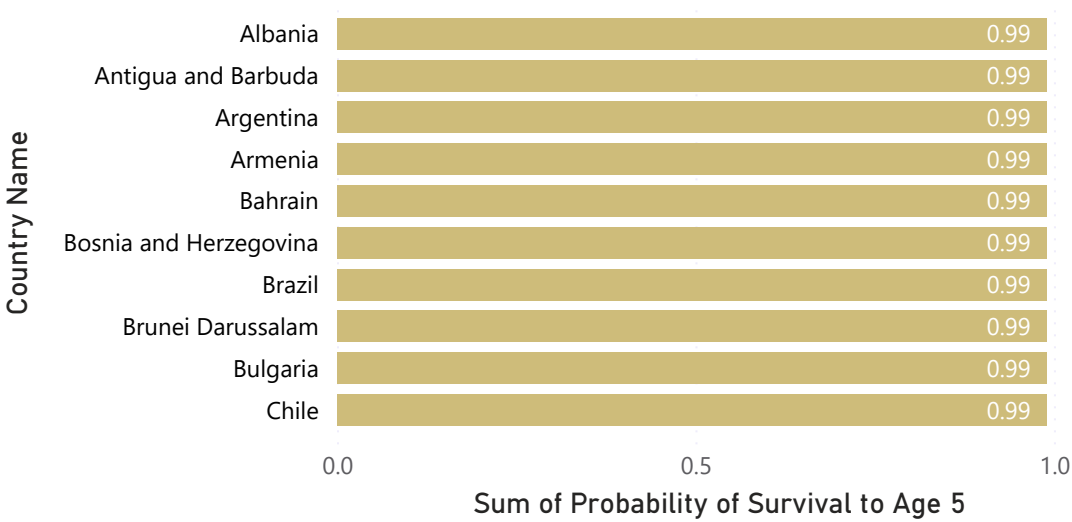
Count of Country Name by Income Group



Sum of HUMAN CAPITAL INDEX 2020 by Income Group and Adult Survival Rate



Sum of Probability of Survival to Age 5 by Country Name



Can filter out which countries is required, for example the UK which has a probability of survival to age 5 as 1.00 while Nigeria is the lowest, 0.88. Unfortunately cannot perform a heatmap due to admin restrictions.

Albania	Europe & Central Asia	0.99
Antigua and Barbuda	Latin America & Caribbean	0.99
Argentina	Latin America & Caribbean	0.99
Armenia	Europe & Central Asia	0.99
Bahrain	Middle East & North Africa	0.99
Bosnia and Herzegovina	Europe & Central Asia	0.99
Brazil	Latin America & Caribbean	0.99
Brunei Darussalam	East Asia & Pacific	0.99
Total		45.54

Sum of Probability of Survival to Age 5 by Region



Probability of Survival to Age 5

0.88	0.89	0.90
0.91	0.92	0.93
0.94	0.95	0.96

A filter showing countries & region that will survive to age 5