

Filter by City

All

Filter by Room Type

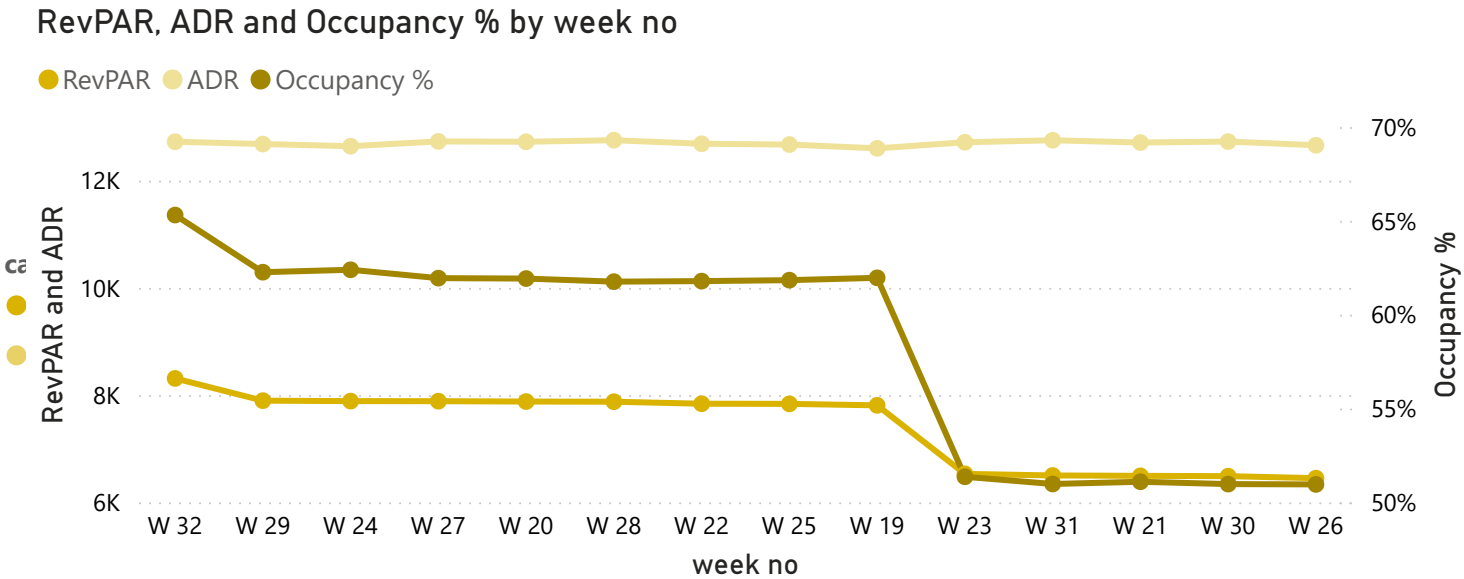
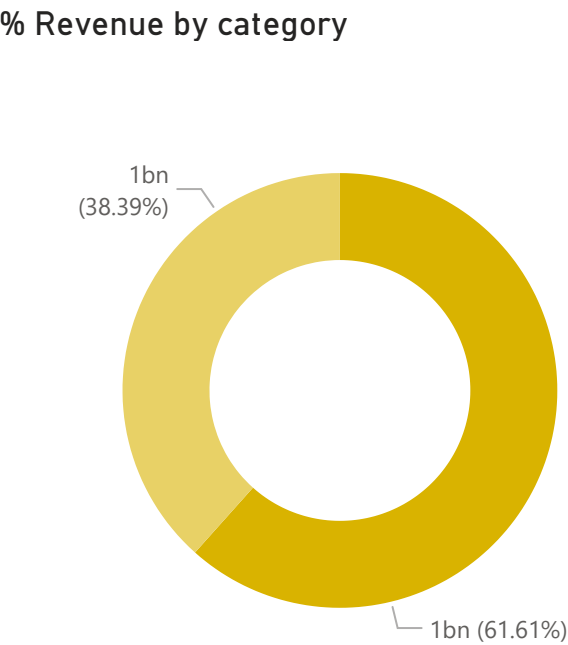
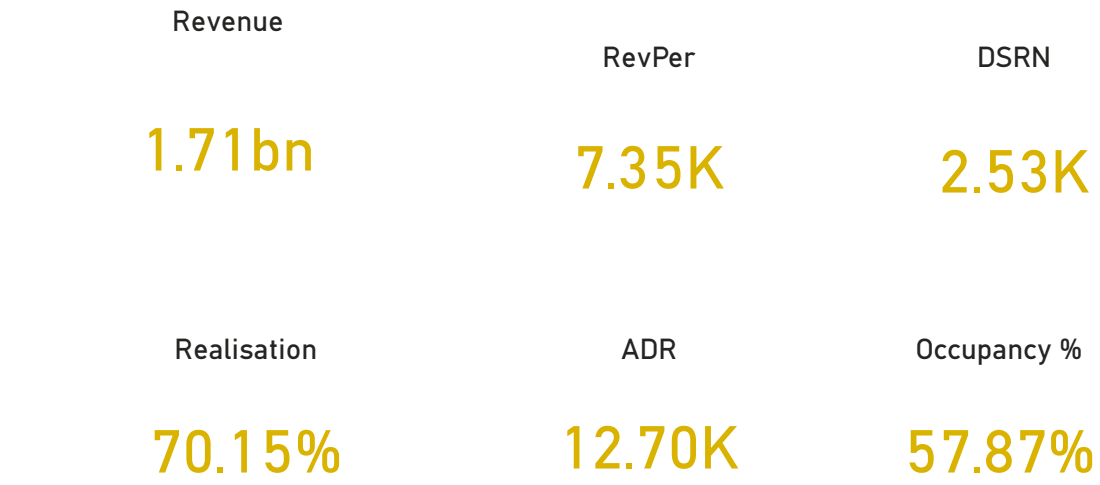
All

mmm yy

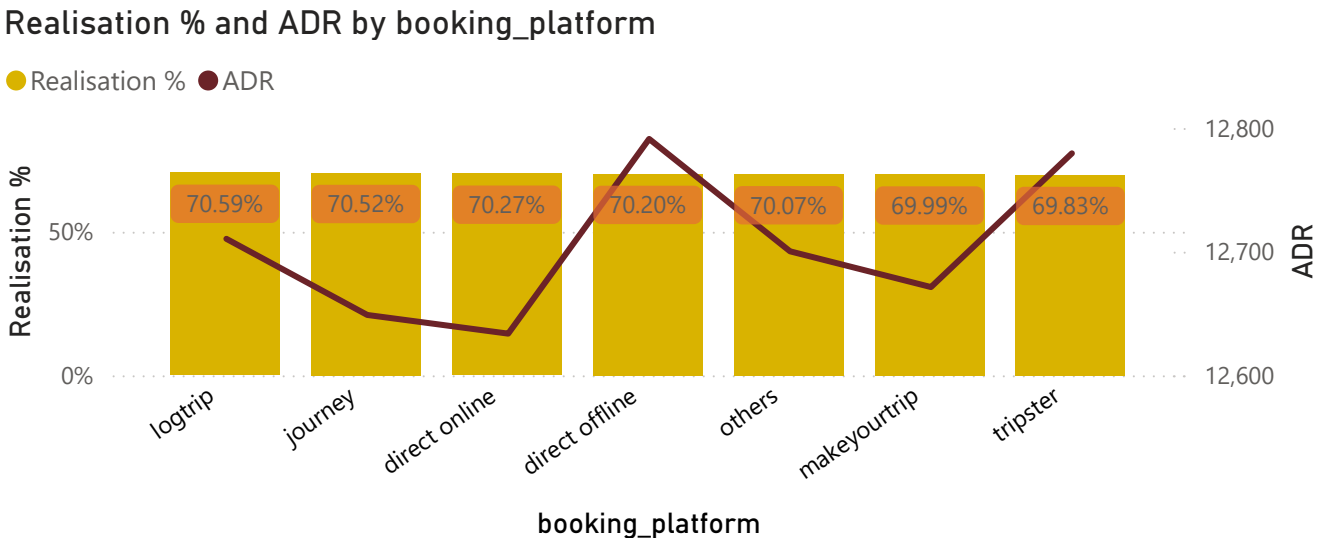
01 May 202201 June 202201 July 2022

week no

W 19W 20W 21W 22W 23W 24W 25W 26W 27W 28W 29W 30W 31W 32



| day_type | RevPAR   | Occupancy % | ADR       | Realisation % |
|----------|----------|-------------|-----------|---------------|
| Weekday  | 7,101.15 | 55.99%      | 12,683.18 | 69.95%        |
| Weekend  | 7,971.63 | 62.64%      | 12,725.49 | 70.59%        |
| Total    | 7,347.15 | 57.87%      | 12,696.12 | 70.15%        |



| property_id | property_name | city      | Revenue | RevPAR | Occupancy % | ADR    | DSRN  | DBRN  | DURN  | Realisation % | Cancellation % | Average Rating |
|-------------|---------------|-----------|---------|--------|-------------|--------|-------|-------|-------|---------------|----------------|----------------|
| 17564       | Atliq Seasons | Mumbai    | 66M     | 7,410  | 44.62%      | 16,606 | 97    | 43    | 31    | 70.59%        | 24.79%         | 2.29           |
| 16563       | Atliq Palace  | Delhi     | 89M     | 8,281  | 66.40%      | 12,472 | 117   | 78    | 54    | 69.99%        | 25.26%         | 4.27           |
| 17563       | Atliq Palace  | Mumbai    | 102M    | 10,609 | 66.23%      | 16,019 | 104   | 69    | 49    | 70.66%        | 24.38%         | 4.29           |
| 18563       | Atliq Palace  | Hyderabad | 45M     | 5,025  | 52.98%      | 9,484  | 97    | 51    | 36    | 69.63%        | 25.95%         | 3.07           |
| 19563       | Atliq Palace  | Bangalore | 69M     | 6,778  | 53.49%      | 12,672 | 110   | 59    | 41    | 69.46%        | 25.35%         | 3.02           |
| 16558       | Atliq Grands  | Delhi     | 36M     | 7,538  | 65.91%      | 11,437 | 52    | 34    | 24    | 70.03%        | 25.06%         | 4.25           |
| 17558       | Atliq Grands  | Mumbai    | 75M     | 7,964  | 53.67%      | 14,839 | 102   | 55    | 38    | 69.92%        | 25.66%         | 3.05           |
| 18558       | Atliq Grands  | Hyderabad | 46M     | 5,524  | 53.45%      | 10,334 | 91    | 49    | 34    | 69.81%        | 24.98%         | 3.07           |
| 19558       | Atliq Grands  | Bangalore | 54M     | 5,536  | 44.40%      | 12,467 | 107   | 48    | 33    | 70.03%        | 24.55%         | 2.36           |
| 16559       | Atliq Exotica | Mumbai    | 118M    | 10,640 | 65.92%      | 16,142 | 121   | 80    | 56    | 70.37%        | 24.61%         | 4.32           |
| 17559       | Atliq Exotica | Mumbai    | 94M     | 10,116 | 66.10%      | 15,304 | 101   | 67    | 47    | 70.81%        | 24.01%         | 4.32           |
| 18559       | Atliq Exotica | Hyderabad | 48M     | 4,063  | 44.63%      | 9,103  | 128   | 57    | 40    | 70.61%        | 24.35%         | 2.33           |
| 19559       | Atliq Exotica | Bangalore | 60M     | 6,868  | 53.83%      | 12,757 | 95    | 51    | 36    | 70.84%        | 24.48%         | 3.05           |
| 16560       | Atliq City    | Delhi     | 55M     | 6,285  | 53.70%      | 11,705 | 95    | 51    | 36    | 71.13%        | 24.12%         | 3.01           |
| 17560       | Atliq City    | Mumbai    | 88M     | 7,776  | 53.14%      | 14,634 | 123   | 65    | 45    | 69.55%        | 25.06%         | 3.04           |
| 18560       | Atliq City    | Hyderabad | 61M     | 6,084  | 66.19%      | 9,191  | 109   | 72    | 51    | 70.99%        | 24.03%         | 4.26           |
| Total       |               |           | 1709M   | 7,347  | 57.87%      | 12,696 | 2,528 | 1,463 | 1,026 | 70.15%        | 24.83%         | 3.62           |