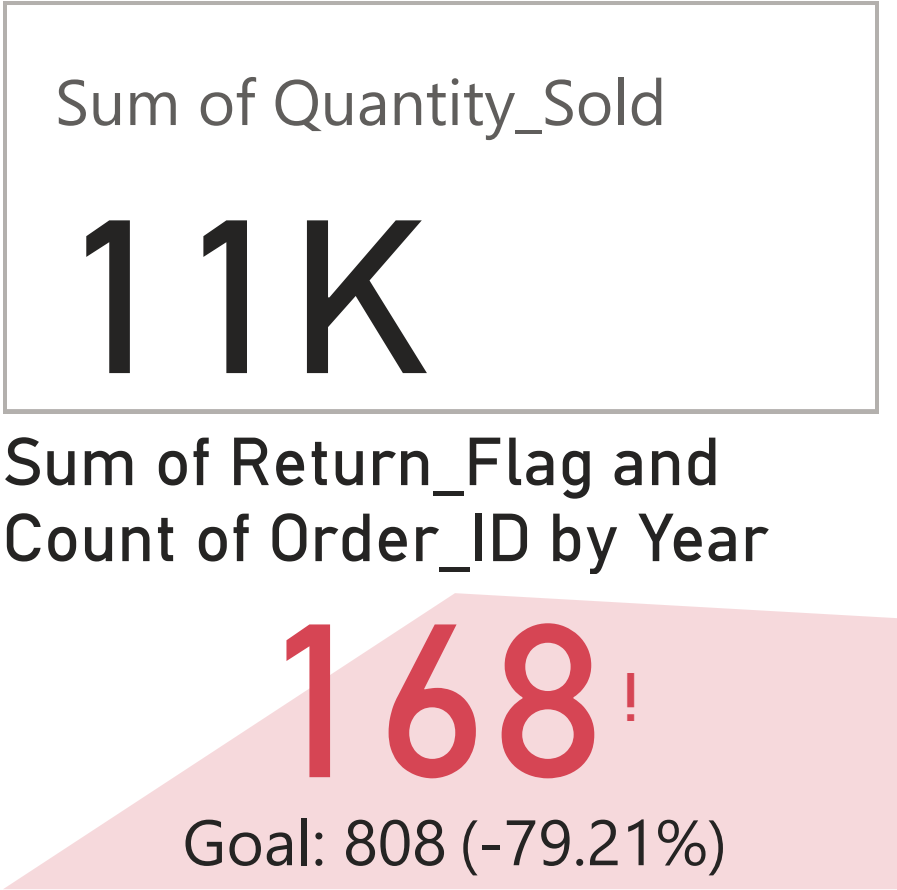


Day_of_Week	Sum of Total_Sales
Friday	382,216.87
Monday	308,972.64
Saturday	390,113.52
Sunday	339,829.50
Total	2,594,559.89

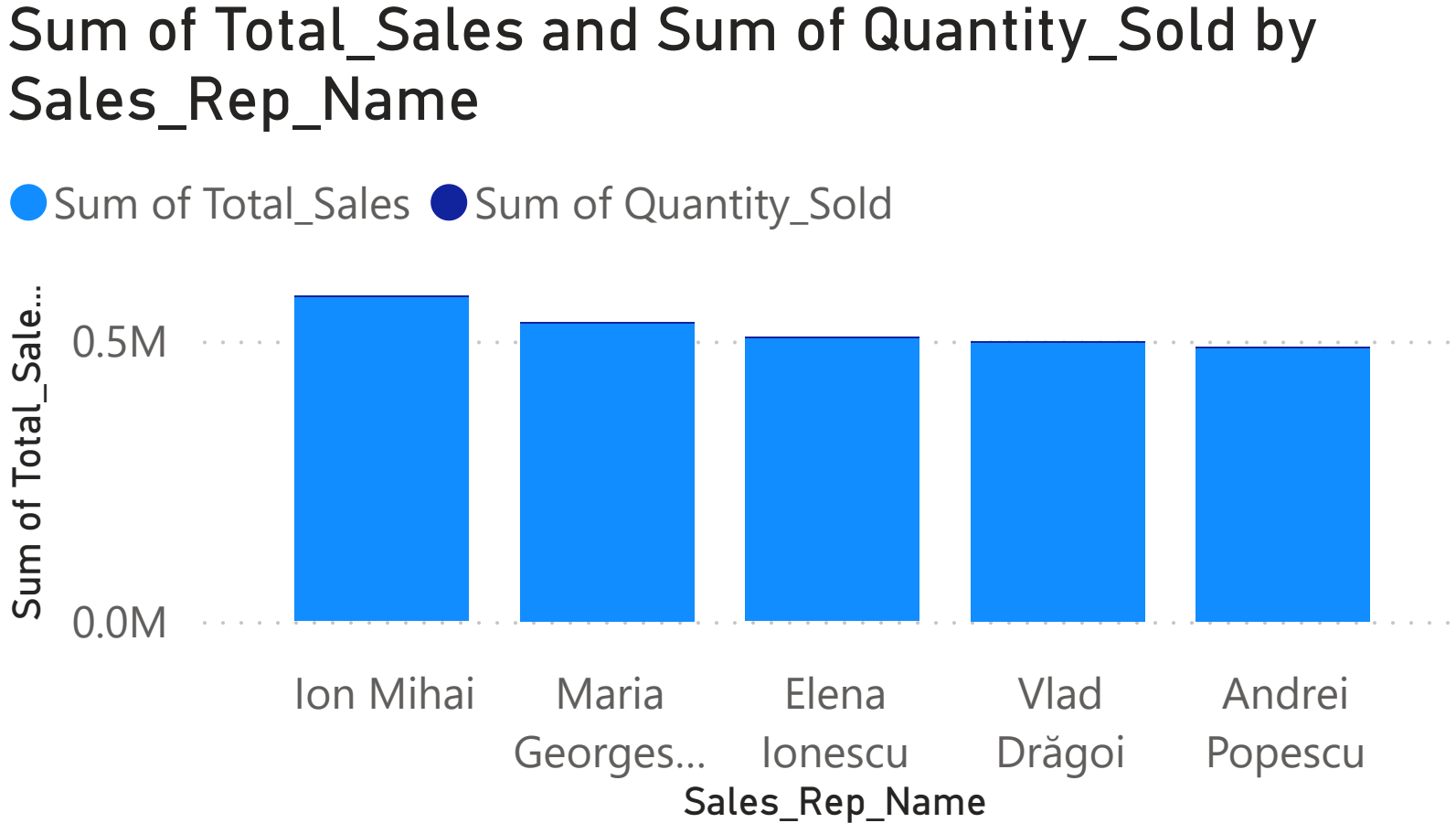


Product_Name	Sum of Total_Sales
Air Fryer	553,454.97
Sneakers	521,614.19
Total	2,594,559.89

Region_Name	Sum of Total_Sales
Iași	538,904.19
Bucharest	529,320.38
Total	2,594,559.89

Customer_Name	Sum of Total_Sales
Adela Pavel	2,594,559.89
Adriana Popescu	2,594,559.89
Total	2,594,559.89

Time of Day	Sum of Total_Sales
Night	855,016.84
Afternoon	663,304.05
Morning	657,422.43
Evening	418,816.56
Total	2,594,559.89



Time of Day

☐ Afternoon

☐ Evening

☐ Morning

☐ Night

Region_Name

☐ Brașov

☐ Bucharest

☐ Cluj-Napoca

☐ Iași

Product_Category

☐ Books

☐ Fashion

☐ Fitness

☐ Home & Kitc...

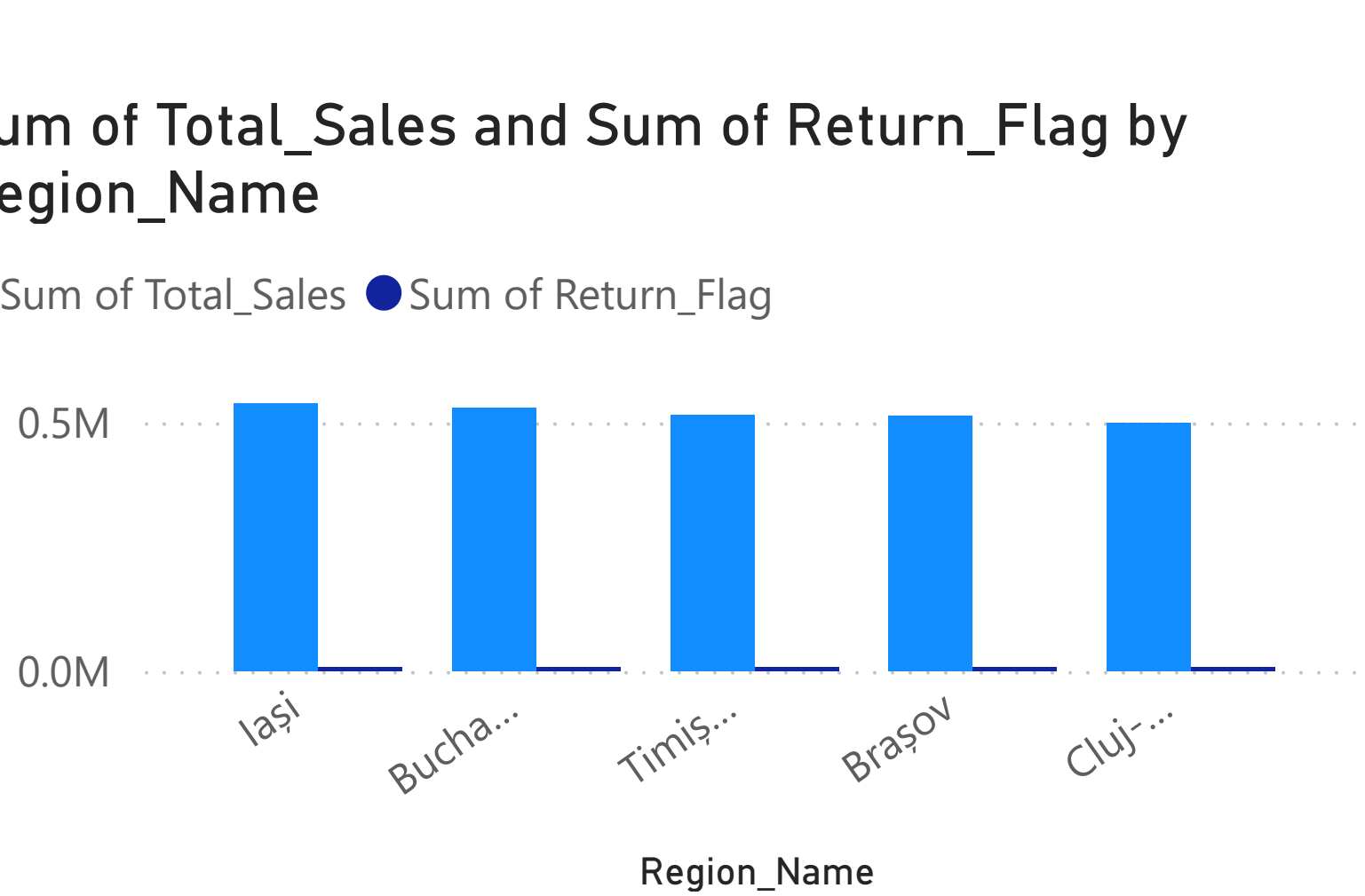
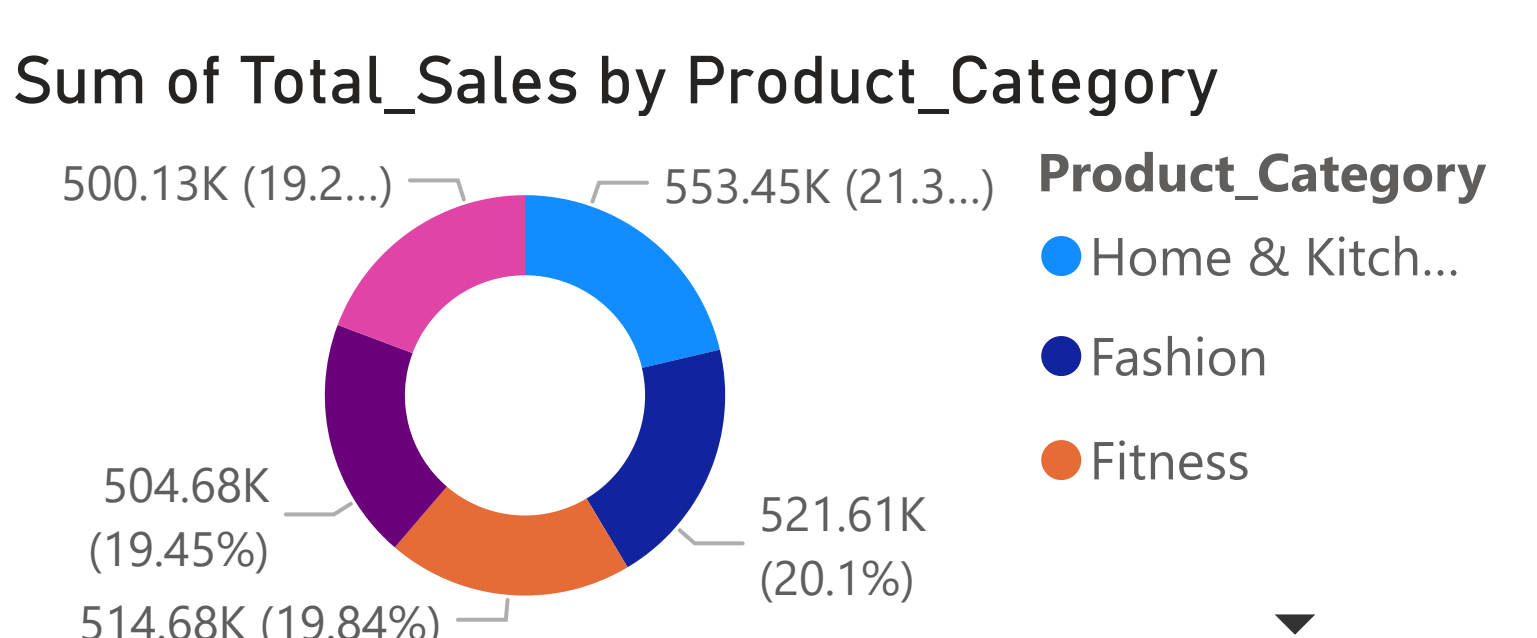
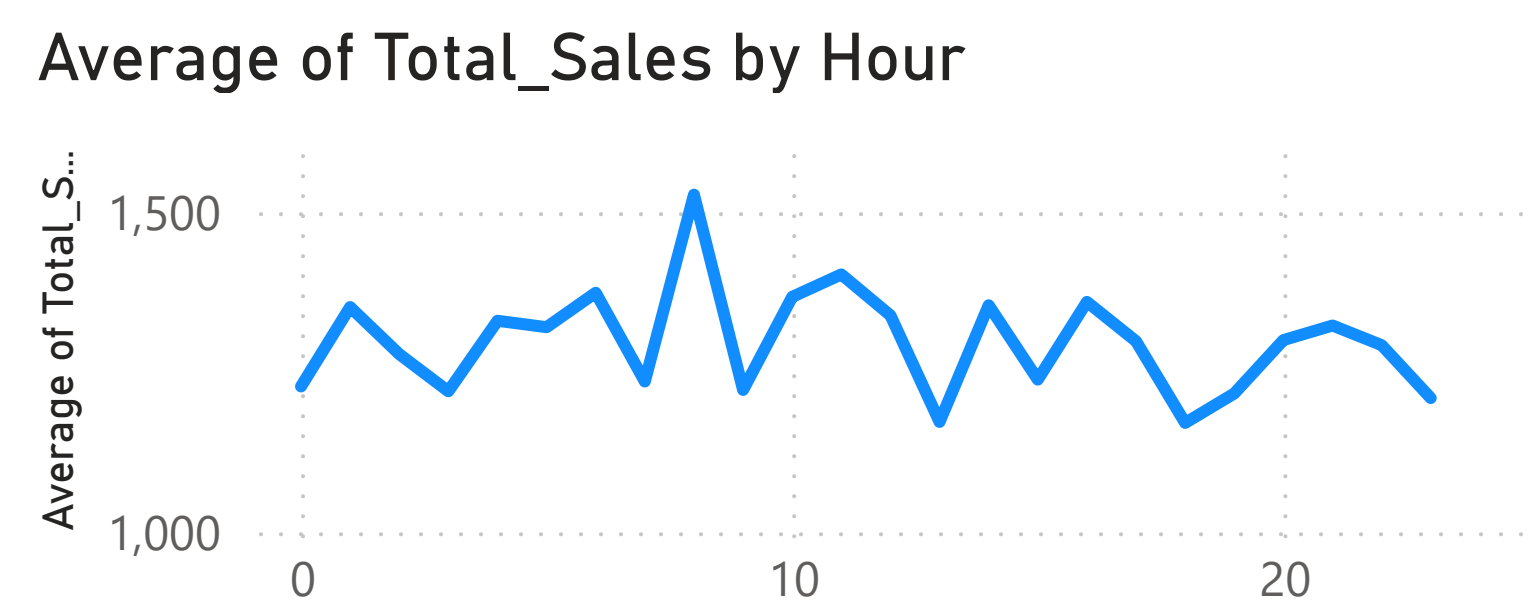
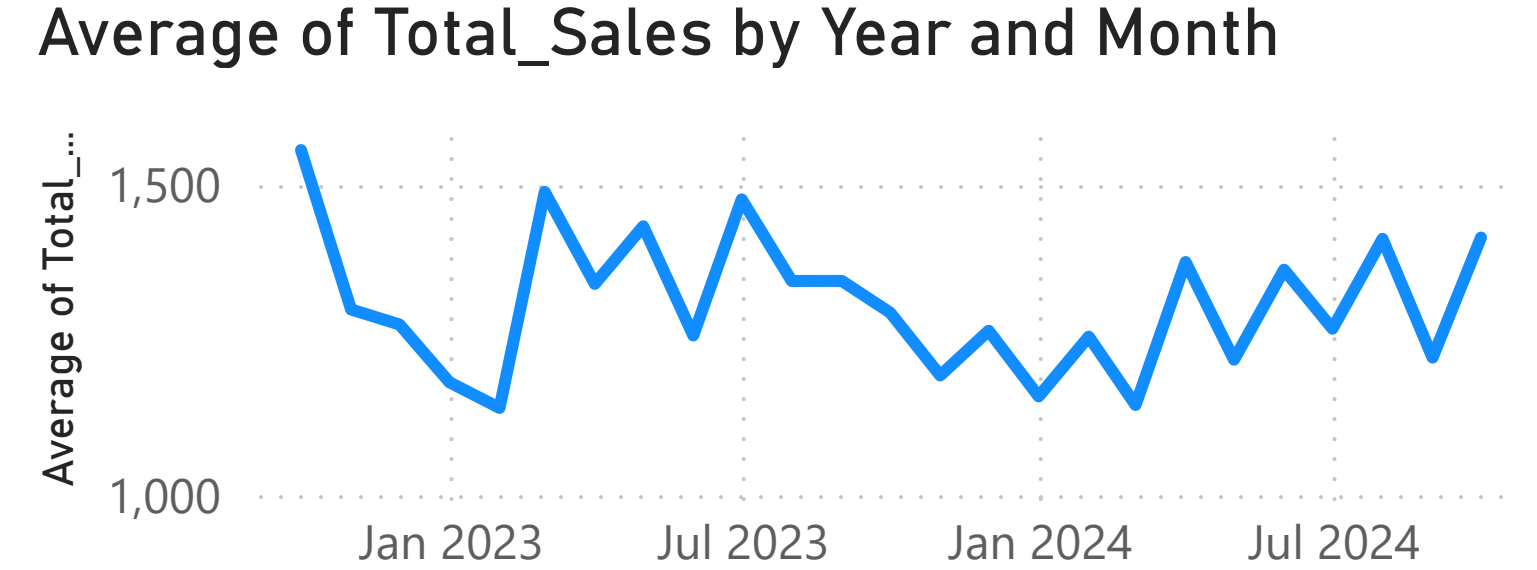
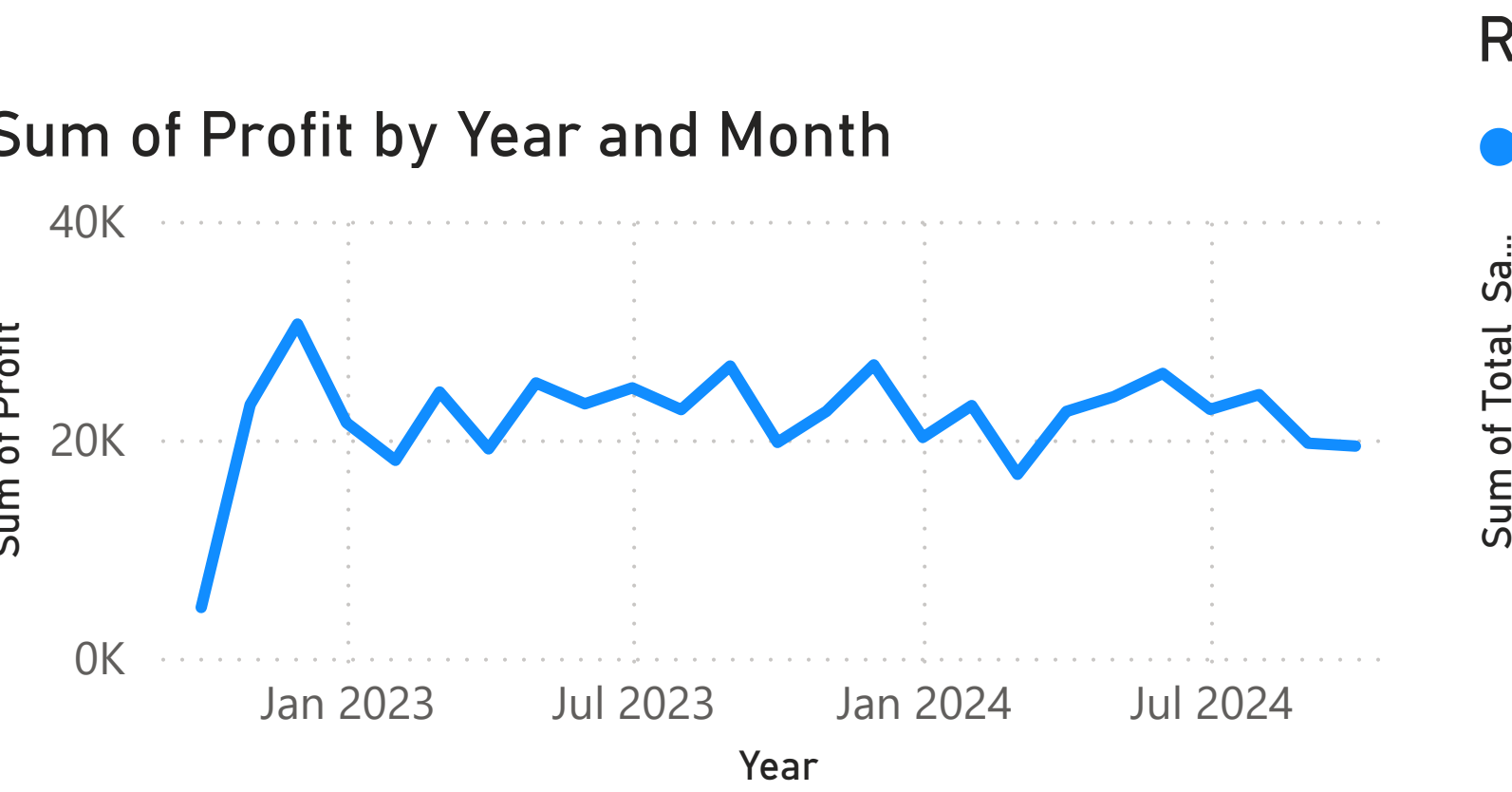
Sales_Rep_Name

☐ Andrei Popes...

☐ Elena Ionescu

☐ Ion Mihai

☐ Maria Georg...



Year	Sum of Total_Sales	VAR __PreviousMonthSales	Total_Sales MoM%	Total_Sales YoY%	Average Order Size	Sum of Profit
☐ 2023	1,291,380.57	1,305,127.11	-0.01	383.53%	240.88	274,667.79
December	125,243.64	107,367.05	0.17	-9.89%	234.54	26,813.59
September	125,126.24	104,936.43	0.19		239.25	26,707.83
May	113,251.88	99,205.68	0.14		252.79	25,161.36
July	104,860.95	111,909.48	-0.06		266.14	24,708.47
March	113,163.45	87,826.77	0.29		256.61	24,331.04
June	111,909.48	113,251.88	-0.01		247.04	23,246.64
August	104,936.43	104,860.95	0.00		239.58	22,715.33
November	107,367.05	94,481.16	0.14	-0.45%	229.91	22,561.65
January	104,007.85	138,990.18	-0.25		230.62	21,516.47
October	94,481.16	125,126.24	-0.24	366.94%	219.21	19,711.61
April	99,205.68	113,163.45	-0.12		261.76	19,122.37
February	87,826.77	104,007.86	-0.16		218.47	18,071.43
☐ 2024	1,036,105.40	1,161,349.03	-0.11	-19.77%	234.94	218,383.36
June	125,447.21	115,740.75	0.08	12.10%	238.49	26,033.14
August	115,886.97	105,273.77	0.10	10.44%	240.93	24,091.30
May	115,740.75	103,189.52	0.12	2.20%	230.10	23,903.52
Total	2,594,559.89	2,594,559.89	0.00	66.48%	239.75	551,366.65

Time of Day	Sum of Total_Sales	Sum of Profit
Afternoon	663,304.05	143,248.24
Evening	418,816.56	90,512.38
Morning	657,422.43	138,235.68
Night	855,016.84	179,370.36
Total	2,594,559.89	551,366.65

Sum of Total_Sales by Time of Day

