

# **The Global Terrorism Report**

## **Objectives:**

- Prepare a comprehensive report detailing the findings from the analysis.
- Include visualizations with clear explanations.
- Discuss the insights derived from the data and any limitations or challenges faced during the analysis

---

## **Data Source:**

[https://drive.google.com/drive/folders/1KxVUhXePXaQBzBz9kMHEMI3lCjt3C-4P?usp=drive\\_link](https://drive.google.com/drive/folders/1KxVUhXePXaQBzBz9kMHEMI3lCjt3C-4P?usp=drive_link)

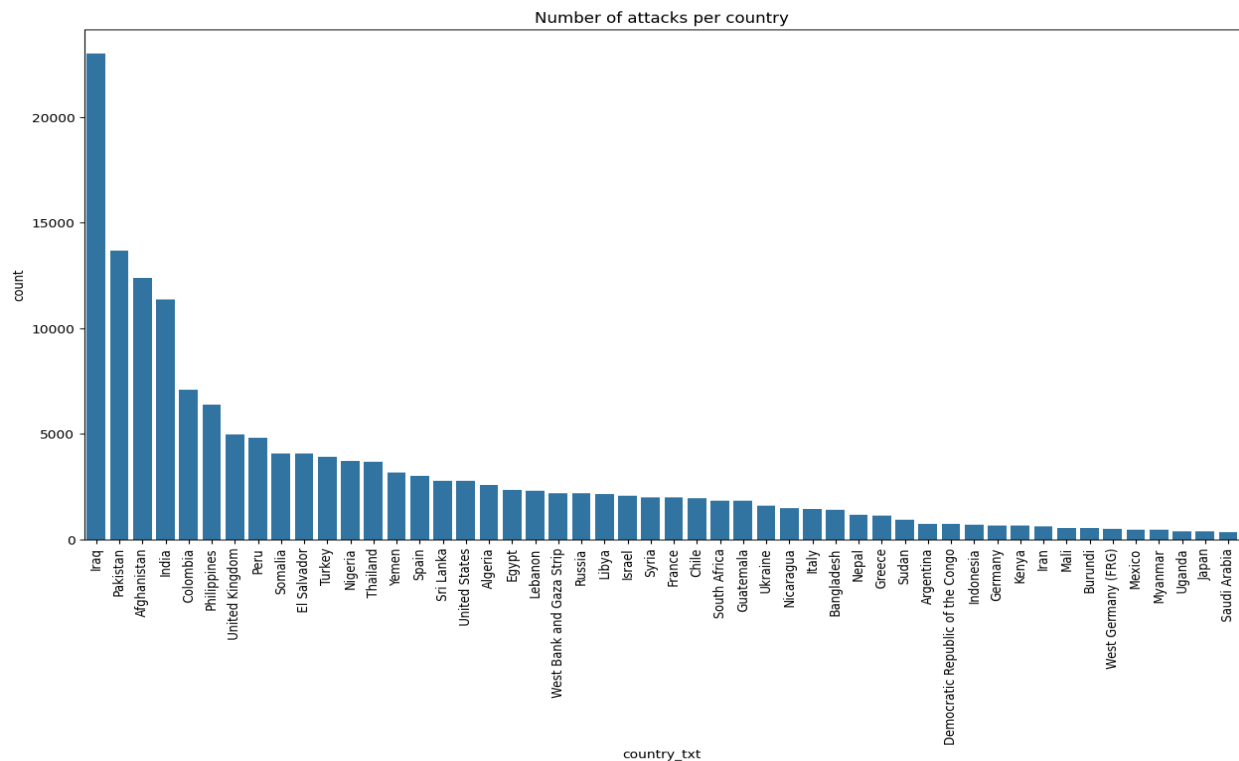
---

## From The Analysis I found that:

### Top Affected Countries:

Iraq is the most affected country by the terrorist attacks with about 27% of the attacks through years.

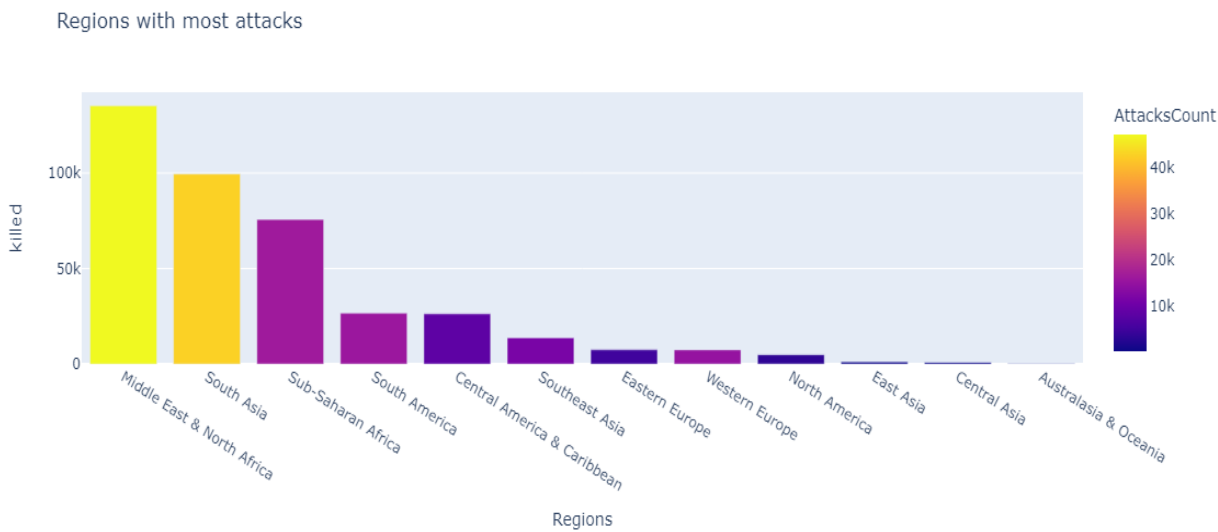
<i>Country</i>	<i>Number of Attacks</i>	<i>Percentage (%)</i>
<i>Iraq</i>	23,001	27.06
<i>Pakistan</i>	13,680	16.09
<i>Afghanistan</i>	12,393	14.57
<i>India</i>	11,386	13.40
<i>Colombia</i>	7,098	8.34



Top Affected Regions:

Middle East & North Africa is the most affected region by the terrorist attacks with about 30% of the attacks through years.

Region	Number of Attacks	Percentage (%)
Middle East & North Africa	50474	30.18
South Asia	43176	25.82
South America	15867	9.49
Western Europe	15041	8.99

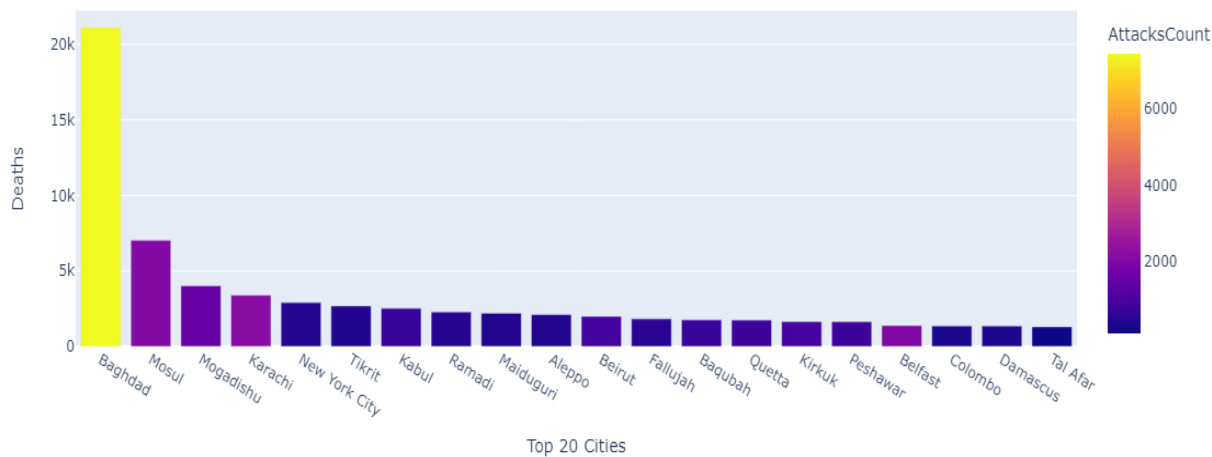


Top Affected Cities:

Baghdad is the most targeted city in the world as about 4.5 of the terrorist attacks are in it.

City	Number of Attacks	Percentage (%)
Baghdad	7,452	4.46
Karachi	2,178	1.30
Mosul	2,069	1.24
Belfast	2,015	1.20
Lima	1,746	1.04

Cities with most attacks



## Top Targets of Terrorists:

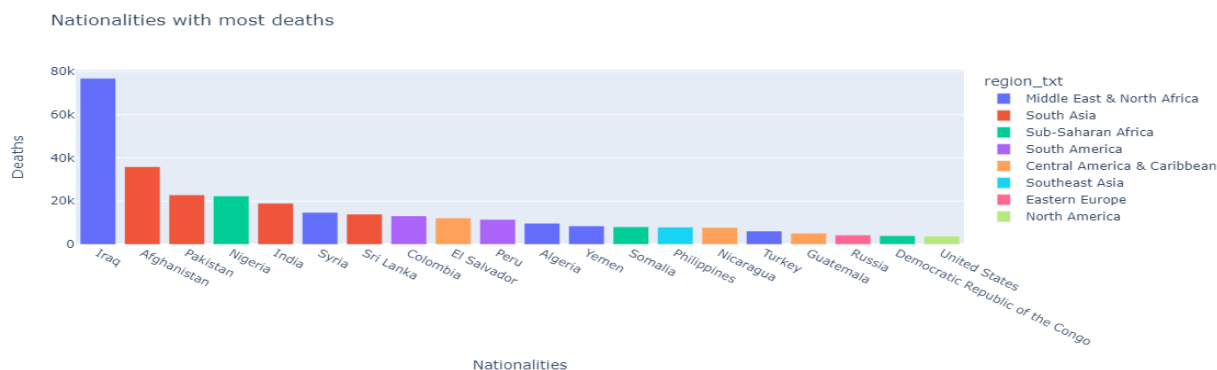
Private Citizens & Property are the most targets by terrorisms with 34% of the attacks comes before the Military personnel.

<i>Target Type</i>	<i>Number of Attacks</i>	<i>Percentage (%)</i>
<i>Private Citizens &amp; Property</i>	135,271	33.87
<i>Military</i>	100,599	25.19
<i>Police</i>	52,804	13.22
<i>Government (General)</i>	25,915	6.49
<i>Business</i>	23,899	5.98

## Top Targets Nationalities:

Iraqi People are the most targeted nationality with 20% that died because of the terrorist attacks.

<i>Nationality</i>	<i>Number of Fatalities</i>	<i>Percentage (%)</i>
<i>Iraq</i>	<b>78,484</b>	<b>19.65</b>
<i>Afghanistan</i>	<b>35,913</b>	<b>8.99</b>
<i>Pakistan</i>	<b>22,943</b>	<b>5.74</b>
<i>Nigeria</i>	<b>22,400</b>	<b>5.61</b>
<i>India</i>	<b>19,424</b>	<b>4.86</b>



### Top Dangerous Gangs/Terrorist Groups:

Islamic state of Iraq and Levant are the most dangerous group with Taliban and Boko Haram.

<i>Terrorist Organization</i>	<i>Number of Kills</i>	<i>Percentage (%)</i>
<i>Islamic State of Iraq and the Levant (ISIL)</i>	<b>38,667</b>	<b>9.68</b>
<i>Taliban</i>	<b>29,398</b>	<b>7.36</b>
<i>Boko Haram</i>	<b>20,256</b>	<b>5.07</b>
<i>Liberation Tigers of Tamil Eelam (LTTE)</i>	<b>10,591</b>	<b>2.65</b>

### Top Chosen Weapons:

Most people killed in the terrorist attacks are killed with Explosives (44%) and Firearms (41.33%).

<i>Weapon Type</i>	<i>Number of Kills</i>	<i>Percentage (%)</i>
<i>Explosives</i>	<b>173,209</b>	<b>43.37</b>
<i>Firearms</i>	<b>165,076</b>	<b>41.33</b>
<i>Melee</i>	<b>9,693</b>	<b>2.43</b>
<i>Incendiary</i>	<b>5,809</b>	<b>1.45</b>

### Top Chosen Types of Attacks:

<i>Attack Type</i>	<i>Number of Attacks</i>	<i>Number of Kills</i>
<i>Armed Assault</i>	<b>39,767</b>	<b>149,938</b>
<i>Assassination</i>	<b>18,409</b>	<b>23,604</b>
<i>Bombing/Explosion</i>	<b>80,435</b>	<b>156,528</b>
<i>Hostage Taking (Kidnapping)</i>	<b>10,492</b>	<b>25,669</b>