

Students Performance Analysis

Author : Mostafa Abdelbadie
Linkedin : <https://www.linkedin.com/in/mostafa-abdelbadie>

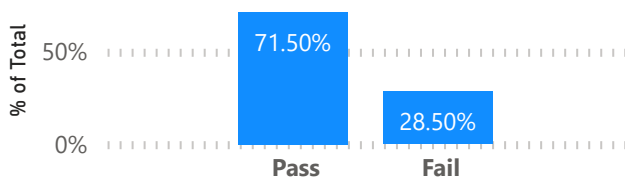
Total Number Of Students

1000

Average Total Score Of Students

203.31

Percentage of Passed/Failed Students



Student ID

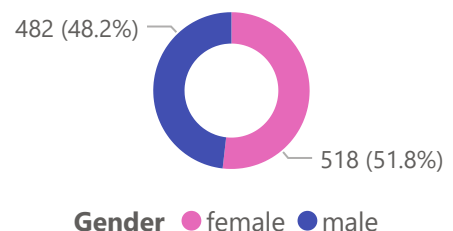
Students Parental Education level

associate's degree	high school	some college
bachelor's degree	master's degree	some high school

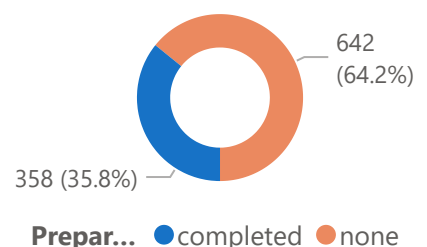
Students By Group

group A	group D
group B	group E
group C	

Students By Gender



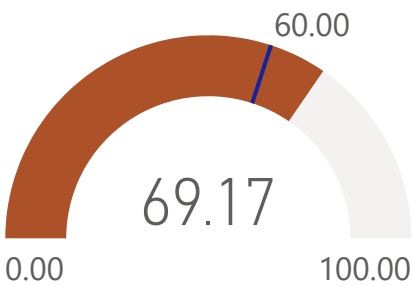
Preperation Course



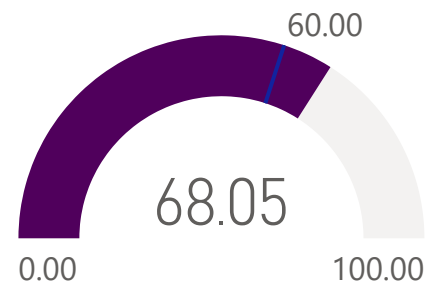
Lunch Type

free/reduced
standard

Average Reading Score



Average Writing Score



Average Math Score

