



Data Analytics

supermarket_sales - Shee...

Search

Tables

- Branch
- City
- Customer type
- Date
- Gender
- Invoice ID
- Payment
- Product line
- Time
- Measure Names

- Cogs
- Gross Income
- Gross Margin Percentage
- Quantity
- Rating
- Tax 5%
- Total
- Unit price
- Latitude (generated)
- Longitude (generated)
- supermarket_sales - Shee...
- Measure Values

Pages

Columns

Rows

Filters

Marks

Automatic

Color Size Text

Detail Tooltip

Columns

Rows

Product line Gender City

Text table

			Time							
Product line	Gender	City	10	11	12	13	14	15	16	17
Electronic accessories	Female	Mandalay	Abc	Abc	Abc	Abc	Abc	Abc		
		Naypyitaw	Abc	Abc	Abc	Abc	Abc	Abc		Abc
		Yangon	Abc	Abc	Abc	Abc	Abc	Abc	Abc	Abc
Fashion accessories	Male	Mandalay	Abc	Abc	Abc	Abc	Abc	Abc	Abc	Abc
		Naypyitaw	Abc	Abc	Abc	Abc	Abc	Abc	Abc	Abc
		Yangon	Abc	Abc	Abc	Abc	Abc	Abc	Abc	Abc
Food and beverages	Female	Mandalay	Abc	Abc	Abc	Abc	Abc	Abc	Abc	Abc
		Naypyitaw	Abc	Abc	Abc	Abc	Abc	Abc	Abc	Abc
		Yangon	Abc	Abc	Abc	Abc	Abc	Abc	Abc	Abc
Health and beauty	Male	Mandalay	Abc	Abc	Abc	Abc	Abc	Abc	Abc	Abc
		Naypyitaw	Abc	Abc	Abc	Abc	Abc	Abc	Abc	Abc
		Yangon	Abc	Abc	Abc	Abc	Abc	Abc	Abc	Abc
Home and lifestyle	Female	Mandalay	Abc	Abc	Abc	Abc	Abc	Abc	Abc	Abc
		Naypyitaw	Abc	Abc	Abc	Abc	Abc	Abc	Abc	Abc
		Yangon	Abc	Abc	Abc	Abc	Abc	Abc	Abc	Abc
Sports and travel	Male	Mandalay	Abc	Abc	Abc	Abc	Abc	Abc	Abc	Abc
		Naypyitaw	Abc	Abc	Abc	Abc	Abc	Abc	Abc	Abc
		Yangon	Abc	Abc	Abc	Abc	Abc	Abc	Abc	Abc

Show Me

For symbol maps try

1 geo Dimension

0 or more Dimensions

0 to 2 Measures

May use spatial measure in place of geo dimension

Data Source Donut chart Area chart Waterfall chart Wordcloud Funnelchart Text table

357 marks 36 rows by 11 columns

Data Analytics

supermarket_sales - Shee...

Search

Tables

- Branch
- City
- Customer type
- Date
- Gender
- Invoice ID
- Payment
- Product line
- Time
- Measure Names
- Cogs
- Gross Income
- Gross Margin Percentage
- Quantity
- Rating
- Tax 5%
- Total
- Unit price
- Latitude (generated)
- Longitude (generated)
- supermarket_sales - Shee...
- Measure Values

Pages

Filters

Marks

All

AGG(AVG(O))

Pie

Color Size Label

Angle Detail Tooltip

Payment

SUM(Total)

SUM(Total)

Gender

SUM(Total)

AGG(AVG(O))

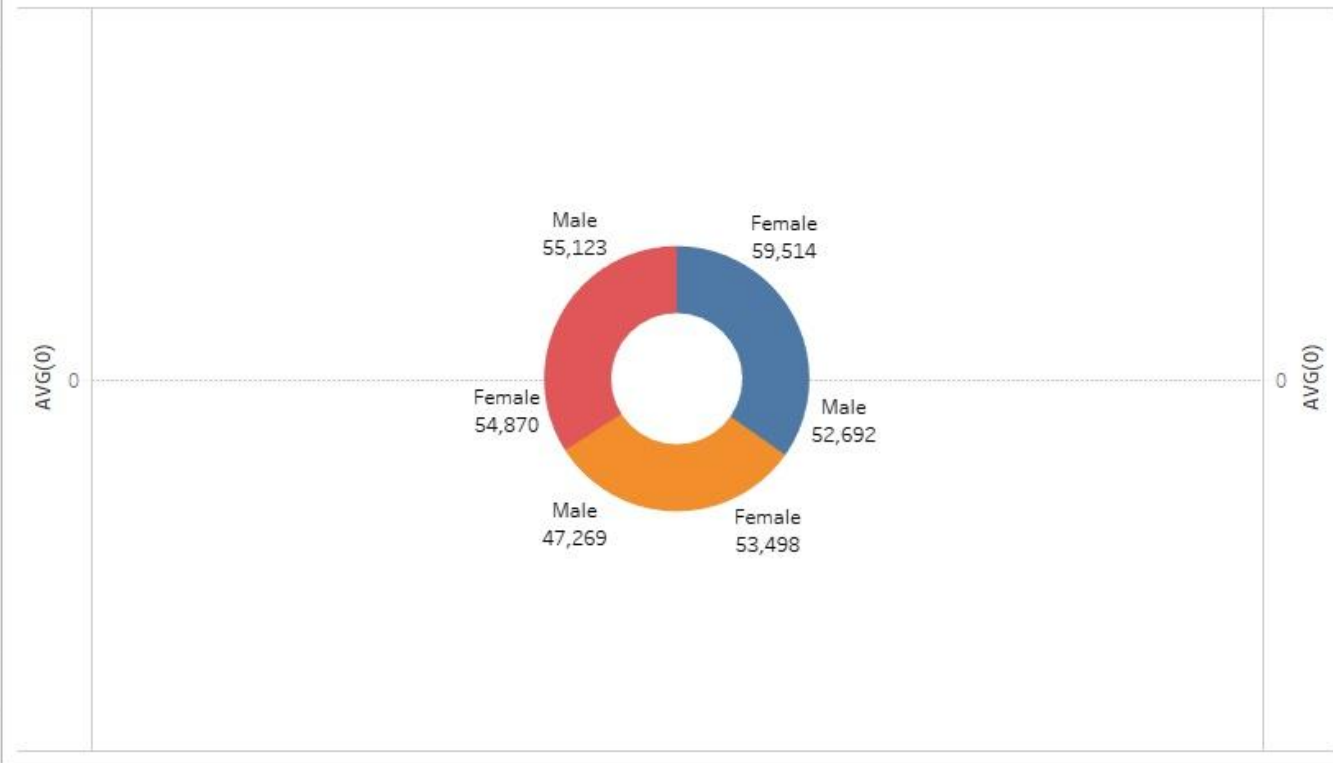
Columns

Rows

AGG(AVG(O))

AGG(AVG(O))

Donut chart



SUM(Total)

322,967

Payment

- Cash
- Credit card
- Ewallet

Data Source

Donut chart

Area chart

Waterfall chart

Wordcloud

Funnelchart

Text table

Highlighted table

7 marks 1 row by 1 column SUM of AGG(AVG(O)): 0

Branch
City
Customer type
Date
Gender
Invoice ID
Payment
Product line
Time
Measure Names
Cogs
Gross Income
Gross Margin Percentage
Quantity
Rating
Tax 5%
Total
Unit price
Latitude (generated)
Longitude (generated)
supermarket_sales - Shee...
Measure Values

Filters

Marks

Automatic

Color Size Label

Detail Tooltip

Product line

SUM(Cogs)

SUM(Cogs)

Highlighted table

Payment

jedidiah

balu

neeru

Cogs

100K

80K

60K

40K

20K

0K

Cash

Credit card

Ewallet

Product line

- Electronic accessories
- Fashion accessories
- Food and beverages
- Health and beauty
- Home and lifestyle
- Sports and travel

Tables

- Branch
- City
- Customer type
- Date
- Gender
- Invoice ID
- Payment
- Product line
- Time
- Measure Names
- Cogs
- Gross Income
- Gross Margin Percentage
- Quantity
- Rating
- Tax 5%
- Total
- Unit price
- Latitude (generated)
- Longitude (generated)
- supermarket_sales - Shee...
- Measure Values

Pages

Filters

Marks

Automatic

Color Size Label

Detail Tooltip

SUM(Quantity)

SUM(Quantity)

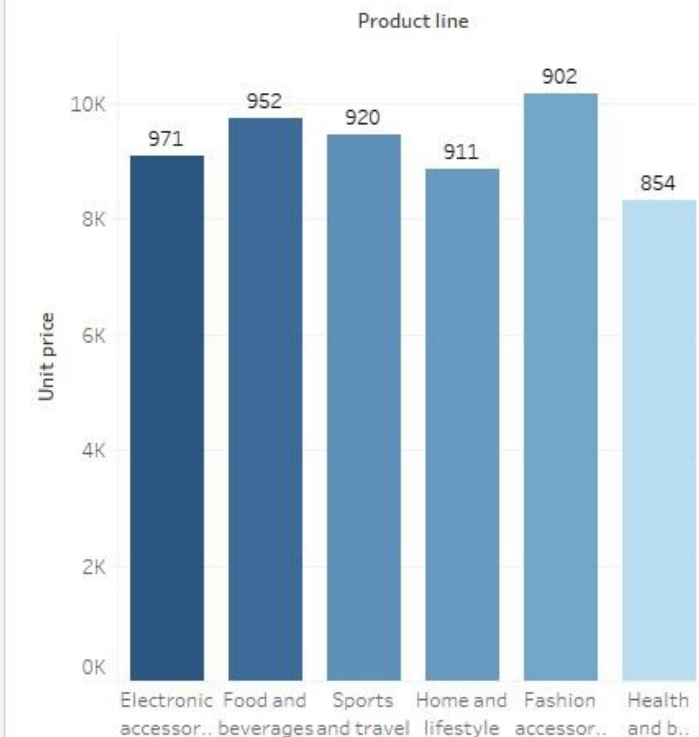
Columns

Product line

Rows

SUM(Unit price)

Waterfall chart



SUM(Quantity)

854 971

Data Analytics

supermarket_sales - She...

Search

Tables

- Branch
- City
- Customer type
- Date
- Gender
- Invoice ID
- Payment
- Product line
- Time
- Measure Names

- Cogs
- Gross Income
- Gross Margin Percentage
- Quantity
- Rating
- Tax 5%
- Total
- Unit price
- Latitude (generated)
- Longitude (generated)
- supermarket_sales - Shee...
- Measure Values

Pages

Columns

Rows

Filters

Marks

Automatic

Color Size Text

Detail Tooltip

Columns

HOUR(Time)

Rows

Product line

Gender

Payment

Text table

			Time											
Product line	Gender	Payment	10	11	12	13	14	15	16	17	18	19	20	
Electronic accessories	Female	Cash	Abc	Abc	Abc	Abc	Abc	Abc	Abc	Abc	Abc	Abc	Abc	
		Credit card	Abc	Abc	Abc	Abc	Abc	Abc	Abc	Abc	Abc	Abc	Abc	
		Ewallet	Abc	Abc	Abc	Abc	Abc	Abc	Abc	Abc	Abc	Abc	Abc	
	Male	Cash	Abc	Abc	Abc	Abc	Abc	Abc	Abc	Abc	Abc	Abc	Abc	
		Credit card	Abc	Abc	Abc	Abc	Abc	Abc	Abc	Abc	Abc	Abc	Abc	
		Ewallet	Abc	Abc	Abc	Abc	Abc	Abc	Abc	Abc	Abc	Abc	Abc	
Fashion accessories	Female	Cash	Abc	Abc	Abc	Abc	Abc	Abc	Abc	Abc	Abc	Abc	Abc	
		Credit card	Abc	Abc	Abc	Abc	Abc	Abc	Abc	Abc	Abc	Abc	Abc	
		Ewallet	Abc	Abc	Abc	Abc	Abc	Abc	Abc	Abc	Abc	Abc	Abc	
	Male	Cash	Abc	Abc	Abc	Abc	Abc	Abc	Abc	Abc	Abc	Abc	Abc	
		Credit card	Abc	Abc	Abc	Abc	Abc	Abc	Abc	Abc	Abc	Abc	Abc	
		Ewallet	Abc	Abc	Abc	Abc	Abc	Abc	Abc	Abc	Abc	Abc	Abc	
Food and beverages	Female	Cash	Abc	Abc	Abc	Abc	Abc	Abc	Abc	Abc	Abc	Abc	Abc	
		Credit card	Abc	Abc	Abc	Abc	Abc	Abc	Abc	Abc	Abc	Abc	Abc	
		Ewallet	Abc	Abc	Abc	Abc	Abc	Abc	Abc	Abc	Abc	Abc	Abc	
	Male	Cash	Abc	Abc	Abc	Abc	Abc	Abc	Abc	Abc	Abc	Abc	Abc	
		Credit card	Abc	Abc	Abc	Abc	Abc	Abc	Abc	Abc	Abc	Abc	Abc	
		Ewallet	Abc	Abc	Abc	Abc	Abc	Abc	Abc	Abc	Abc	Abc	Abc	
Health and beauty	Female	Cash	Abc	Abc	Abc	Abc	Abc	Abc	Abc	Abc	Abc	Abc	Abc	
		Credit card	Abc	Abc	Abc	Abc	Abc	Abc	Abc	Abc	Abc	Abc	Abc	
		Ewallet	Abc	Abc	Abc	Abc	Abc	Abc	Abc	Abc	Abc	Abc	Abc	
	Male	Cash	Abc	Abc	Abc	Abc	Abc	Abc	Abc	Abc	Abc	Abc	Abc	
		Credit card	Abc	Abc	Abc	Abc	Abc	Abc	Abc	Abc	Abc	Abc	Abc	
		Ewallet	Abc	Abc	Abc	Abc	Abc	Abc	Abc	Abc	Abc	Abc	Abc	
Home and lifestyle	Female	Cash	Abc	Abc	Abc	Abc	Abc	Abc	Abc	Abc	Abc	Abc	Abc	
		Credit card	Abc	Abc	Abc	Abc	Abc	Abc	Abc	Abc	Abc	Abc	Abc	
		Ewallet	Abc	Abc	Abc	Abc	Abc	Abc	Abc	Abc	Abc	Abc	Abc	
	Male	Cash	Abc	Abc	Abc	Abc	Abc	Abc	Abc	Abc	Abc	Abc	Abc	
		Credit card	Abc	Abc	Abc	Abc	Abc	Abc	Abc	Abc	Abc	Abc	Abc	
		Ewallet	Abc	Abc	Abc	Abc	Abc	Abc	Abc	Abc	Abc	Abc	Abc	
Sports and travel	Female	Cash	Abc	Abc	Abc	Abc	Abc	Abc	Abc	Abc	Abc	Abc	Abc	
		Credit card	Abc	Abc	Abc	Abc	Abc	Abc	Abc	Abc	Abc	Abc	Abc	
		Ewallet	Abc	Abc	Abc	Abc	Abc	Abc	Abc	Abc	Abc	Abc	Abc	
	Male	Cash	Abc	Abc	Abc	Abc	Abc	Abc	Abc	Abc	Abc	Abc	Abc	
		Credit card	Abc	Abc	Abc	Abc	Abc	Abc	Abc	Abc	Abc	Abc	Abc	
		Ewallet	Abc	Abc	Abc	Abc	Abc	Abc	Abc	Abc	Abc	Abc	Abc	

Funnelchart



SUM(Gross Income)

	7,384.9
	7,600.0
	7,800.0
	7,994.4

Gender

Female
Male

Data Analytics

supermarket_sales - She...

Search

Tables

- Branch
- City
- Customer type
- Date
- Gender
- Invoice ID
- Payment
- Product line
- Time
- Measure Names
- Cogs
- Gross Income
- Gross Margin Percentage
- Quantity
- Rating
- Tax 5%
- Total
- Unit price
- Latitude (generated)
- Longitude (generated)
- supermarket_sales - Shee...
- Measure Values

Pages

Columns

HOUR(Time)

Rows

SUM(Gross Income)

Filters

Marks

Area

Color

Size

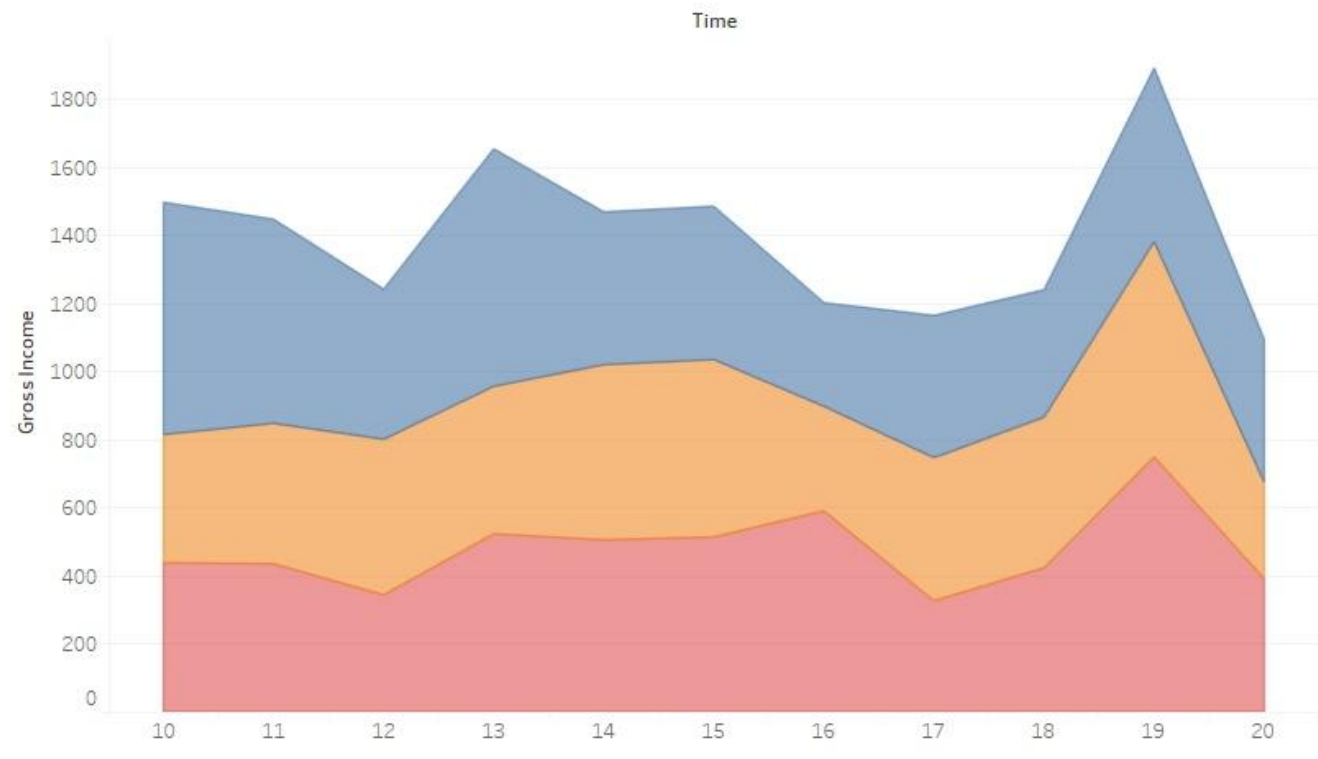
Label

Detail

Tooltip

Payment

Area chart



Payment

- Cash
- Credit card
- Ewallet