

Credit card Transaction Report

week_start_date

All

Average of client_num by
card_category



Revenue

110.6M

Total Interest

15.7M

Amount

89.0M

Count

1.3M

Average of client_num by
IncomeGroup

Med

Low

High

Average of client_num by
gender

F

M

Average of client_num by
qtr

Q4

Q3

Q2

Q1

card_category	Sum of Revenue	Sum of total_trans_amt	Sum of interest_earned
---------------	----------------	------------------------	------------------------

Blue	92278795	73915750	12991775
------	----------	----------	----------

Gold	4908144	4048156	747568
------	---------	---------	--------

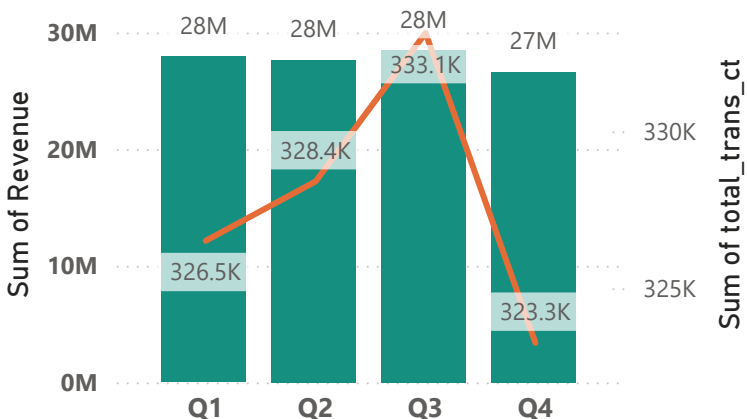
Platinum	2271216	1906628	323258
----------	---------	---------	--------

Silver	11172665	9173492	1624163
--------	----------	---------	---------

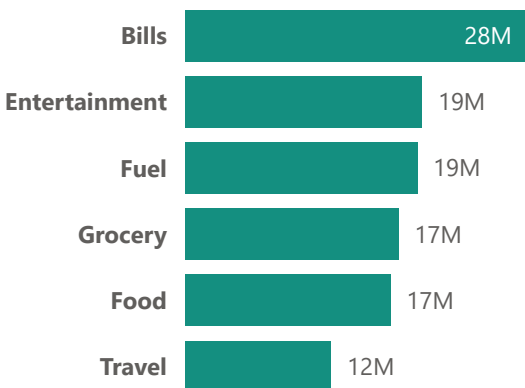
Total	110630820	89044026	15686764
-------	-----------	----------	----------

QTR Revenue and total trans count

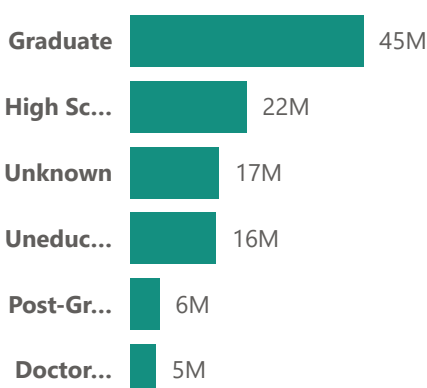
Sum of Revenue Sum of total_trans_ct



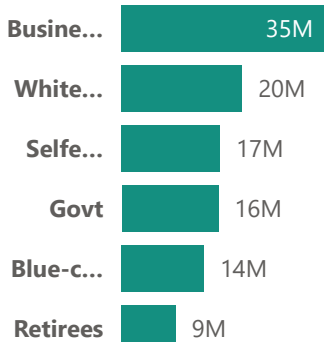
Revenue by Expenditure type



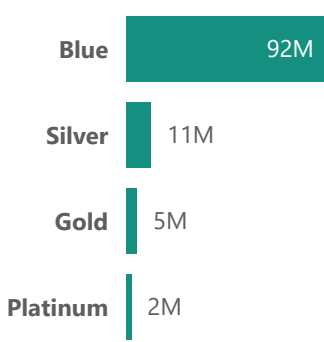
Revenue by Expenditure type



Revenue by Expenditure
type



Revenue by Card
catagory



Revenue by Expenditure
type

