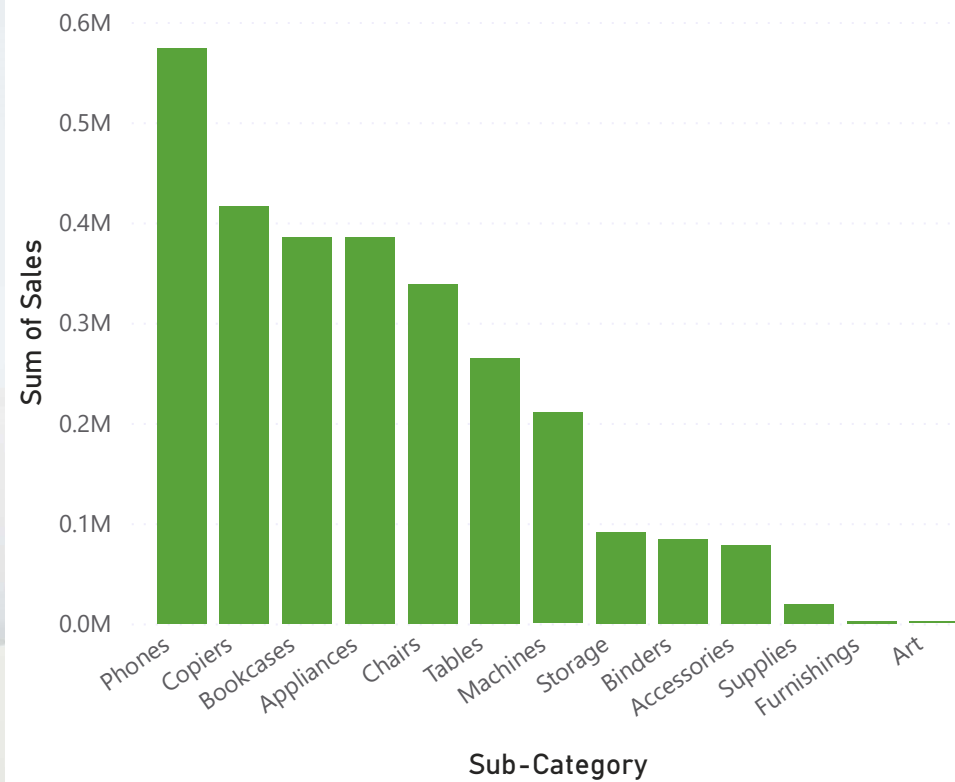


Global sales story

Sum of Sales by Sub-Category



Sum of Discount

137.03

Sum of Profit

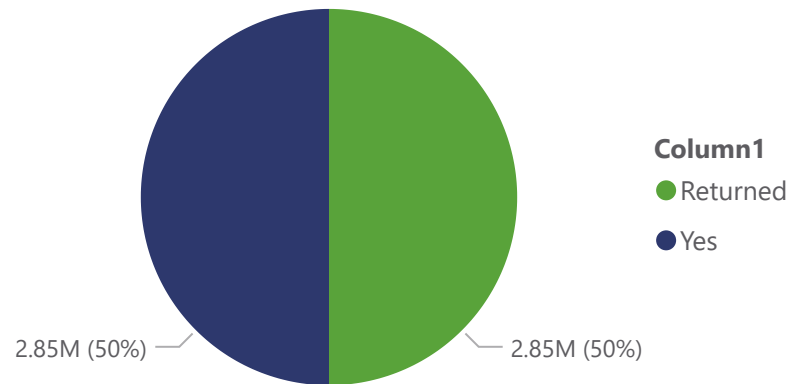
472.49K

shipping details

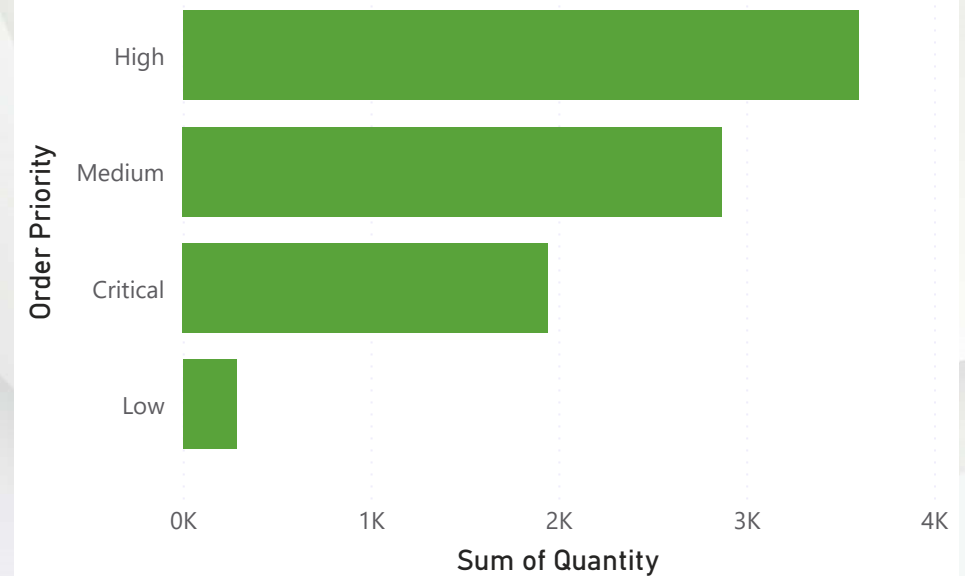
Year	Quarter	Month	Day	Ship Mode	Sum of Shipping Cost	Country
2011	Qtr 1	January	9	Standard Class	191.20	Mexico
2011	Qtr 1	January	11	First Class	665.27	Australia
2011	Qtr 1	January	11	Same Day	178.98	United Kingdom
2011	Qtr 1	January	11	Standard Class	258.99	United States
2011	Qtr 1	January	12	Second Class	275.52	China
2011	Qtr 1	January	13	Standard Class	349.87	Angola
2011	Qtr 1	January	19	Standard Class	187.65	United States
2011	Qtr 1	January	24	Same Day	234.73	Estonia
2011	Qtr 1	January	27	Standard Class	320.38	Nicaragua
2011	Qtr 1	February	14	First Class	201.54	Morocco
2011	Qtr 1	February	15	Standard Class	413.80	Japan
2011	Qtr 1	February	16	First Class	422.25	South Africa
2011	Qtr 1	February	16	Second Class	286.19	Russia
2011	Qtr 1	February	16	Standard Class	212.94	United States
2011	Qtr 1	February	19	Second Class	506.27	France
2011	Qtr 1	February	19	Standard Class	181.61	Japan
2011	Qtr 1	February	25	Same Day	241.33	Algeria
2011	Qtr 1	February	26	First Class	568.34	India
2011	Qtr 1	February	28	Standard Class	197.11	Belgium
2011	Qtr 1	March	3	First Class	236.16	South Korea
2011	Qtr 1	March	3	Standard Class	172.32	China
2011	Qtr 1	March	4	First Class	164.36	Canada
2011	Qtr 1	March	5	Second Class	301.73	Albania
Total					4,27,095.53	

Returns order

Sum of Sales by Column1

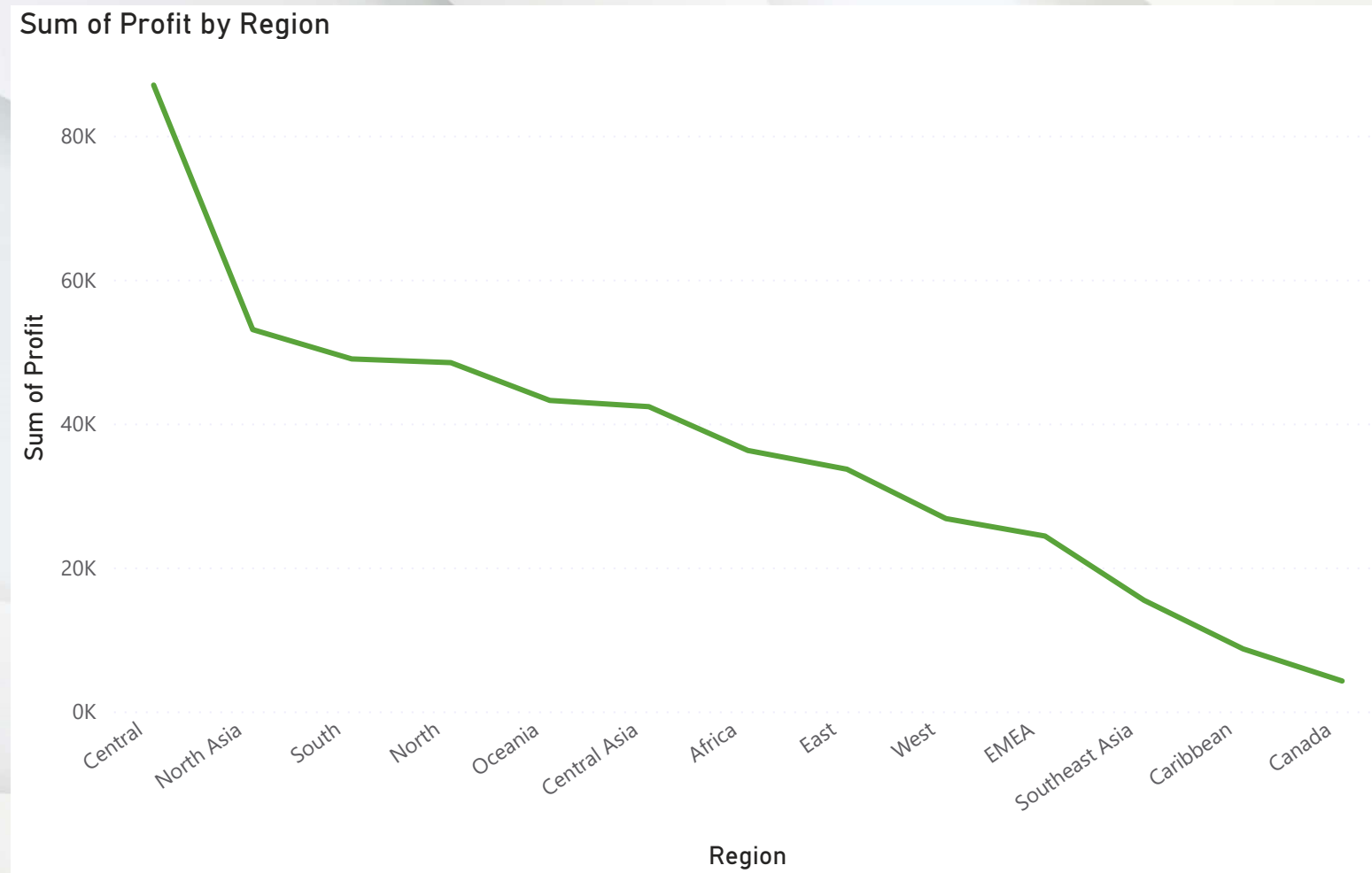


Sum of Quantity by Order Priority



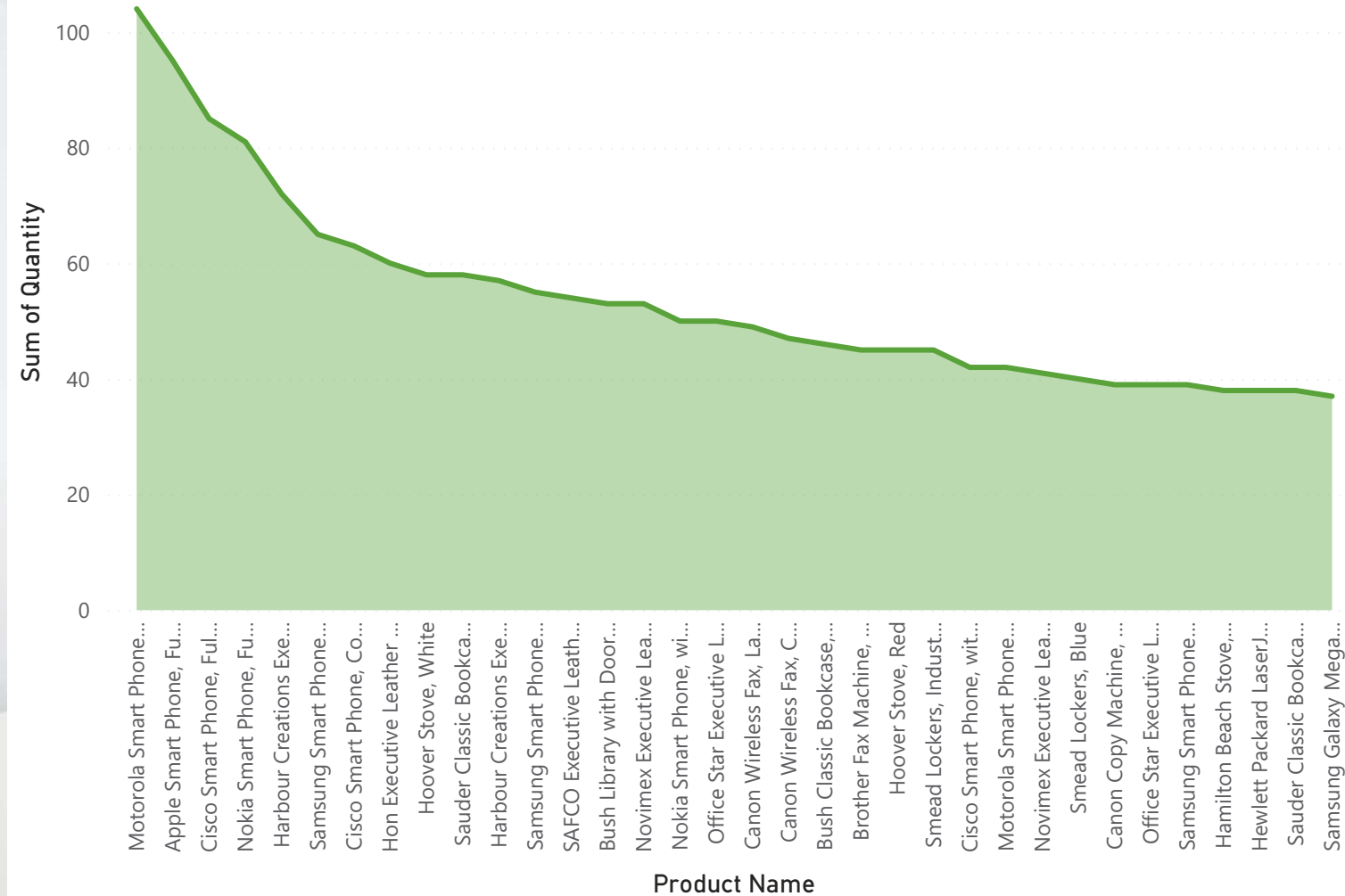
.order priority that they given in y axis this from low to high and the sum of quantity in x axis

profit by region



product by quantity

Sum of Quantity by Product Name



which product is ordered in which quantity in x axis the product name in y axis the sum of quantity