

# Project-CI/CD-CodePipeline-2Stage

## DEVOPS HOMEWORK1

Setup a two stages CI/CD pipeline using **CodePipeline** to automatically deploy a static website on amazon S3 bucket.

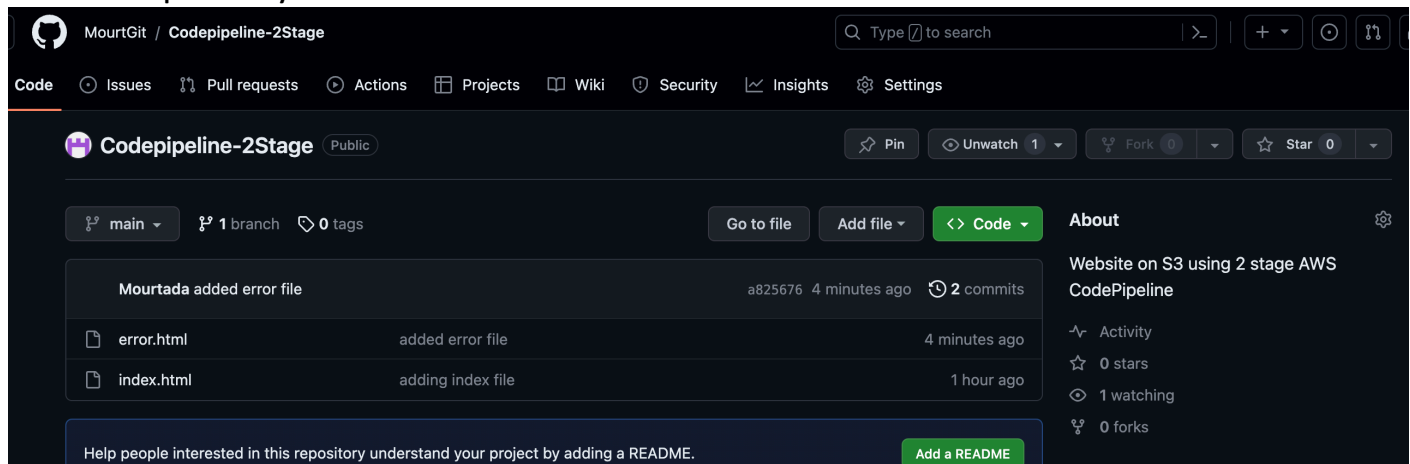
The website will be a simple HTML webpage displaying your name.

Source your code from your personal **Github** account.

### Submission:

Provide your repository along with screenshots of your CI/CD pipeline and the link to your s3 website.

### GitHub repository screenshot with two files




GitHub repository link:

<https://github.com/MourtGit/Codepipeline-2Stage>


## AWS Codepipeline screenshot with Source stage and Deploy stage


[Developer Tools](#) > [CodePipeline](#) > [Pipelines](#) > **Codepipeline-2Stage-GitHub**


# Codepipeline-2Stage-GitHub


 **Source** Succeeded


Pipeline execution ID: [6a0a657e-1b13-45b2-93da-4e4d5c0d596a](#)


Source 

[GitHub \(Version 2\)](#) 


 **Succeeded** - 8 minutes ago

[a8256767](#) 


[a8256767](#)  Source: added error file





Disable transition


 **Deploy** Succeeded

Pipeline execution ID: [6a0a657e-1b13-45b2-93da-4e4d5c0d596a](#)

Deploy 

[Amazon S3](#) 

 **Succeeded** - 8 minutes ago

[a8256767](#)  Source: added error file

Link to S3 bucket:

<https://codepipeline-2stage.s3.amazonaws.com/index.html>