

Best / Worst Sellers



PIZZA SALES REPORT

Pizza Category

All

BUSIEST DAY & TIME

DAYS

Orders are highest on weekends
friday / saturday evenings

MONTHLY

There are maximum orders from
month of july and january

SALES

CATEGORY

Classic category contributes to
maximum sales & total orders

SIZE

Large size pizza contributes to
maximum sales

Total Revenue

817,86K

Avg Order Value

38,31

Total Pizza Sold

50K

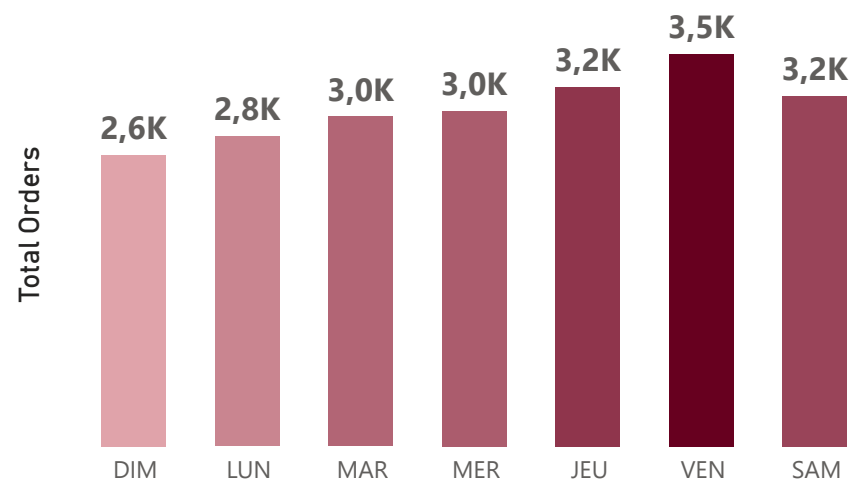
Total Orders

21K

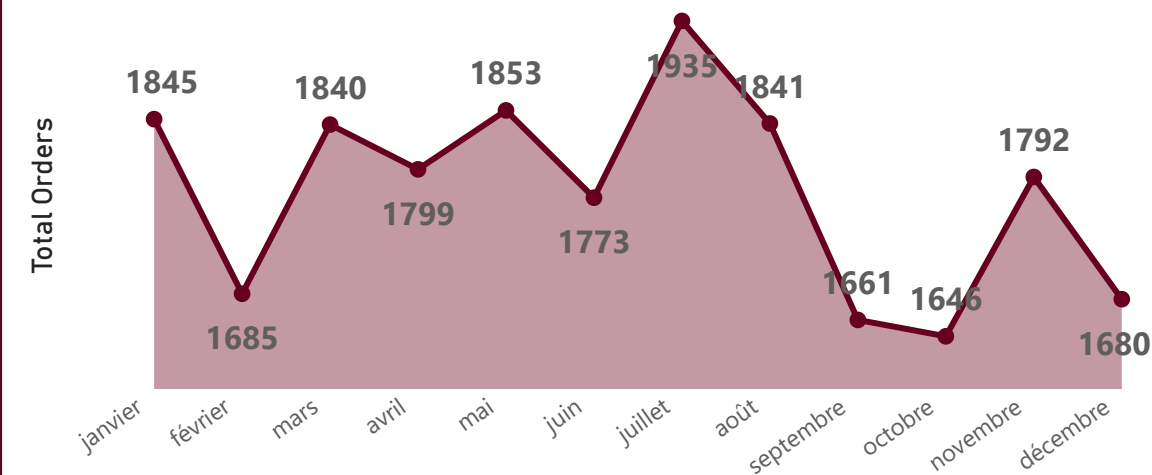
Avg Pizzas Per Orders

2,32

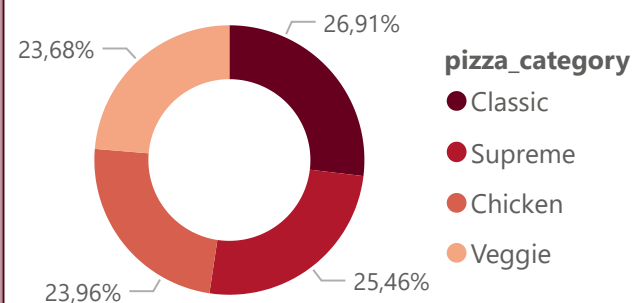
Daily Trend For Total Orders



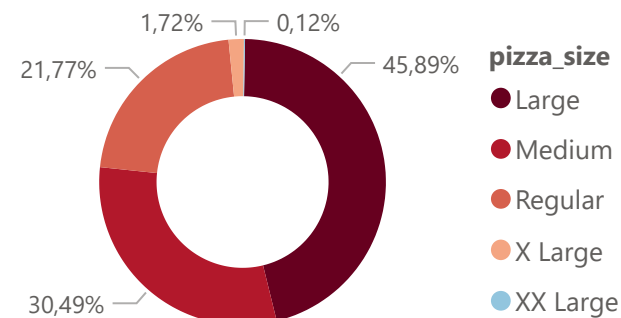
Monthly Trend For Total Orders



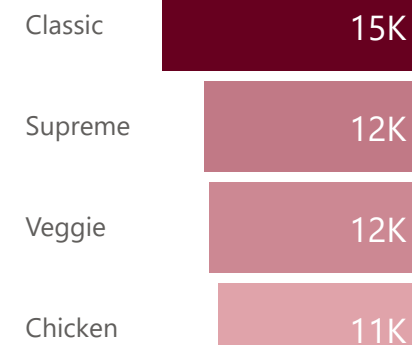
% Of Sales By Pizza Category



% Of Sales By Pizza Size



Total Pizza Sold By Pizza Category





Best Sellers

Revenue

The thai chicken pizza contribute to maximum revenue

Quantity

The classic deluxe pizza contribute to maximum total quantity

Order

The classic deluxe pizza contribute to maximum total orders

Worst Sellers

Revenue

The brie carre pizza contribute to minimum revenue

Quantity

The brie carre pizza contribute to minimum total quantity

Order

The brie carre pizza contribute to minimum total orders

Total Revenue

817,86K

Avg Order Value

38,31

Total Pizza Sold

50K

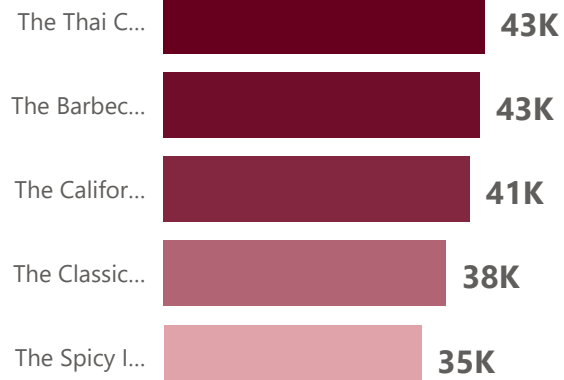
Total Orders

21K

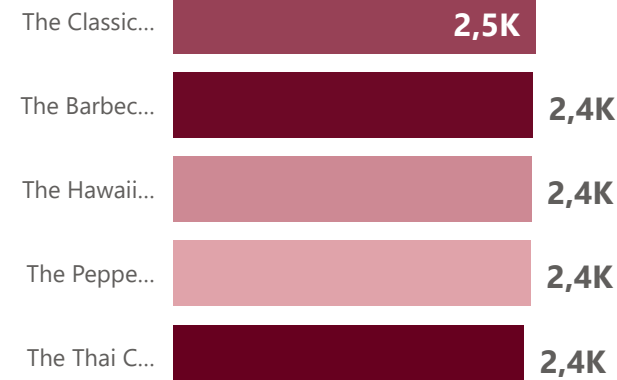
Avg Pizzas Per Orders

2,32


Top 5 Pizzas by Revenue



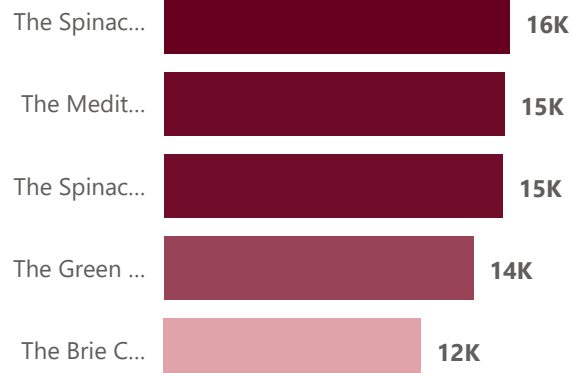
Top 5 Pizzas by Quantity



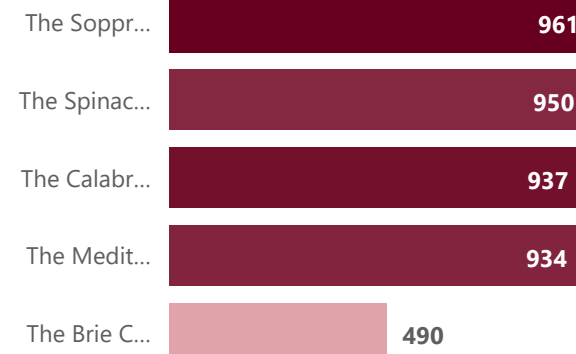
Top 5 Pizzas by Total orders



Bottom 5 Pizzas by Revenue



Bottom 5 Pizzas by Quantity



Bottom 5 Pizzas by Total orders

