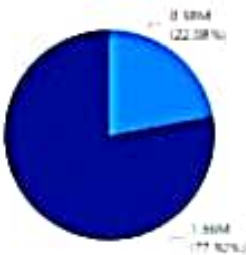
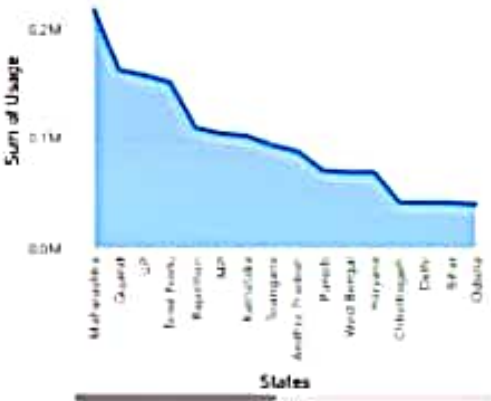


Analysis of commercial electricity consumption in india

Sum of latitude and Sum of longitude



Sum of Usage by States



ER Regions	2019 Year	Qtr 1 Quarter
January Month	2 Day	
ER Regions	2019 Year	Qtr 1 Quarter
January Month	3 Day	
ER Regions	2019 Year	Qtr 1 Quarter
January Month	4 Day	

Sum of longitude and Sum of latitude



Select or drag fields to populate this visual



2019	Qtr 1	January
Year	Quarter	Month
2	ER	
Day	Regions	

2019	Qtr 1	January
Year	Quarter	Month
2	NER	
Day	Regions	

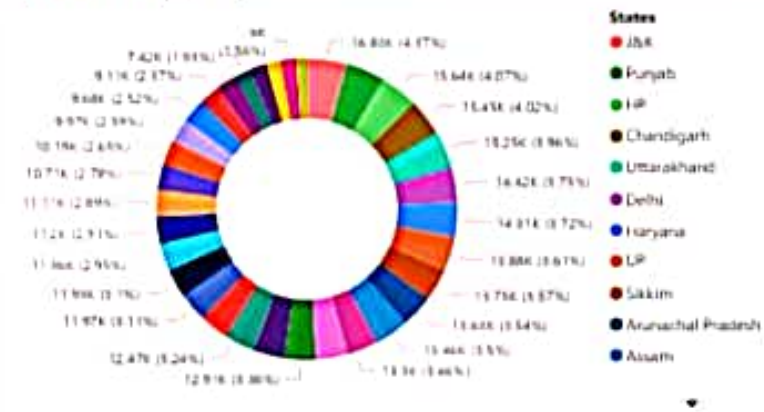
2019	Qtr 1	January
Year	Quarter	Month
2	NR	
Day	Regions	

2019	Qtr 1	January
Year	Quarter	Month
2	ER	
Day	Regions	

2019	Qtr 1	January
Year	Quarter	Month
2	NER	
Day	Regions	

2019	Qtr 1	January
Year	Quarter	Month

Sum of latitude by States



384735.28  
Sum of latitude

1.709.727.90  
Sum of Usage

Sum of longitude by States



Sum of longitude and Sum of Usage

Sum of longitude Sum of Usage

