




INDIAN PREMIER LEAGUE

IPL Overview



The Indian Premier League (IPL) is a professional Twenty20 cricket league India that has become one of the most popular and lucrative cricket tournaments globally. Here's an overview:

Team Profile



History: The IPL was founded by the Board of Control for Cricket in India (BCCI) in 2008. It was established to blend entertainment with cricket and bring a new format to the sport. The league quickly gained immense popularity due to its fast-paced matches and international star players.

Player Profile



Format: The IPL features franchise-based teams representing different cities and states in India. Currently, there are eight teams in the league. Each team plays against every other team twice in a round-robin format during the league stage. The top four teams in the league standings then progress to the playoffs.

Players: The IPL attracts top cricketing talent from around the world.

Total Seasons

17

IPL OVERVIEW

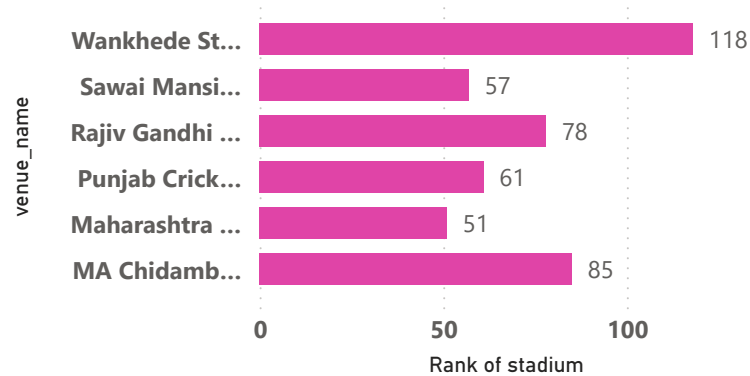
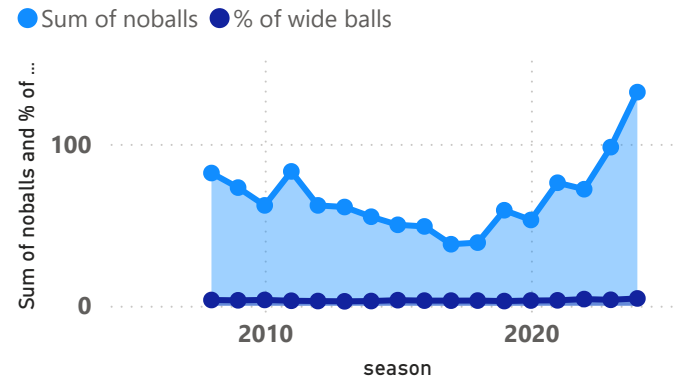
Total Teams
Participating

16

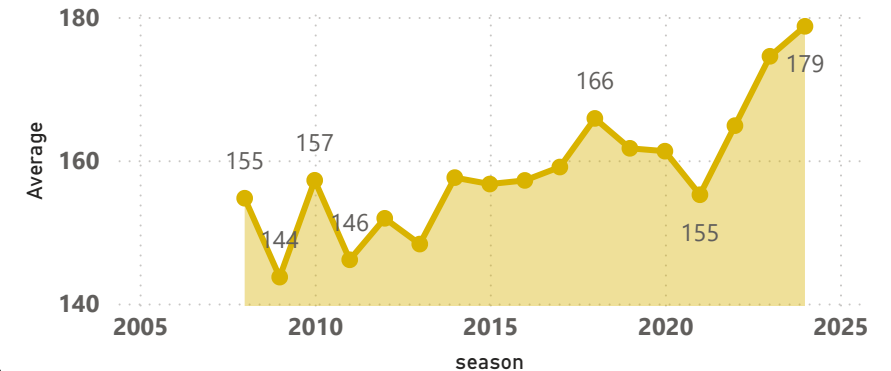
Total Matches Played

1106

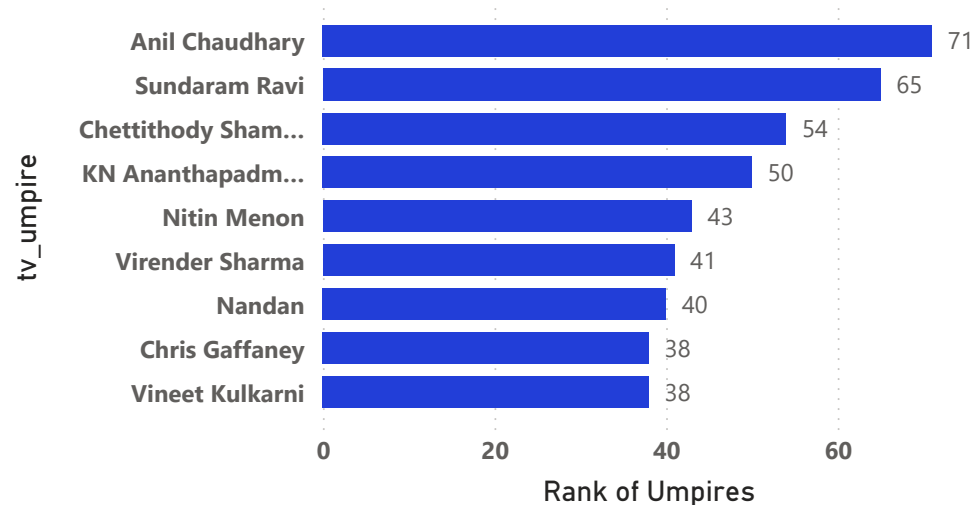
Top 10 Most used Stadiums

Sum of noballs and % of wide balls
by season


Average Runs Per Inning by Season



Most Used Tv_Umpire



season	Q_T_1	Q_T_2	Q_T_3	Q_T_4
2009	Delhi Capitals	Chennai Super Kings	Royal Challengers Bangalore	Deccan Char
2011	Royal Challengers Bangalore	Chennai Super Kings	Mumbai Indians	Kolkata Knight
2018	Sunrisers Hyderabad	Chennai Super Kings	Kolkata Knight Riders	Rajasthan Ro
2019	Mumbai Indians	Chennai Super Kings	Delhi Capitals	Sunrisers Hyde
2021	Delhi Capitals	Chennai Super Kings	Royal Challengers Bangalore	Kolkata Knight
2023	Gujarat Titans	Chennai Super Kings	Lucknow Super Giants	Mumbai Ind
2010	Mumbai Indians	Deccan Chargers	Chennai Super Kings	Royal Challengers
2020	Mumbai Indians	Delhi Capitals	Sunrisers Hyderabad	Royal Challengers
2008	Rajasthan Royals	Kings XI Punjab	Chennai Super Kings	Delhi Capit
Total				



TEAM PROFILE

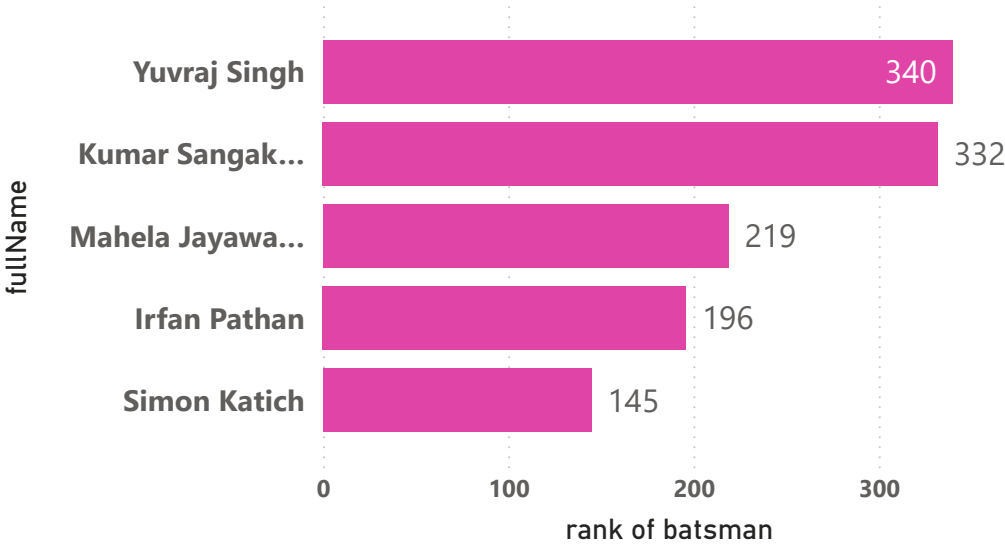
Team Name

CSK	DC	GL	GT	KKR	Kochi	KXIP	LSG	MI	PWI	RCB	RPS	RR	SRH
-----	----	----	----	-----	-------	------	-----	----	-----	-----	-----	----	-----

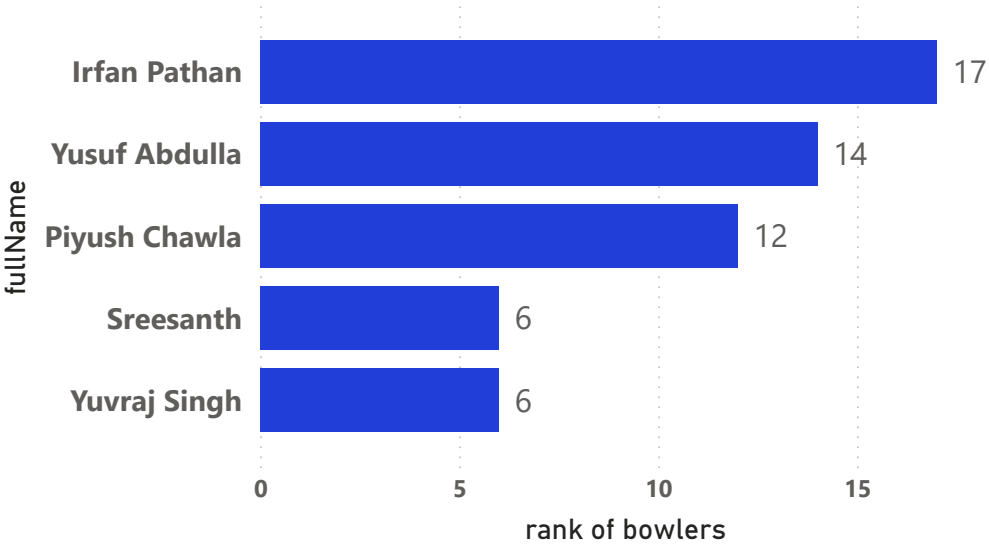
venue_name	Total count of Venue	winning ground	Winning %
Diamond Oval, Kimberley	1	1	
Mangaung Oval, Bloemfontein	1	1	
Sardar Patel (Gujarat) Stadium, Motera, Ahmedabad	1	1	
Saurashtra Cricket Association Stadium, Rajkot	2	2	
St George's Park, Port Elizabeth	1	1	
The Wanderers Stadium, Johannesburg	1	1	
Sharjah Cricket Stadium	5	4	
Dubai International Cricket Stadium	8	6	
Himachal Pradesh Cricket Association Stadium, Dharamsala	9	5	
Total	190	88	

season	name	Sum of matches played	Sum of matcheswon	Sum of matcheslost	Sum of noresult	Sum of nrr
2008	Kings XI Punjab	14	10	4	0	0.51
2009	Kings XI Punjab	14	7	7	0	-0.48
2010	Kings XI Punjab	14	4	10	0	-0.48
2011	Kings XI Punjab	14	7	7	0	-0.05
2012	Kings XI Punjab	16	8	8	0	-0.22
2013	Kings XI Punjab	16	8	8	0	0.23
2014	Kings XI Punjab	14	11	3	0	0.97
2015	Kings XI Punjab	14	3	11	0	-1.44
2016	Kings XI Punjab	14	4	10	0	-0.65

Top 5 Run Scorer



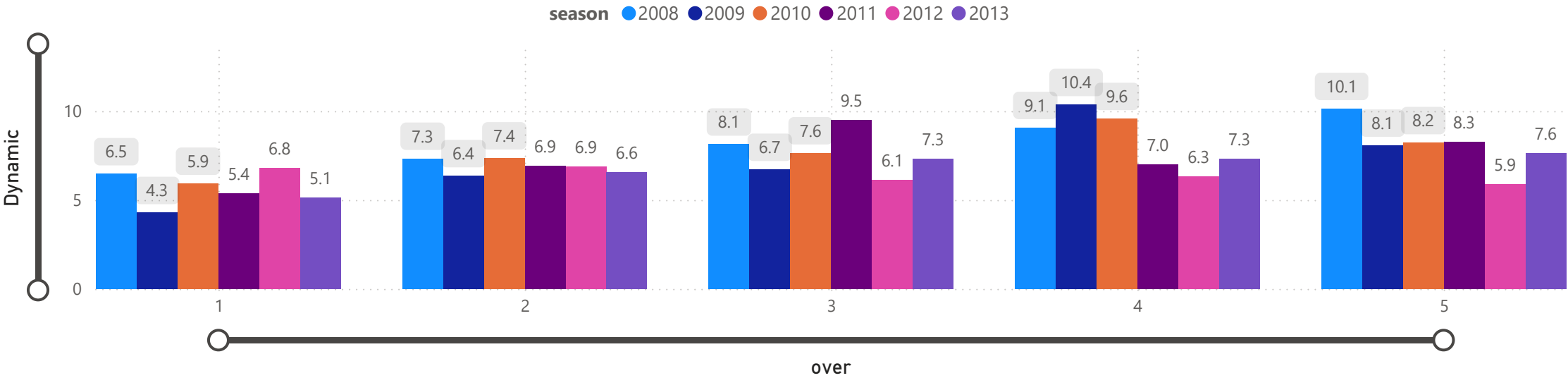
rank of bowlers by fullName



Years

2009

Dynamic by over and season



selected_field

Boundary

Runs

Wickets

Selected_Over_Range


1

5

Season

2008

2013



PLAYER'S PROFILE

bowler1_name

Daniel Vettori

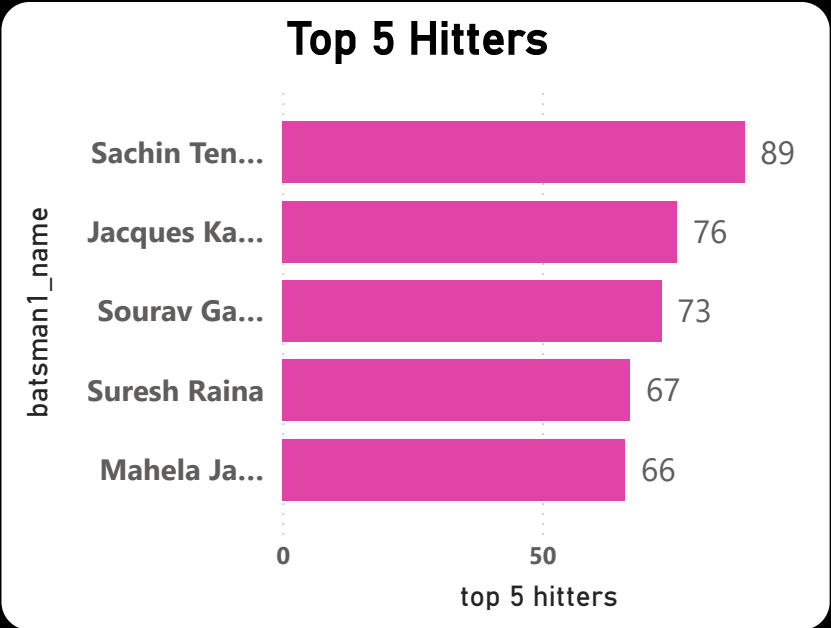
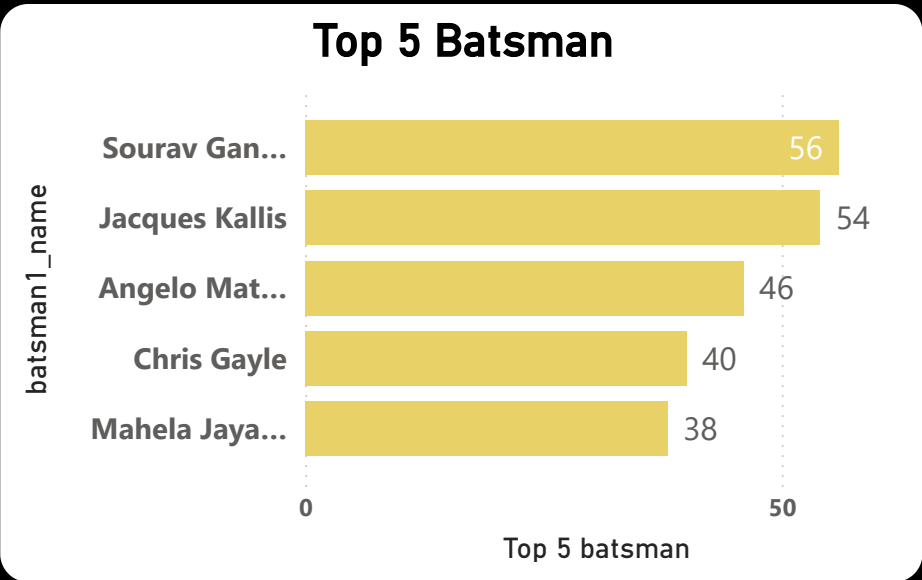
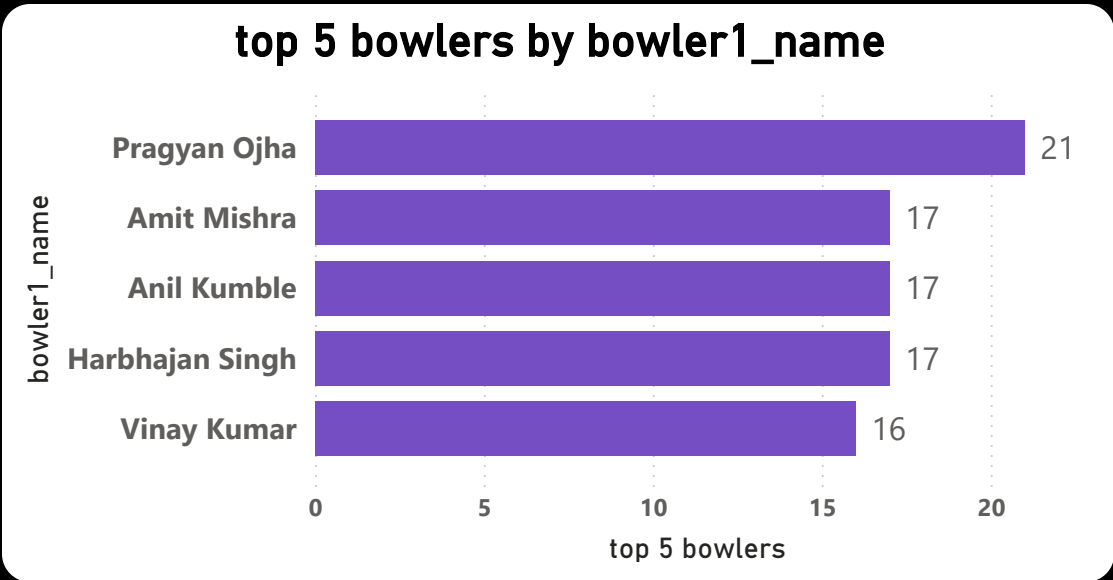
batsman1_name

Abhimanyu Mithun

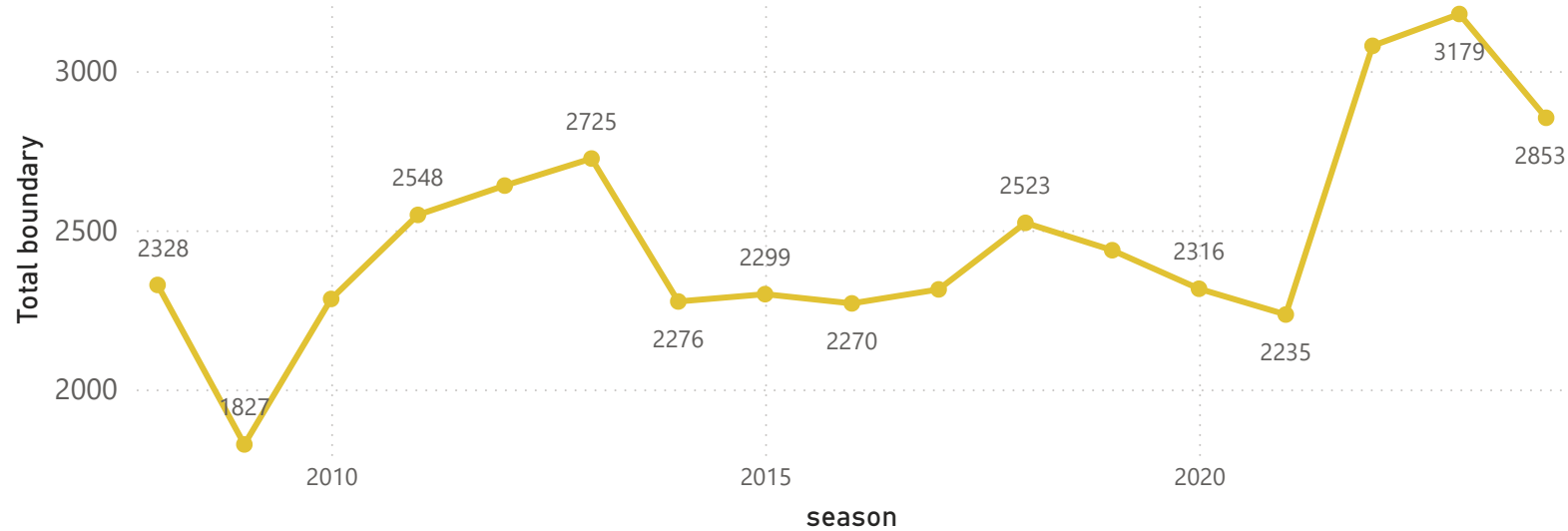
season

2010

season	batsman1_name	bowler1_name	Player Profile balls	Player Profile Runs	Player Profile Wickets	Player Profile Strike Rate	player Profile Economy
2010	Abhimanyu Mithun	Daniel Vettori	3	5	0	166.67	10.00
Total			3	5	0	166.67	10.00



Total boundary by season



Count of runs by runs

