



LOAN ANALYSIS

DEPOSIT ANALYSIS

SUMMARY

Joining Year

1995

1996

1999

2000

2001

2002

2003

2004



Gender

Female

Male

Total Clients

3000



Total Loan

4.38bn



Total Deposits

3.77bn



Checking Accounts

963.28M



Savings Accounts

698.73M



Business Lending

2.60bn



[HOME](#)[LOAN ANALYSIS](#)[DEPOSIT ANALYSIS](#)[SUMMARY](#)

1995

1996

1999

2000

2001

2002



Banking Relationship Type

Commercial

Institutional

Private Bank

Retail

Gender

Female

Male

Institution Advisor

All



Total Loan

4.38bn

Bank Loan

1.77bn

Business Lending

2.60bn

CC Balance

9.53M

Bank Loan by BR

Private Bank

Retail

Commercial

Institutional

0M

500M

1,000M

Bank Loan by Nationality

European

Asian

American

Australian

African

0M

500M

Bank Loan by Occupation

15M

10M

5M

0M

Account  
Coordin...Database  
Admini...  
IIIOffice  
Assistant  
IIIAutom...  
Specialist  
IVStructural  
Analysis  
Engineer

Bank Loan by Income Band

383.47M (21.61%)

448.19M (25.26%)

942.49M (53.12%)

Income band

● Moderate income

● Low income

● High income

Banking Relationship Type

Commercial

Institutional

Private Bank

Retail

Gender

Female

Male

Institution Advisor

All



Total Deposit

3.77bn

Bank Deposit

2.01bn

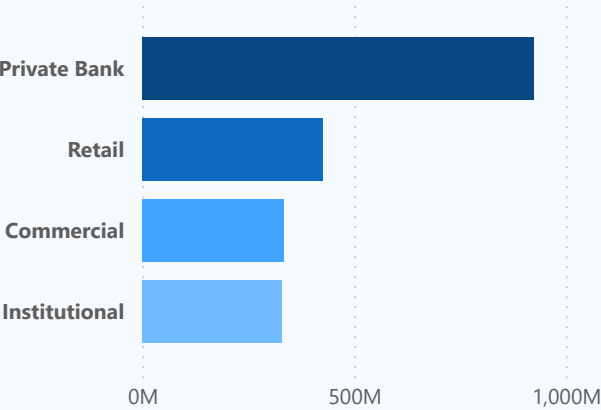
Savings Acc Amount

698.73M

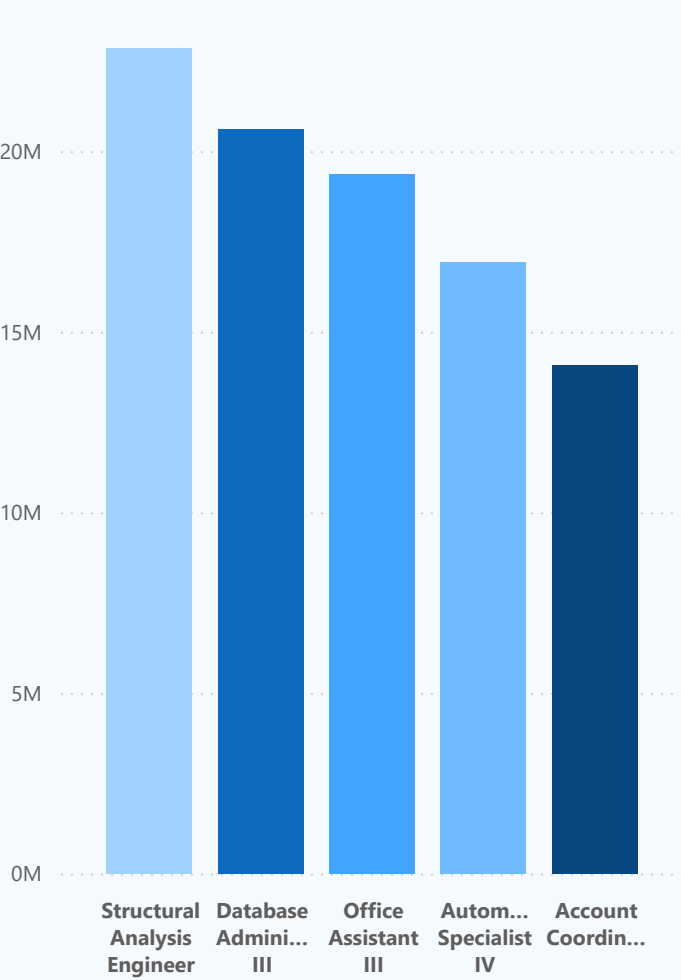
Checking Acc Amount

963.28M

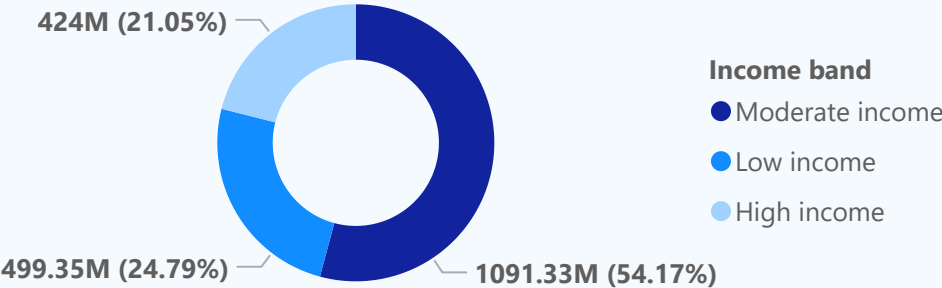
Bank Deposit by BR



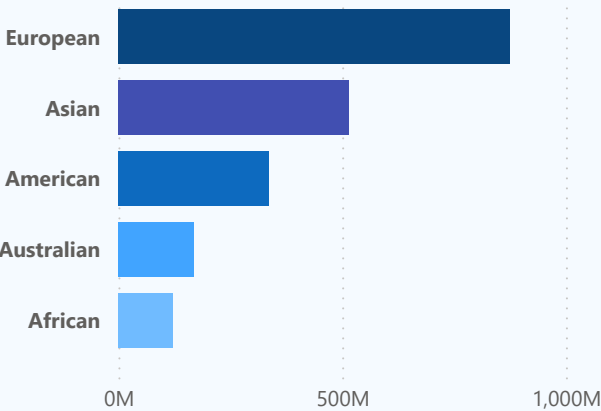
Bank Deposit by Occupation



Bank Deposit by Income Band



Bank Deposit by Nationality



[HOME](#)[LOAN ANALYSIS](#)[DEPOSIT ANALYSIS](#)[SUMMARY](#)

1995

1996

1999

2000

2001

2002



Banking Relationship Type

Gender

Institution Advisor

Commercial

Institutional

Private Bank

Retail

Female

Male

All



Total Loan

4.38bn



Bank Loan

1.77bn



Business Lending

2.60bn



Total Deposit

3.77bn



Bank Deposit

2.01bn



Checking Acc Amount

963.28M



Total CC Amount

9.53M



Savings Acc Amount

698.73M



Foreign Currency Amount

89.65M

