

Azure App Service 动手实战

余泽鹏

微软中国 开发体验与合作事业部
平台技术顾问






2) Code repository



3) Build



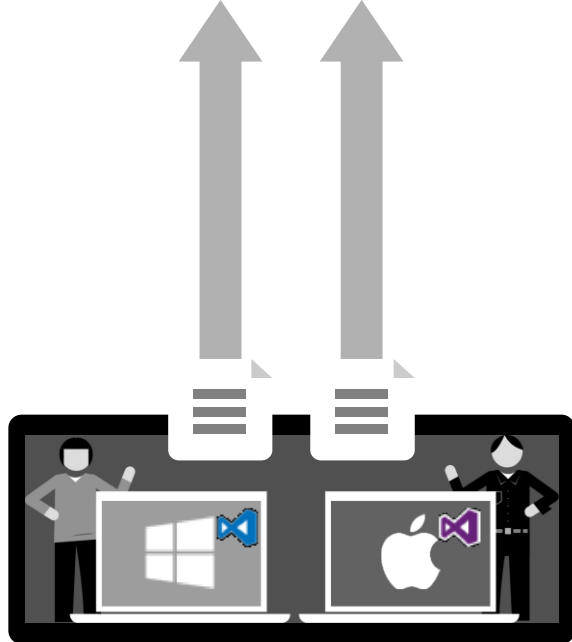

4) Deploy to slot



5) Test



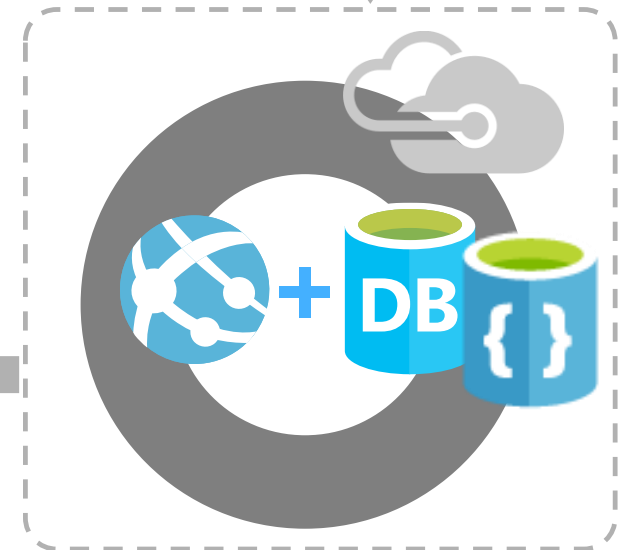
6) Publish(Swap)



1) Develop



8) Monitor and improve



7) Deploy to cloud

环境搭建

- 微软Azure的订阅账号：<https://ms.portal.azure.com>
- Visual Studio Code：<https://code.visualstudio.com>
- PHP：<http://windows.php.net/download>
- Git：<https://git-scm.com/download>

Agenda

1. Web App **动手实战**
2. Configuration of Slot
3. Configuration of Scale
4. CDN

<https://aka.ms/BJAppserviceHOL>