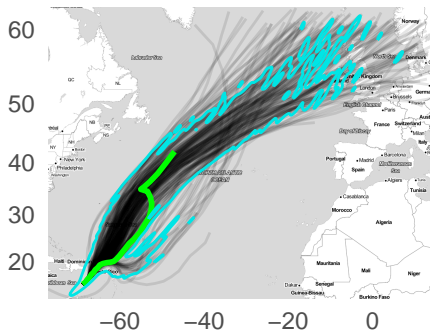


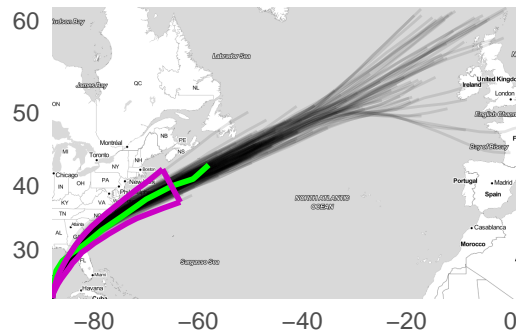
TC #AL181984

Non Auto Regressive Curves  
with Kernel-based Lysis



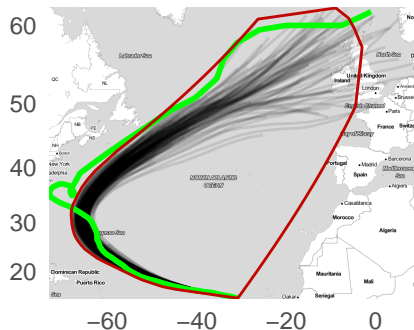
TC #AL032016

Non Auto Regressive Curves  
with Logistic-based Lysis



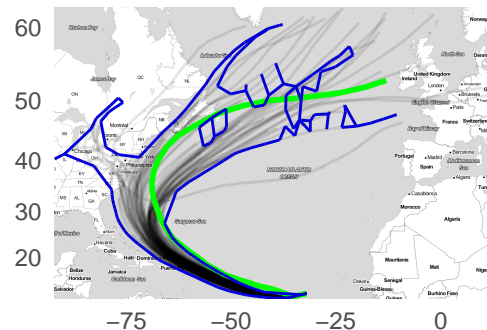
TC #AL071995

Auto Regressive Curves  
with Logistic-based Lysis



TC #AL032009

Auto Regressive Curves  
with Kernel-based Lysis



PB Method    KDE    Spherical    Convex Hull    Delta Ball