



# Power BI Dashboard for HR Analytics

## designed by Akshay Kalyan

View by Department

Human Resources

Research & Development

Sales

Count of Employees

1470

Attrition

237

Attrition Rate

16.1%

Average age of employees

37

Average Age

6.5K

Average Years

7.0

Attrition based on Gender

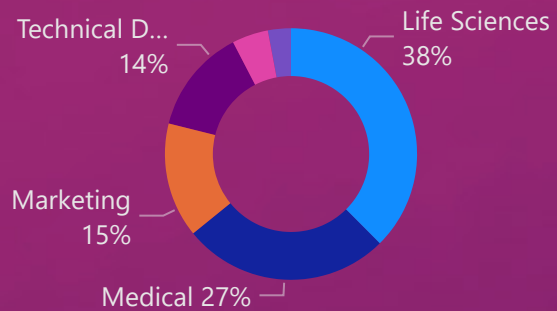
Male

Female

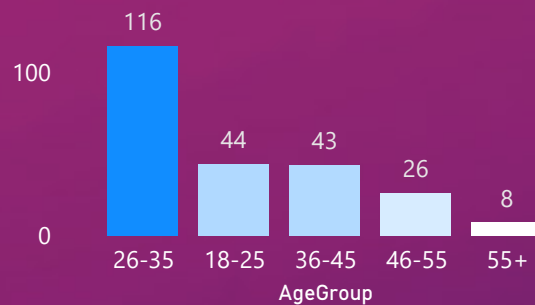
150

87

Attrition by Education



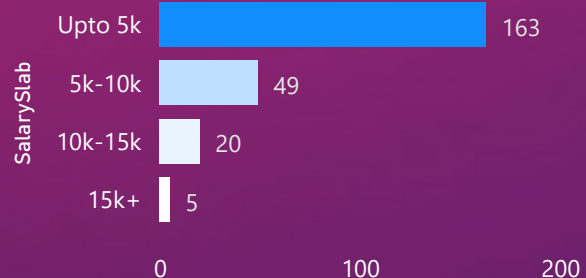
Attrition by Age



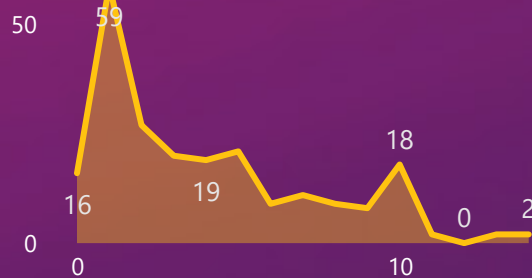
JobRole

	1	2	3	4	T
Healthcare Representative	2	2	1	4	
Human Resources	5	2	3	2	
Laboratory Technician	20	8	21	13	
Manager	1	2	1	1	
Manufacturing Director	2	2	4	2	
Research Director	0	1	1	0	
Research Scientist	13	10	15	9	
Sales Executive	16	9	18	14	
Sales Representative	7	10	9	7	
Total	66	46	73	52	

Attrition by Salary Slab



Attrition by Years devoted to company



Attrition by Job role

