

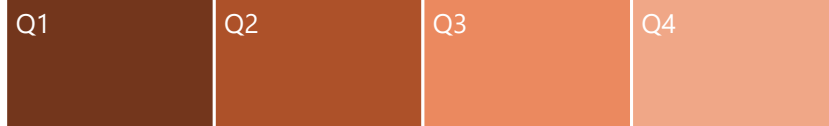
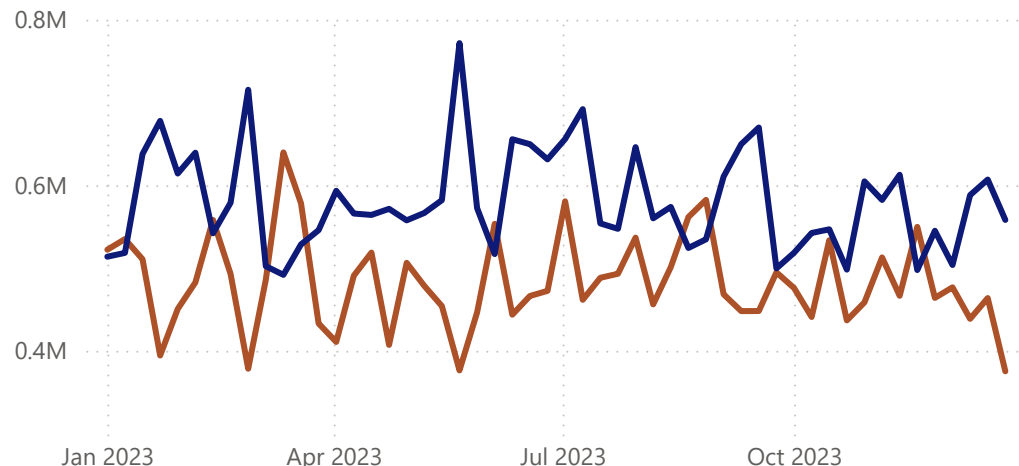
Credit Card Customer Report

Revenue
55.32M

Total Interest
7.84M

Income
576M

CSS
3.19



All

Hig

Low

Mid

F
5.9K

M
4.2K

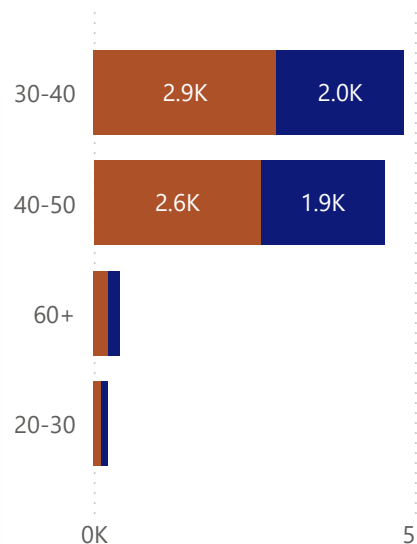
Blue

Gold

Platin...

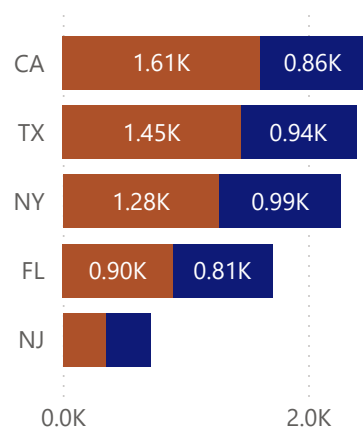
Silver

Age Group

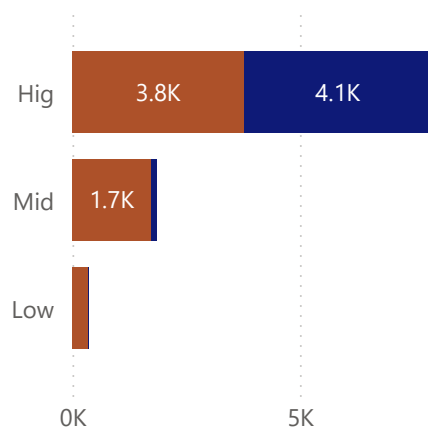


Customer_Job	Sum of Revenue	Sum of Total_Trans_Amt	Sum of Income
White-collar	1,01,14,655.93	8221742	103930055
Selfemployed	82,61,757.81	6395026	75313288
Retirees	45,35,184.24	3623120	48675030
Govt	81,11,701.37	6507875	88773989
Businessman	1,73,87,832.31	14285412	186959919
Blue-collar	69,04,278.57	5488838	72262158
Total	5,53,15,410.23	44522013	575914439

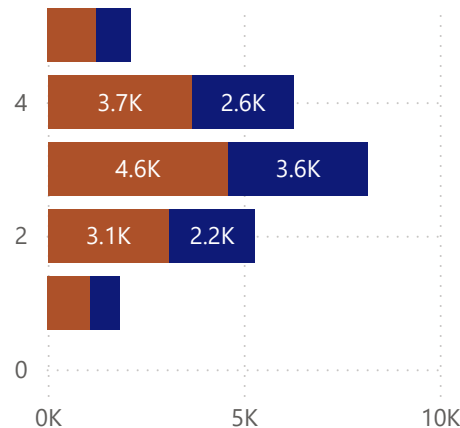
Top 5 State



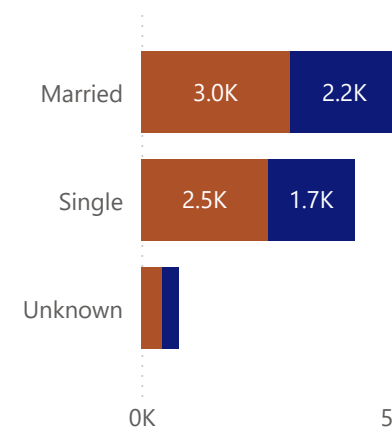
Salary Group



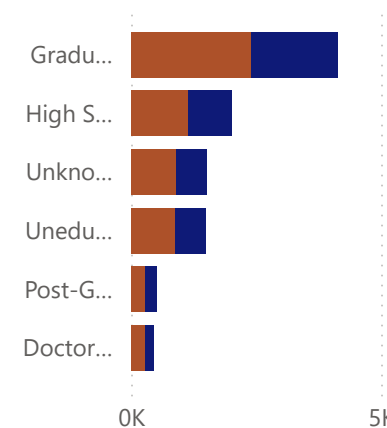
Dependent Count



Marital Status



Education Level



Credit Card Transaction Report

Revenue
55.32M

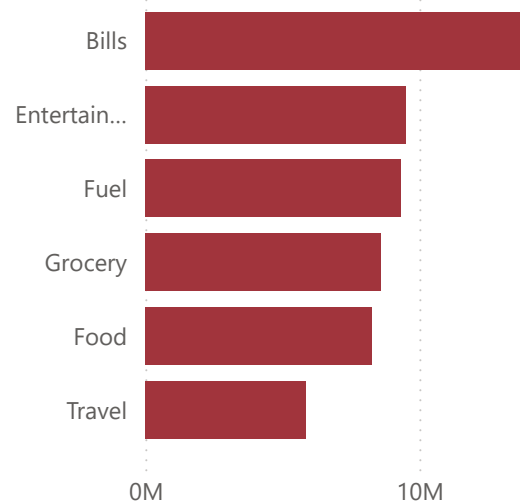
Total Interest
7.84M

Income
576M

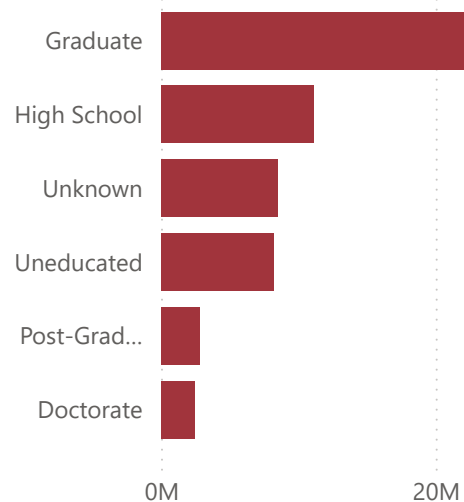
CSS
3.19

Card_Category	Sum of Revenue	Sum of Interest_Earned	Sum of Annual_Fees
Blue	4,61,39,397.74	64,95,887.74	2685635
Gold	24,54,072.16	3,73,784.16	56210
Platinum	11,35,608.05	1,61,629.05	20665
Silver	55,86,332.28	8,12,081.28	187505
Total	5,53,15,410.23	78,43,382.23	2950015

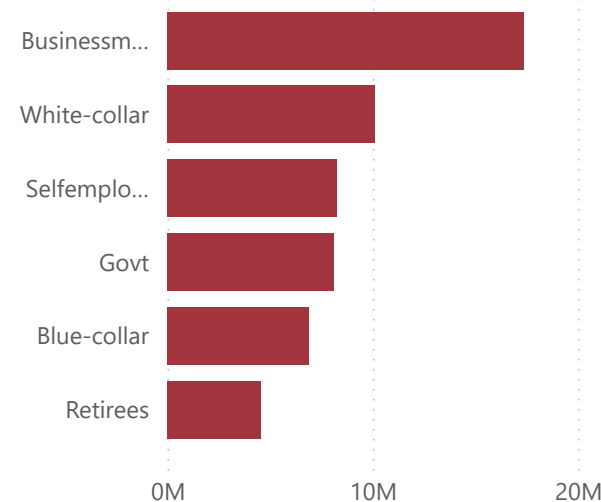
Revenue by Expenditure Type



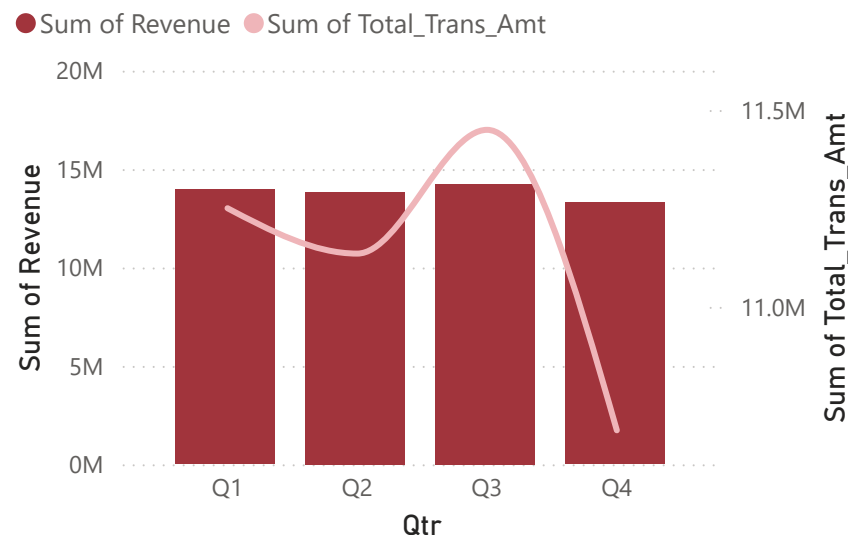
Revenue by Education



Revenue by Customer Job



Sum of Revenue and Sum of Total_Trans_Amt by Qtr



All

F

M

Hig

Low

Mid

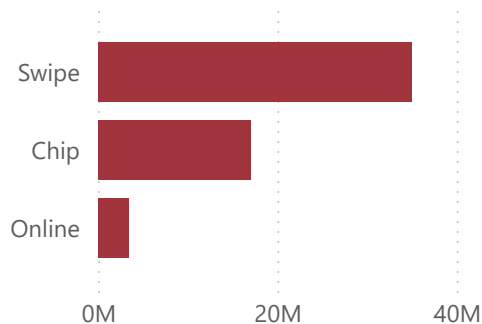
Blue

Gold

Platin...

Silver

Revenue by Use Chip



Revenue by Card Category

