

E-WASTE MP

For fulfilling requirements for CC17

USER MANUAL

Bustarde, Mark jiriel D.

Condor, Bernard B.

Miguel, Derick jay T.

TABLE OF CONTENTS	1
ABOUT THE USER MANUAL	2
ABOUT THE APPLICATION	2
SYSTEM REQUIREMENTS	2
FEATURES	3

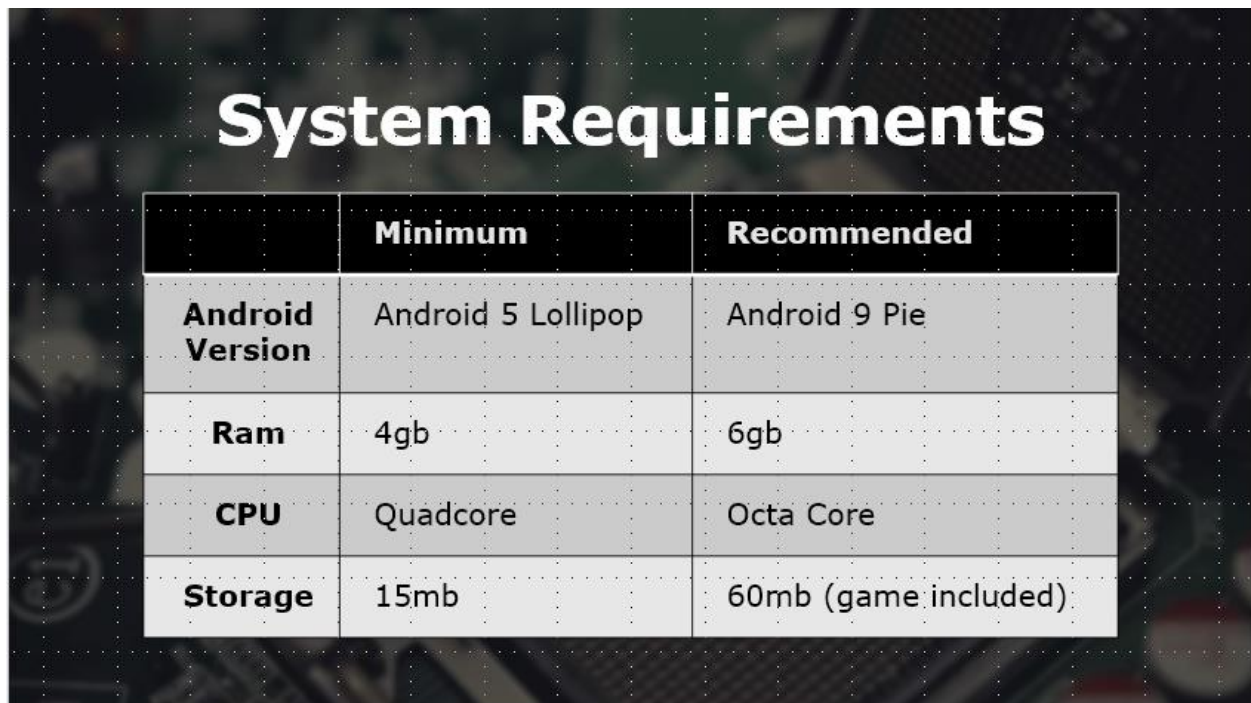
ABOUT THE USER MANUAL

The user manual contains different information pertaining the application E-Waste MP. Also gives better insights on what the application is mainly use for, what's It's purpose, and what problem does it trying to solve. The user manual includes also the different features, and functions and a brief description on the different purpose and how to operate this features.

ABOUT THE APPLICATION

E-Waste MP is an app more like a marketplace but what you find here is some old or broken electrical devices that can be recycled for its materials. The application also offers different features like finding specific materials, electronic devices, etc. Also provides entertainment wherein you can earn tangible or intangible items.

SYSTEM REQUIREMENTS

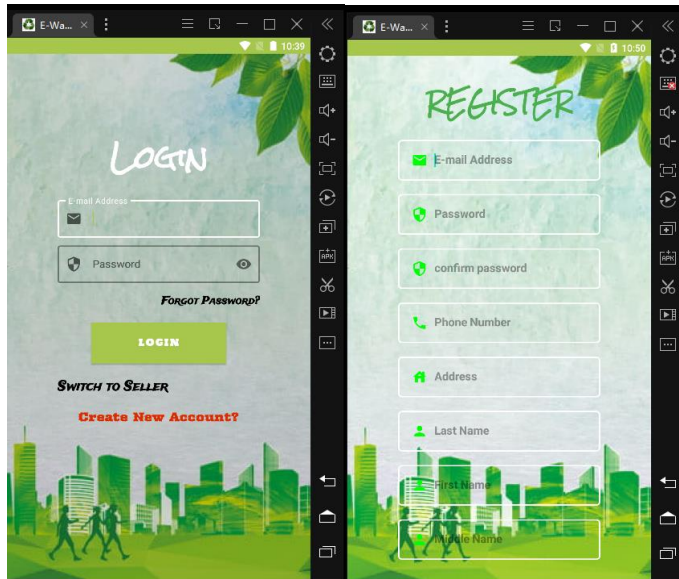


	Minimum	Recommended
Android Version	Android 5 Lollipop	Android 9 Pie
Ram	4gb	6gb
CPU	Quadcore	Octa Core
Storage	15mb	60mb (game included)

FEATURES

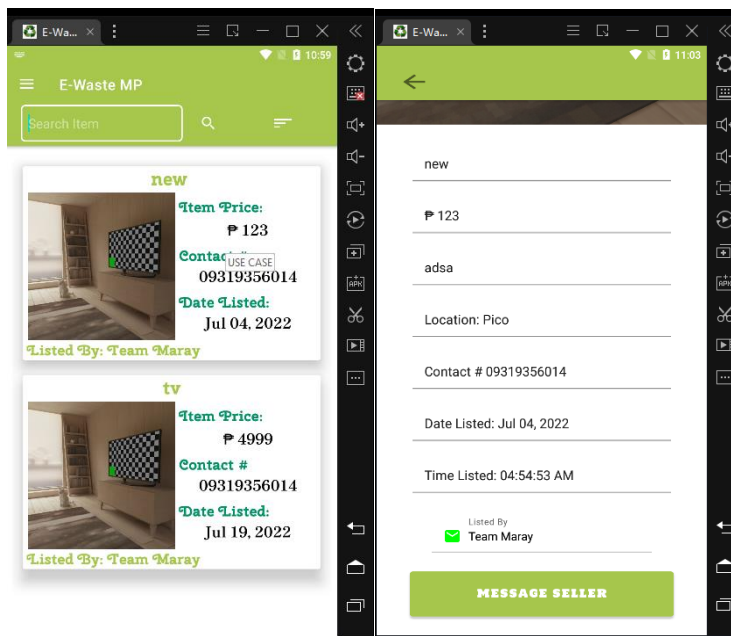
1. Register and login (Buyer)

One of the basic features of the application which lets you create a user account to log in the application and access the different features offered by the application.



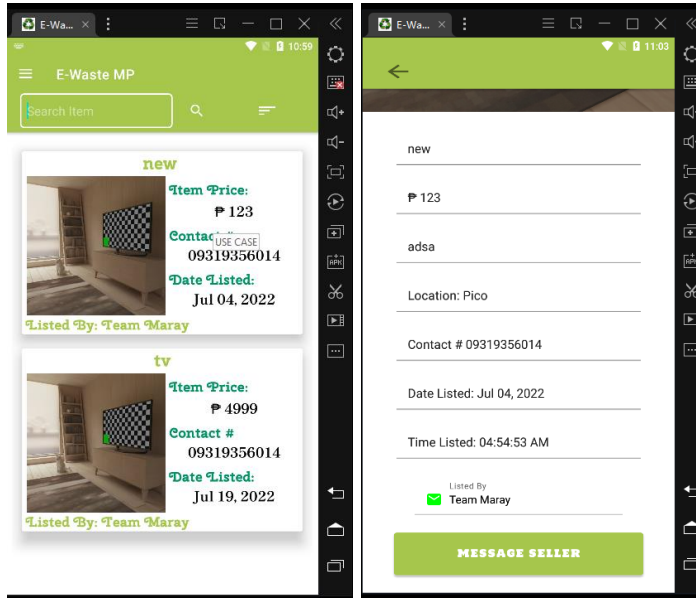
2. View Item and Homepage (Buyer)

Upon successful registration and login in, the user will be prompted to the homepage which the user can see different item listed for sale.



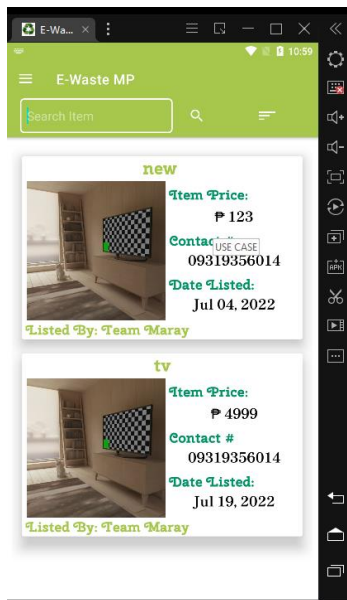
3. Search

The user can also search an item instead of scrolling, the user can use keywords to find that specific material or device.



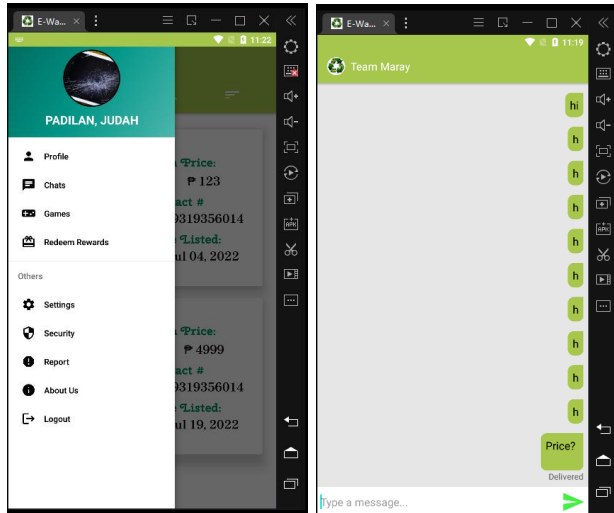
3.1 Search Filtering

The function of this features is for users to find and look for the specific item they are looking for. They can use this for finding specific parts inside that device and determines what device may contain more or lesser than the other ones.



4. CHAT

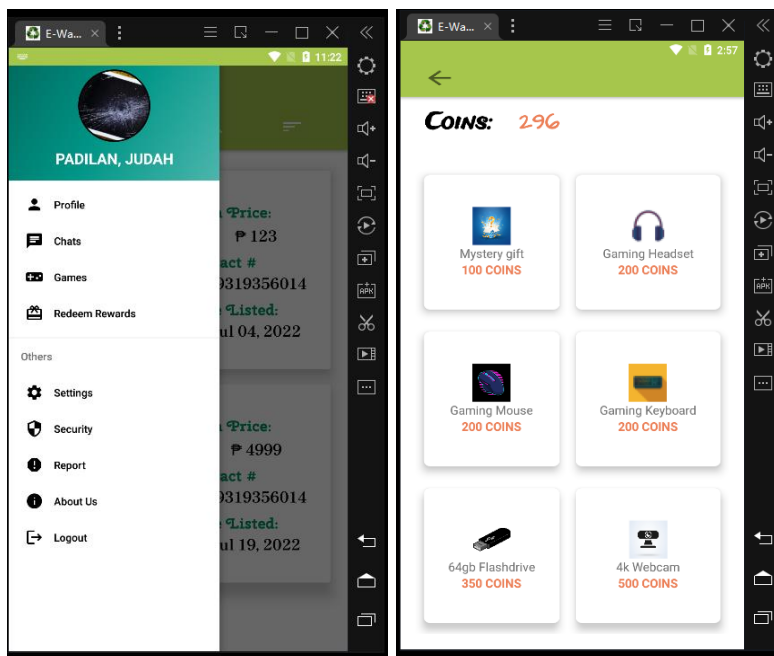
The chat features lets you communicate with different users. This is also used for the negotiation between the buyer and seller



5. REWARD SYSTEM

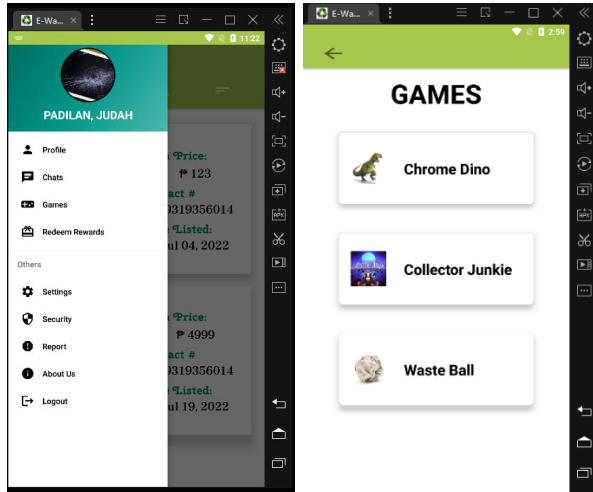
The reward system is a feature that lets you exchange certain number of coins for a tangible or intangible items that are available.

The coins can be earned through the minigame feature of the system. There are three available minigame to choose from with different mechanics and rules for you to earn coins.



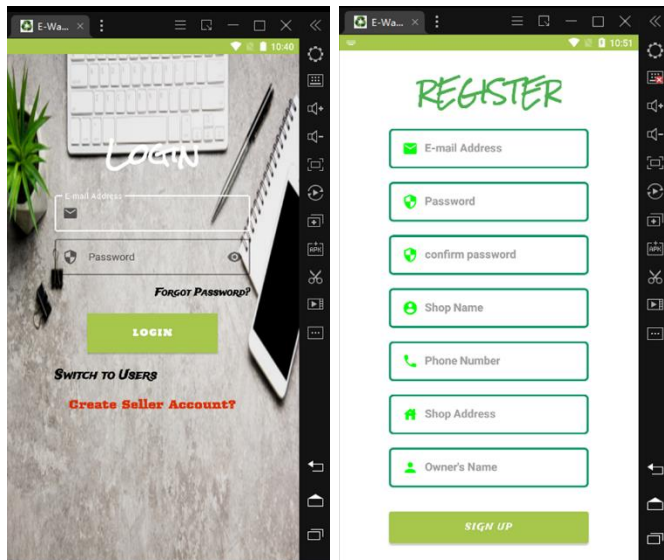
6. MINI GAME

The minigame feature serves as a entertainment for the users. It also serve as a way to earn coins for the reward system feature system



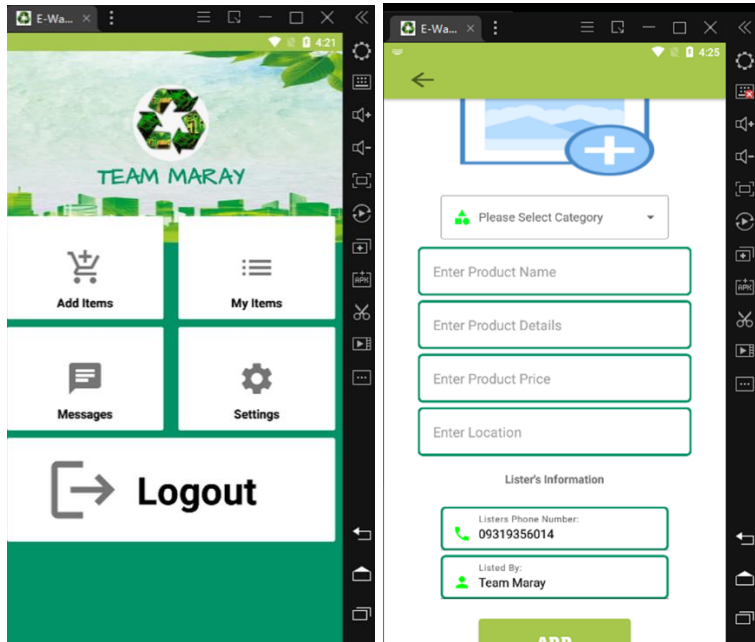
7. REGISTER AND LOGIN (SELLER)

Similar to the buyer, but this specific part the user is creating a seller account instead of a buyer account. Same process similar to the buyer register and login process.



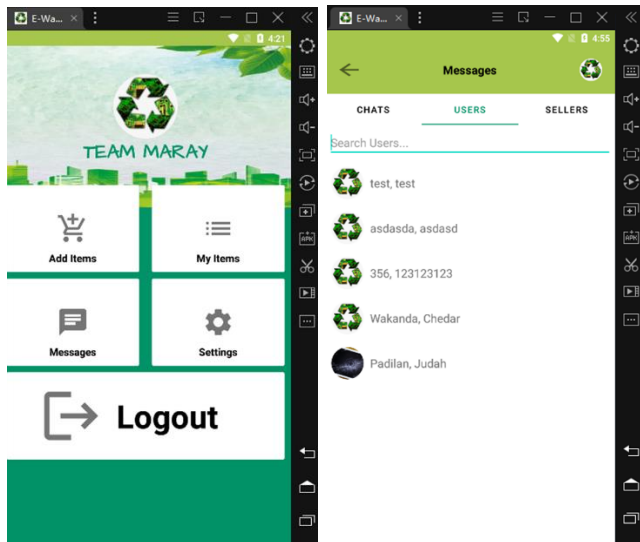
8. POST ITEM

This lets the user to post an item they are willing to sell, which contains different information. Also after posting, that item must be first reviewed and confirmed by an admin before going live in the application.



9. CHAT FEATURE

This lets users to interact with other users, specially seller and buyer to negotiate their terms with an specific item.



10. VIEW ITEM

This lets the user view the items that they have posted and approved by the admin.

