

HR ANALYTICS DASHBOARD

Employee Retention

Gender

Female

Male

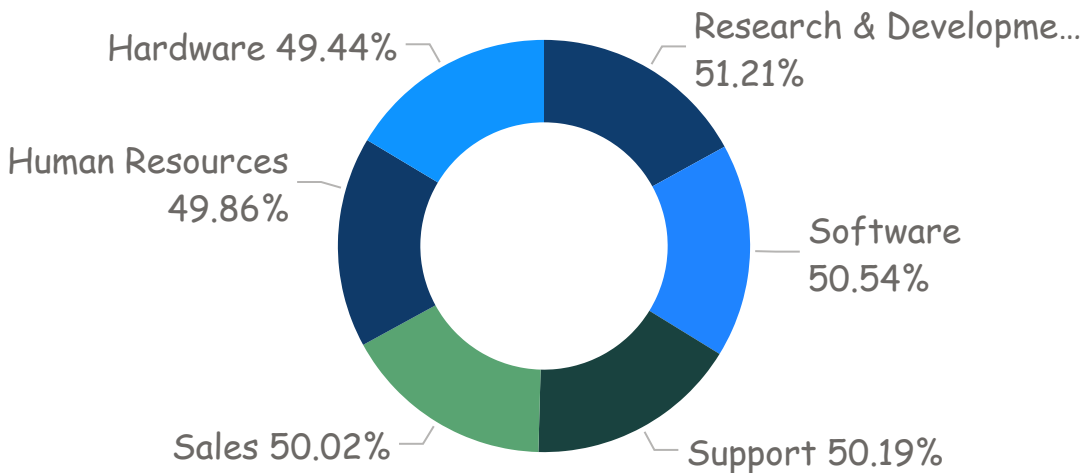
Department

Hardware

Human Resources

Research & Development

Average of Attrition Rate by Department



Average of Age

38.97

Count of EmployeeCount

50.00K

Average of Attrition Rate 1

50.21%

Average of HourlyRate

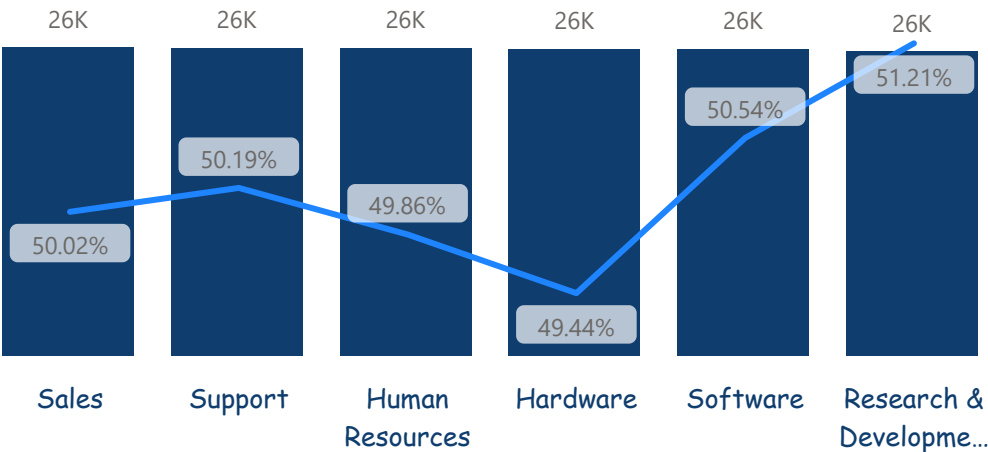
115.43

Average of MonthlyIncome

26.02K

MonthlyIncome and Attrition Rate by Department

● Average of MonthlyIncome ● Average of Attrition Rate 1



JobRole

Average

Excellent

Good

Poor

Total

Sales Representative	3723	1255	2528	5036	12542
Sales Executive	3657	1286	2660	4872	12475
Research Scientist	3858	1222	2514	5036	12630
Research Director	3717	1272	2512	5028	12529
Manufacturing Director	3612	1185	2694	4952	12443
Manager	3843	1242	2564	4924	12573
Laboratory Technician	3666	1245	2458	4864	12233
Human Resources	3678	1232	2444	4992	12346
Healthcare Representative	3873	1233	2544	4996	12646
Developer	3978	1215	2450	4876	12519
Total	37605	12387	25368	49576	124936

HR ANALYTICS DASHBOARD

Employee Retention

Gender

Female

Male

Department

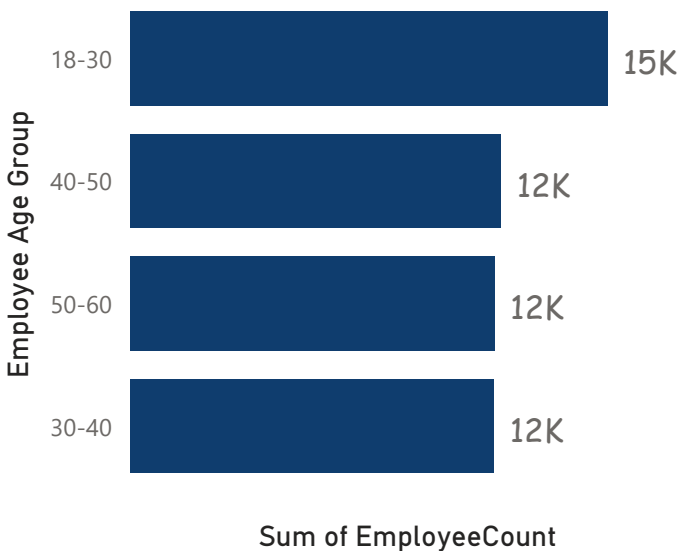
Hardware

Human Resources

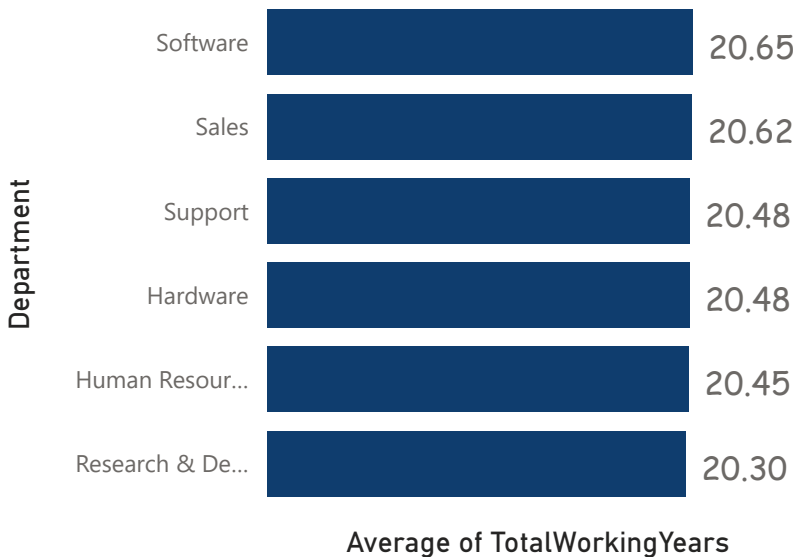
Research & Development



Sum of EmployeeCount by Employee Age Group



Average of TotalWorkingYears by Department



Avg_year at current role

5.91

Avg Working years

20.50

Avg_years at company

10.77

Over Time

No

Yes

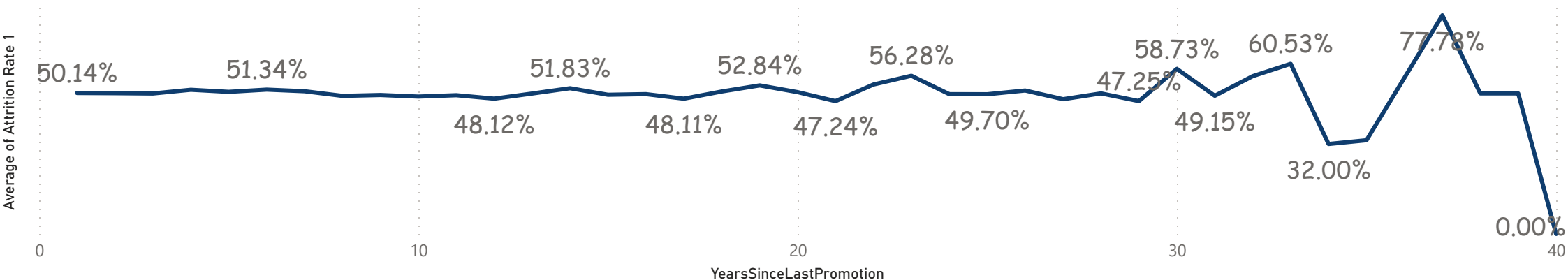
Marital Status

Divorced

Married

Single

Average of Attrition Rate by Years Since Last Promotion



HR ANALYTICS DASHBOARD

Employee Retention

Gender

Female

Male

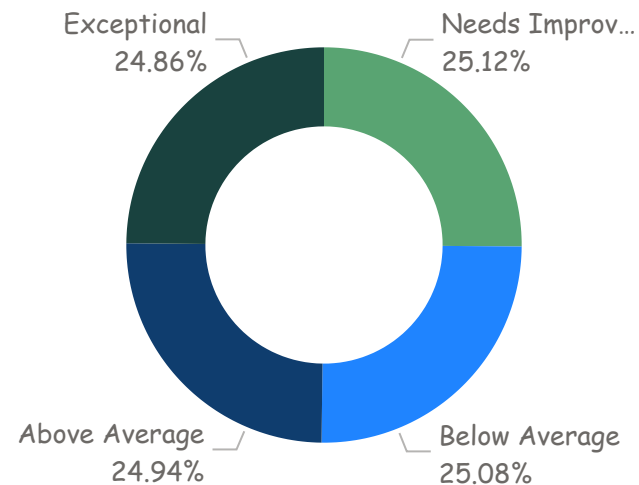
Department

Hardware

Human Resources

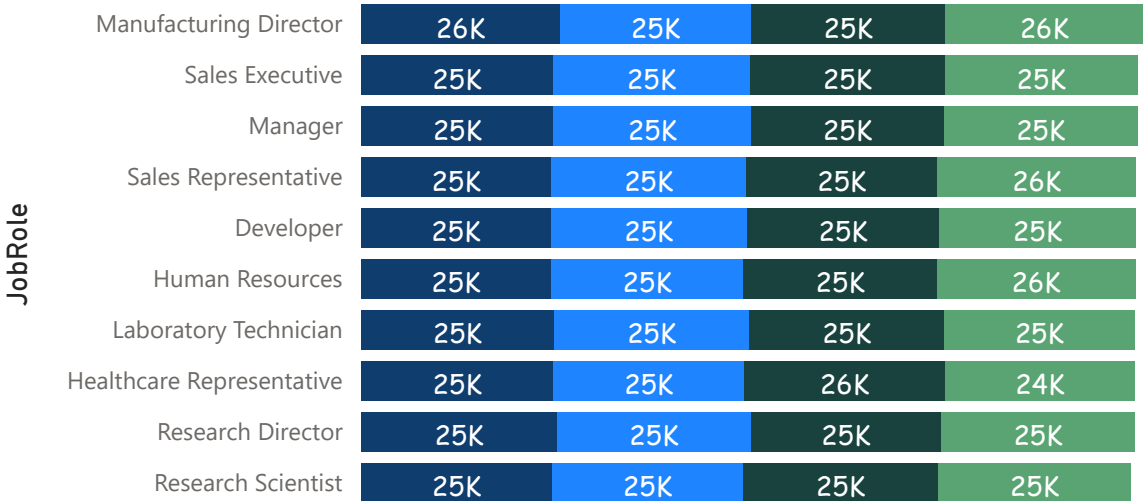
Research & Development

Average of EmployeeNumber by Employee's Performance



Average of EmployeeNumber by JobRole and Employee's Involvement

Employee's Involvement ● Actively Involved ● Involved ● Not Involved ● Rarely Involved



Job Involvement

Actively Involved

Involved

Not Involved

Rarely Involved

Average of Employee's Salary Hike by JobRole

