

HR Insights Dashboard

Apr-2022

May-2022

Jun-2022

89.75%

Present %

11.23%

WFH %

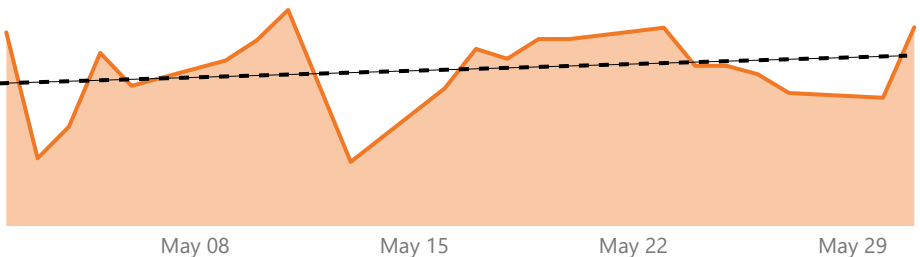
1.68%

SL %

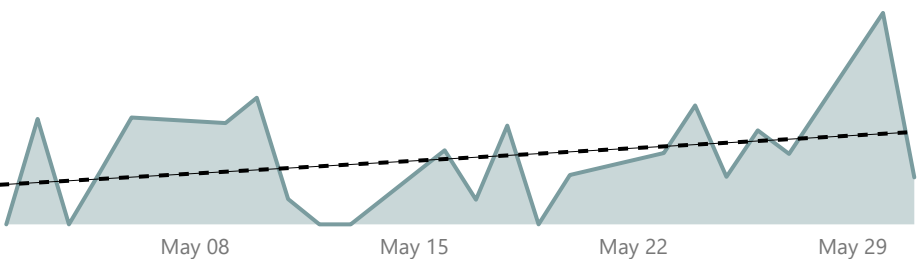
Name	Present %	WFH %	SL %
Kaylah Schultz	27.27%	50.00%	0.00%
Ayanna Atkins	59.09%	15.38%	22.73%
Finnegan Gilbert	63.64%	7.14%	0.00%
Esperanza Irwin	68.18%	0.00%	2.27%
Joel Cruz	68.18%	13.33%	0.00%
Kenley Marsh	77.27%	41.18%	11.36%
Konner Henson	77.27%	41.18%	0.00%
Madelynn Gray	77.27%	11.76%	11.36%
Rylee Mullins	77.27%	0.00%	0.00%
Trystan Ortega	77.27%	0.00%	4.55%
Nick Orozco	79.55%	8.57%	0.00%
Dean McLaughlin	81.82%	0.00%	4.55%
Emma Freeman	81.82%	5.56%	4.55%
Grace Stone	81.82%	11.11%	0.00%
Total	89.75%	11.23%	1.68%

Name	2 May, 2022	3 May, 2022	4 May, 2022	5 May, 2022
Adyson Moyer	P	P	P	P
Ana Little	P	P	PL	P
April Ayers	P	P	P	P
Athena Rios				
Ayanna Atkins	P	P	P	SL
Bo Cordova	P	P	P	P
Boston Morse	P	P	P	P
Briley Orr	P	FFL	PL	WFH
Cason David	P	P	P	P
Caylee Meadows	P	P	P	P
Chad Macias	P	LWP	LWP	P
Chris Frye	P	P	P	WFH
Cristofer Bernard	P	P	P	P

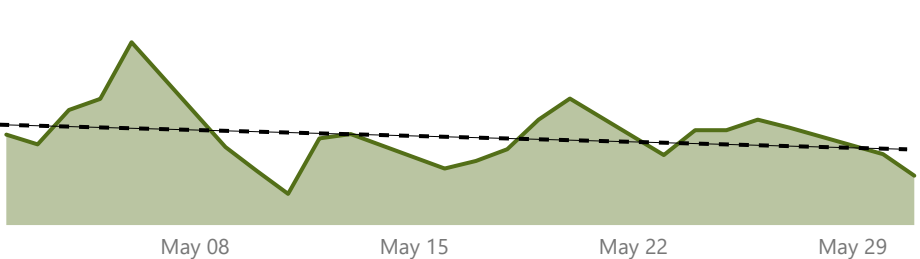
Present % by Date



SL % by Date



WFH % by Date



Day of the Week	Present %
Mon	90.74%
Thu	90.58%
Wed	90.38%
Tue	90.13%
Fri	86.54%
Total	89.75%

Day of the Week	WFH %
Fri	15.93%
Mon	9.37%
Thu	13.58%
Tue	8.71%
Wed	9.93%
Total	11.23%

Day of the Week	SL %
Mon	2.41%
Tue	2.15%
Fri	1.44%
Wed	1.12%
Thu	0.96%
Total	1.68%