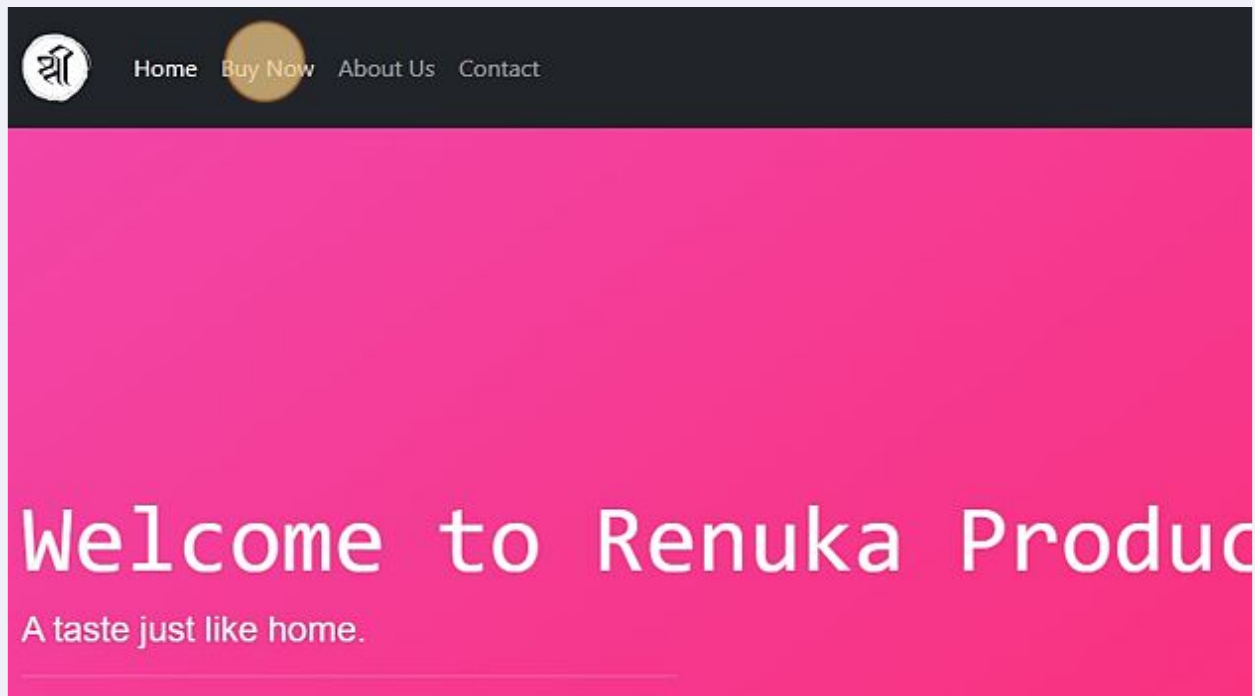


How to Place an Order on Renuka Products Website

1 Navigate to bit.ly/RProducts

2 Click "Buy Now"



3

Click this text field.

Home Buy Now About Us Contact

Billing address

First name Last name

Phone

1234567890

Email (Optional)

email@example.com

Address

4

Type Your Name


5

Click this text field.

Contact

Billing address

First name Last name

Your Name 

Phone

1234567890

Email (Optional)

email@example.com

Address

6

Type Your last name

7

Click this field.

Billing address

First name

Your Name

Last name

Your last name

Phone

1234567890

Email (Optional)

email@example.com

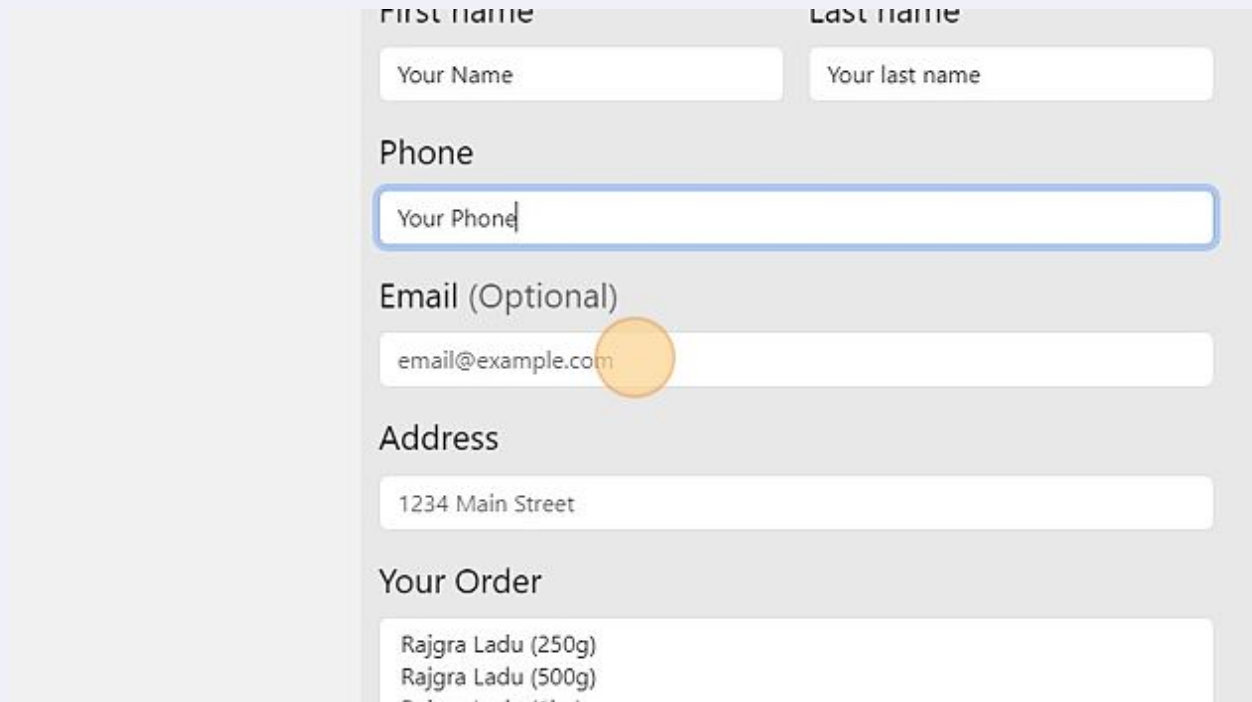
Address

1234 Main Street

8

Enter your phone no.

9 Click the email field.



The image shows a registration form with the following fields and labels:

- FIRST NAME**: Input field with placeholder text "Your Name".
- Last Name**: Input field with placeholder text "Your last name".
- Phone**: Input field with placeholder text "Your Phone".
- Email (Optional)**: Input field with placeholder text "email@example.com". An orange circle highlights this field.
- Address**: Input field with placeholder text "1234 Main Street".
- Your Order**: A list of items:
 - Rajgra Ladu (250g)
 - Rajgra Ladu (500g)

10 Enter your email

11 Click the address field

PHONE

Your Phone

Email (Optional)

Email

Address

1234 Main Street

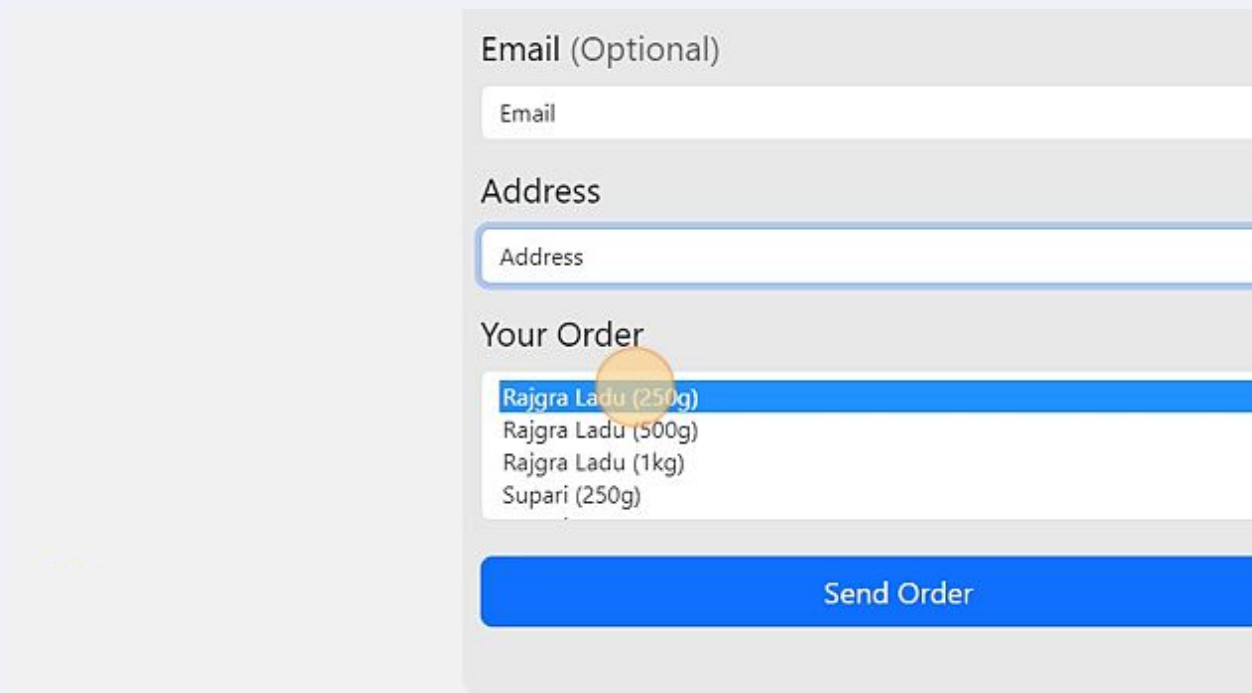
Your Order

Rajgra Ladu (250g)
Rajgra Ladu (500g)
Rajgra Ladu (1kg)
Supari (250g)

Send Order

12 Type your Address

13 Click what you want to order



The screenshot shows a web form for ordering. It has three main sections: 'Email (Optional)' with an input field, 'Address' with an input field, and 'Your Order' with a list of items. The item 'Rajgra Ladu (250g)' is highlighted with a blue background. An orange circle is placed over this item. At the bottom is a blue 'Send Order' button.

Email (Optional)

Email

Address

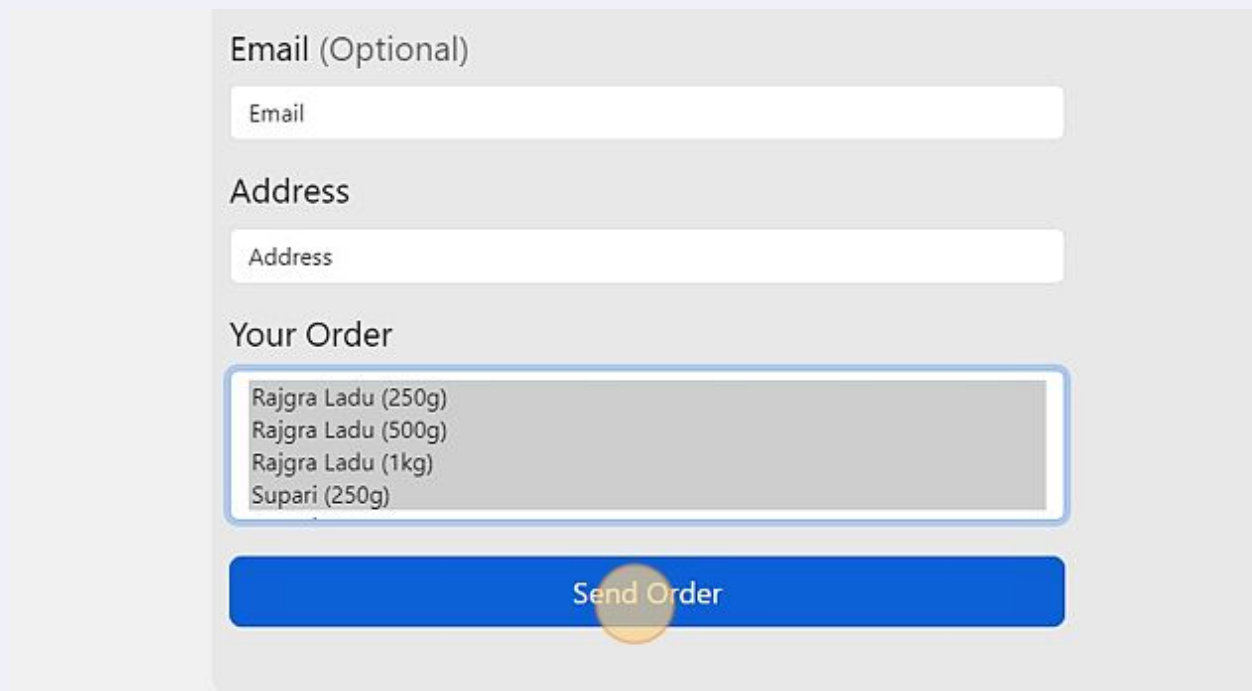
Address

Your Order

- Rajgra Ladu (250g)
- Rajgra Ladu (500g)
- Rajgra Ladu (1kg)
- Supari (250g)

Send Order

14 Click "Send Order"



This screenshot is identical to the previous one, but the 'Send Order' button at the bottom is highlighted with a blue background. An orange circle is placed over the button.

Email (Optional)

Email

Address

Address

Your Order

- Rajgra Ladu (250g)
- Rajgra Ladu (500g)
- Rajgra Ladu (1kg)
- Supari (250g)

Send Order