

MOUNTAIN VISTA HIGH SCHOOL TECHNOLOGY & ENGINEERING

SCALE:

TITLE: Front Plane of the Clevis Assembly

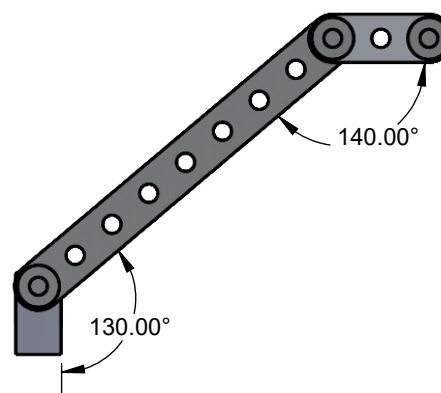

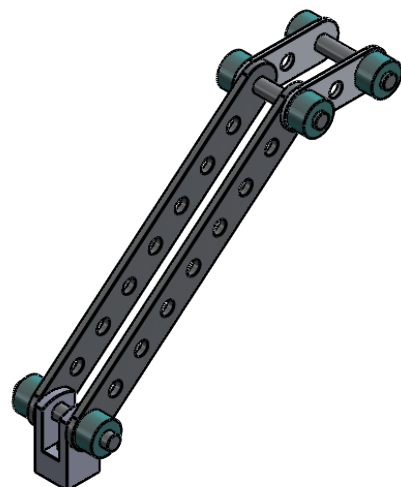
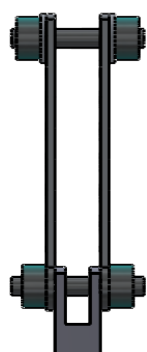
DATE:

PERIOD: #

DRAWN BY:

SHEET

1
OF 1



**All Axles are centered on the Clevis