

Patient Outcomes and Claims Insights

Date - Jan 2023 - Mar 2023

Total Patients

105K

Total Claim Amount

524M

Average Claim Amount

5.25K

Recovered patients

33K

Recovered Rate

96.40%

Month

January

February

March

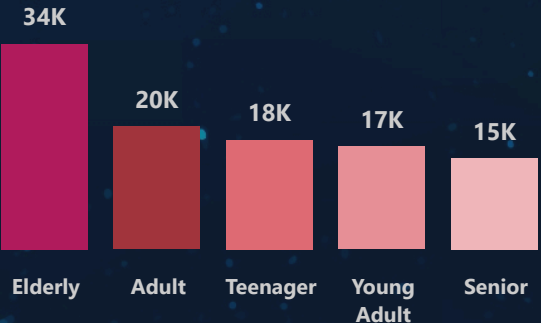
Gender

Female

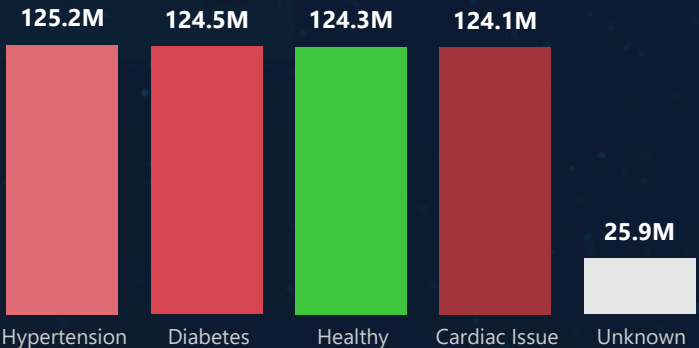
Male

Unknown


Age Group Distribution



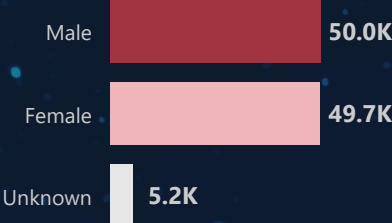
Claim Amount by Diagnosis



Patient by Diagnosis



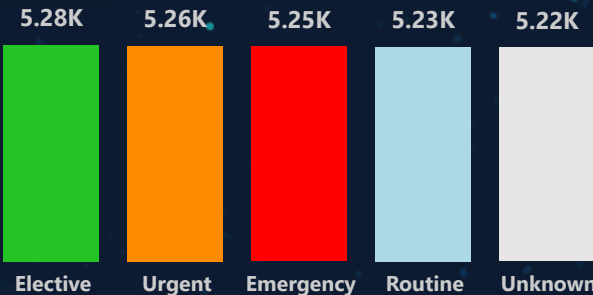
Patient by Gender



Recovery Rate (%) by Diagnosis



Average claim Amount by Admission



Top 3 Doctors

Doctor_ID	Count of Patient_ID
357.0	132
514.0	120
804.0	124

Top 5 Hospitals

Hospital_ID	Count of Patient_ID
18.0	1782
21.0	1742
3.0	1728
38.0	1736
46.0	1714

Admission Type

All

Discharge Status

All

Insurance Provider

All

Diagnosis

All



Allergies	Diagnosis	Count of Patient_ID
Dust	Cardiac Issue	4831
Dust	Diabetes	4775
Dust	Healthy	4841
Dust	Hypertension	4791
Dust	Unknown	956
None	Cardiac Issue	4650
None	Diabetes	4735
None	Healthy	4652
None	Hypertension	4695
None	Unknown	997
Nuts	Cardiac Issue	4727
Nuts	Diabetes	4692
Nuts	Healthy	4678
Nuts	Hypertension	4819
Nuts	Unknown	1017
Penicillin	Cardiac Issue	4742
Penicillin	Diabetes	4812
Penicillin	Healthy	4848
Penicillin	Hypertension	4740
Penicillin	Unknown	1033
Pollen	Cardiac Issue	4600
Pollen	Diabetes	4721
Pollen	Healthy	4747
Pollen	Hypertension	4673
Pollen	Unknown	973
Unknown	Cardiac Issue	1262
Unknown	Diabetes	1207
Unknown	Healthy	1252
Unknown	Hypertension	1261
Unknown	Unknown	273
Total		105000

Diagnosis	Admission_Type	Count of Patient_ID
Cardiac Issue	Elective	5823
Cardiac Issue	Emergency	5844
Cardiac Issue	Routine	5930
Cardiac Issue	Unknown	1205
Cardiac Issue	Urgent	6010
Diabetes	Elective	5958
Diabetes	Emergency	5895
Diabetes	Routine	5877
Diabetes	Unknown	1246
Diabetes	Urgent	5966
Healthy	Elective	5982
Healthy	Emergency	5756
Healthy	Routine	5981
Healthy	Unknown	1291
Healthy	Urgent	6008
Hypertension	Elective	5902
Hypertension	Emergency	5971
Hypertension	Routine	5987
Hypertension	Unknown	1249
Hypertension	Urgent	5870
Unknown	Elective	1237
Unknown	Emergency	1226
Unknown	Routine	1245
Unknown	Unknown	252
Unknown	Urgent	1289
Total		105000

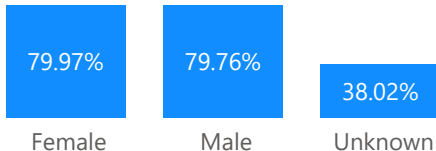
Diagnosis	Count of Patient_ID	Discharge_Status
Cardiac Issue	7924	Critical
Cardiac Issue	7816	Ongoing Treatment
Cardiac Issue	7897	Recovered
Cardiac Issue	1175	Unknown
Diabetes	7837	Critical
Diabetes	7985	Ongoing Treatment
Diabetes	7824	Recovered
Diabetes	1296	Unknown
Healthy	7921	Critical
Healthy	7861	Ongoing Treatment
Healthy	7994	Recovered
Healthy	1242	Unknown
Hypertension	7918	Critical
Hypertension	7925	Ongoing Treatment
Hypertension	7873	Recovered
Hypertension	1263	Unknown
Unknown	1610	Critical
Unknown	1681	Ongoing Treatment
Unknown	1687	Recovered
Unknown	271	Unknown

Total		105000			
Diagnosis	January	February	March	Total	
Cardiac Issue	11810	9454	3548	24812	
Diabetes	11783	9623	3536	24942	
Healthy	12076	9403	3539	25018	
Hypertension	11737	9647	3595	24979	
Unknown	2483	2011	755	5249	
Total	49889	40138	14973	105000	

96.40%

Recovery Rate (%)

Recovery Rate by Gender



Patient count

105.0K