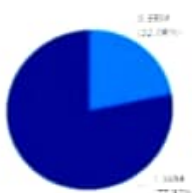


Dashboard



Analysis of commercial electricity consumption in india

Sum of latitude and Sum of longitude



Sum of Usage by States

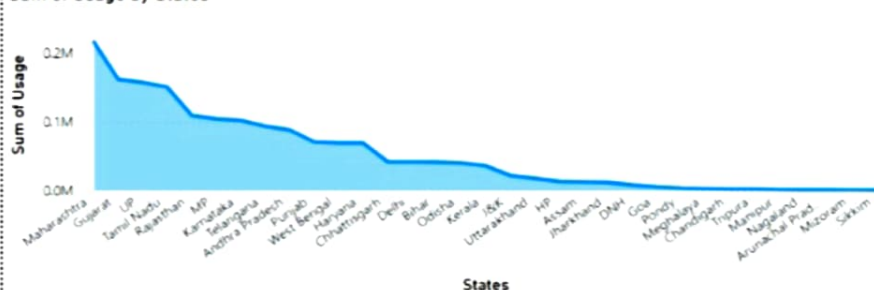


First Regions

0

(Blank)

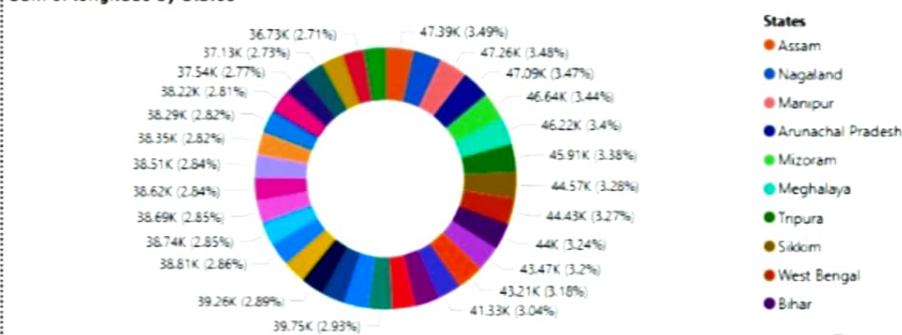
Sum of Usage by States



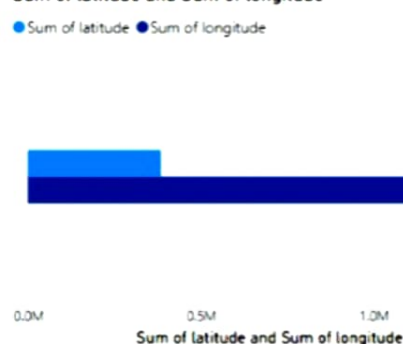
Sum of latitude by States



Sum of longitude by States

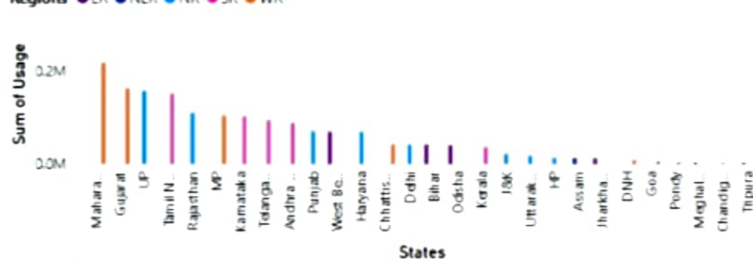


Sum of latitude and Sum of longitude



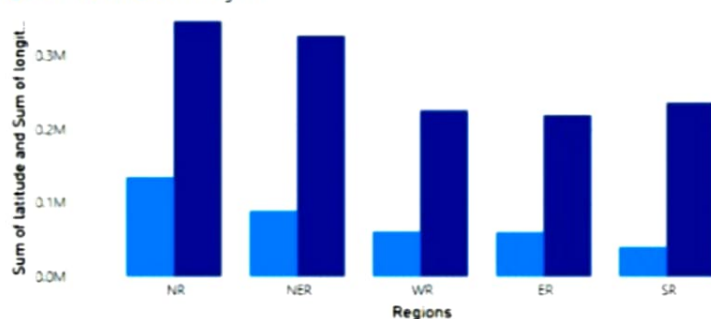
Sum of Usage by States and Regions

Regions: ER, NER, NR, SR, WR



Sum of latitude and Sum of longitude by Regions

Sum of latitude, Sum of longitude



Regions	Year	Quarter	Month	Day	Sum of longitude
ER	2019	Qtr 1	January	2	436.75
ER	2019	Qtr 1	January	3	436.75
ER	2019	Qtr 1	January	4	436.75
ER	2019	Qtr 1	January	5	436.75
ER	2019	Qtr 1	January	6	436.75
ER	2019	Qtr 1	January	7	436.75
ER	2019	Qtr 1	January	8	436.75
ER	2019	Qtr 1	January	9	436.75
ER	2019	Qtr 1	January	10	436.75
ER	2019	Qtr 1	January	11	436.75
ER	2019	Qtr 1	January	12	436.75
ER	2019	Qtr 1	January	13	436.75
ER	2019	Qtr 1	January	14	436.75
ER	2019	Qtr 1	January	15	436.75
ER	2019	Qtr 1	January	16	436.75
ER	2019	Qtr 1	January	17	436.75
ER	2019	Qtr 1	January	18	436.75
ER	2019	Qtr 1	January	19	436.75
ER	2019	Qtr 1	January	20	436.75
ER	2019	Qtr 1	January	21	436.75
ER	2019	Qtr 1	January	22	436.75
ER	2019	Qtr 1	January	23	436.75
ER	2019	Qtr 1	January	24	436.75
ER	2019	Qtr 1	January	25	436.75
ER	2019	Qtr 1	January	26	436.75
ER	2019	Qtr 1	January	27	436.75
ER	2019	Qtr 1	January	28	436.75
ER	2019	Qtr 1	January	29	436.75
ER	2019	Qtr 1	January	30	436.75
Total					13,57,707.46