

MS Corp

Specializes in interactive  
dashboards

Region

All

City

All

State

All

Quarter

Qtr 1

Qtr 3

Qtr 2

Qtr 4

Reports > Sales overview

# Sales Overview

2,297.20K

Total Sales

9.99K

Total Orders

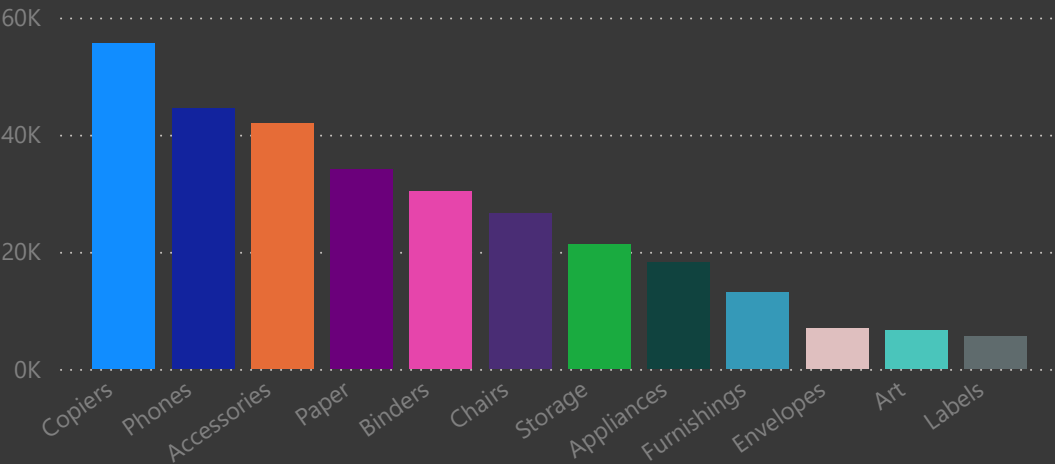
First Class

Second Class

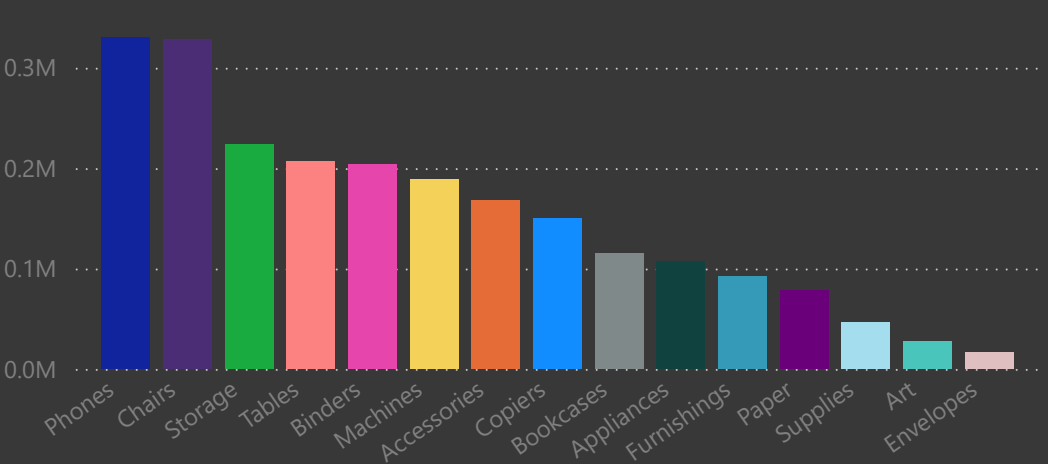
Same Day

Standard Class

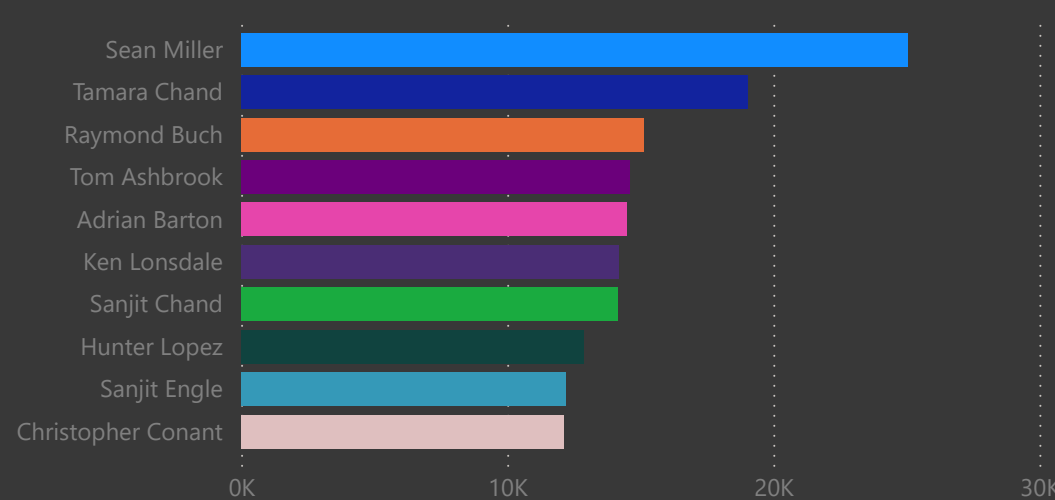
Profit by Product Category



Sales by Product Category



Top 15 Customers



Largest Sales

Order ID	Customer Name	City	Product	Sales
CA-2014-145317	Sean Miller	Jacksonville	Machines	23,459.78
CA-2016-118689	Tamara Chand	Lafayette	Copiers	17,499.95
CA-2017-140151	Raymond Buch	Seattle	Copiers	13,999.96
CA-2017-127180	Tom Ashbrook	New York City	Copiers	11,199.97
CA-2017-166709	Hunter Lopez	Newark	Copiers	10,499.97
CA-2016-117121	Adrian Barton	Detroit	Binders	9,892.74
CA-2014-116904	Sanjit Chand	Minneapolis	Binders	9,462.89
US-2016-107440	Bill Shonely	Lakewood	Machines	9,099.93
CA-2016-158841	Sanjit Engle	Arlington	Machines	8,749.95
CA-2016-143714	Christopher Conant	Philadelphia	Copiers	8,399.98