

Blinkit

Outlet Location Type

Tier 1

Tier 2

Tier 3

Outlet Size

High

Medium

Small

Item Type

Baking Goods

Breads

Breakfast

Canned

Dairy

Frozen Foods

\$1.2M

TOTAL SALES



141

AVG SALES



8523

NO OF ITEMS

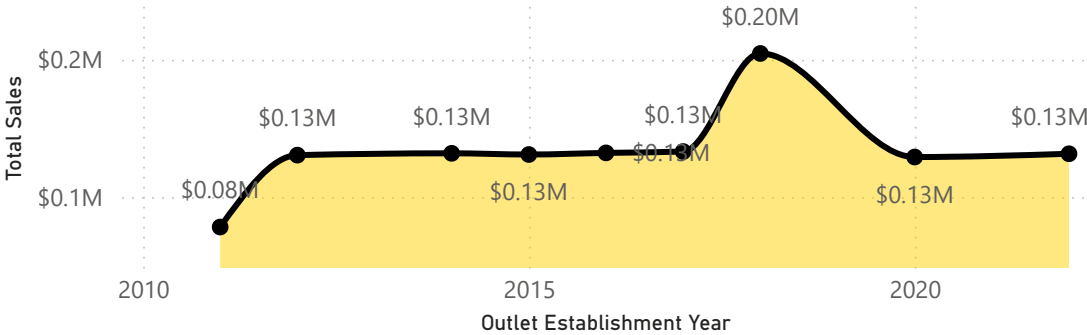


3.9

AVG RATING

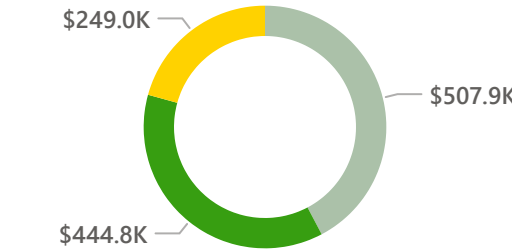


Total Sales by Outlet Establishment Year

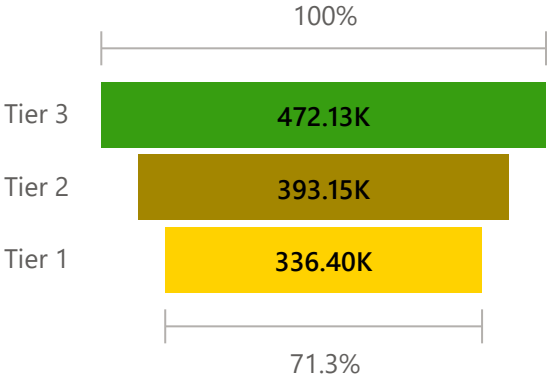


OUTLET SIZE

● Medium ● Small ● High

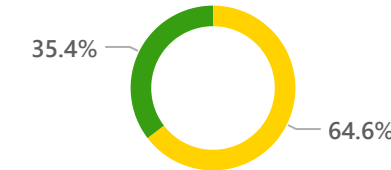


OUTLET LOCATION



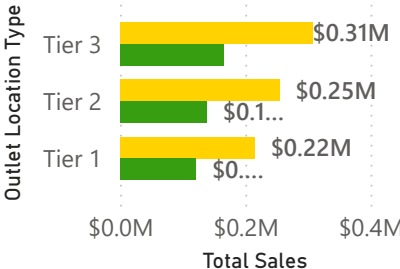
FAT CONTENT

● Low Fat ● Regular

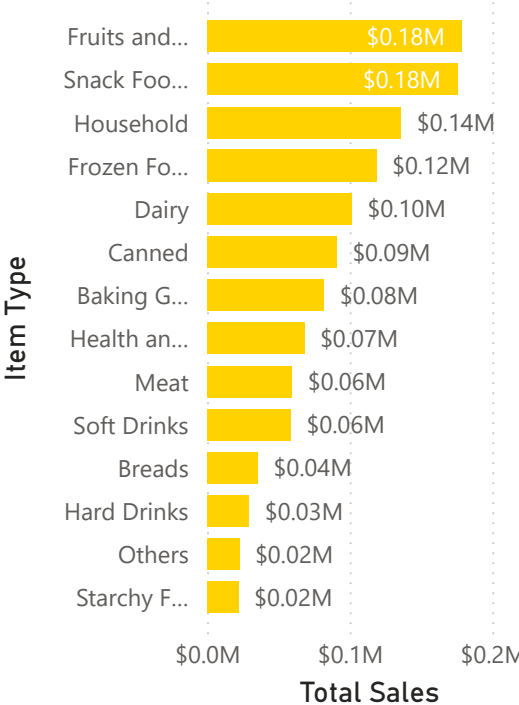


FAT BY OUTLET

Item ... ● Low Fat ● Regular



ITEM TYPE



Outlet Type	Total Sales	No of Items	Avg Sales	Avg Rating	Item Visibility
Supermarket Type3	\$130.7K	935	139.80	3.91	0.06
Supermarket Type1	\$787.5K	5577	141.21	3.92	0.06
Grocery Store	\$151.9K	1083	140.29	3.93	0.10
Supermarket Type2	\$131.5K	928	141.68	3.93	0.06
Total	\$1,201.7K	8523	140.99	3.92	0.07