

Credit Card Transaction Report

Revenue

55M

Total Interest

8M

Amount

45M

T. Count

656K

Q4

Q3

Q2

Q1

All



F

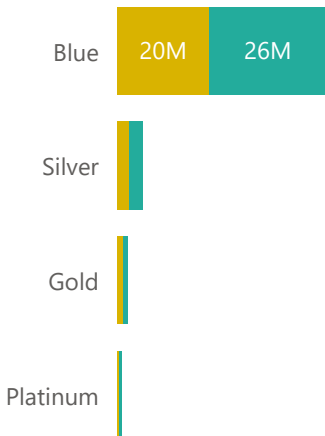
739M

M

739M

Card_Category	Sum of Revenue	Sum of Interest_Earned	Sum of Total_Trans_Amt	Sum of Total_Revolving_Bal
Blue	46139418	6495908	36957875	10616925
Silver	5586334	812083	4586746	786583
Gold	2454073	373785	2024078	257031
Platinum	1135608	161629	953314	92964
Total	55315433	7843405	44522013	11753503

Revenue by Card Type



Silver

Blue

Gold

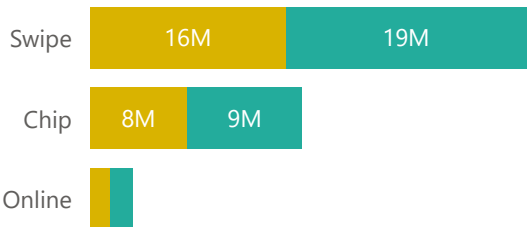
Platinum

Med

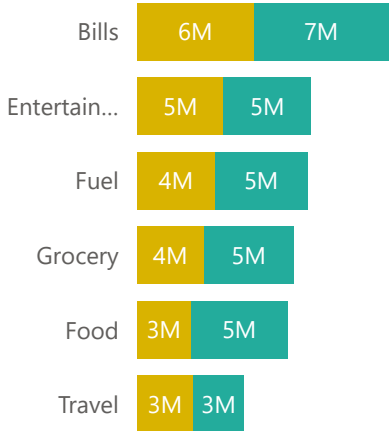
Low

High

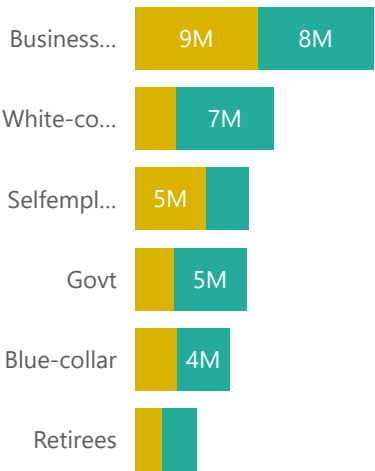
Revenue by Mode



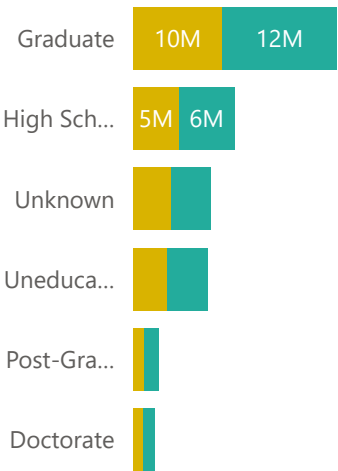
Revenue by Expenditure Type



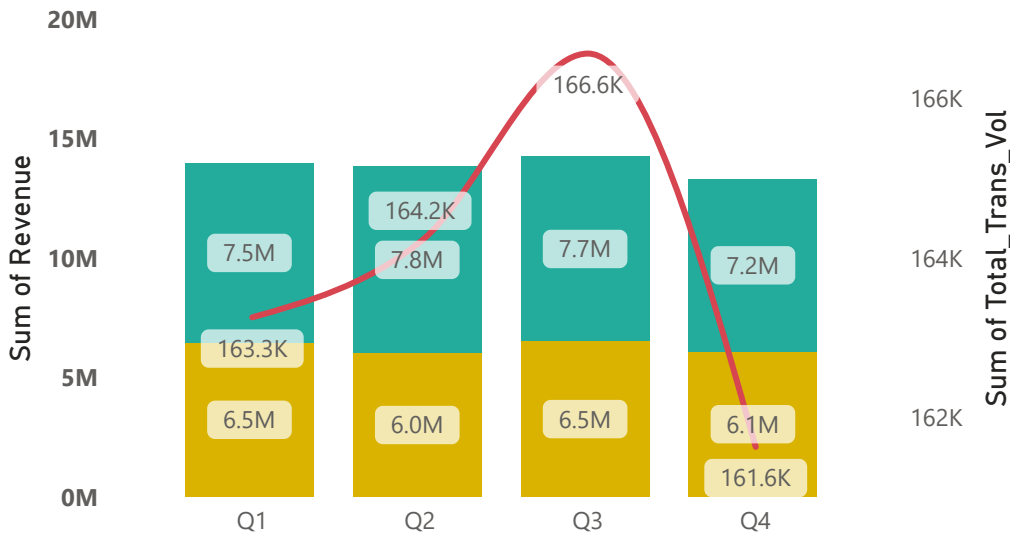
Revenue by Job



Revenue by Education



QTR Revenue and Total Trans Count



Credit Card Customer Report

Q4

Q3

Q2

Q1

All

Revenue

55M

Total Interest

8M

Income

576M

CSS

3

Avg Age

46

M

30M

F

25M

Silver

Blue

Gold

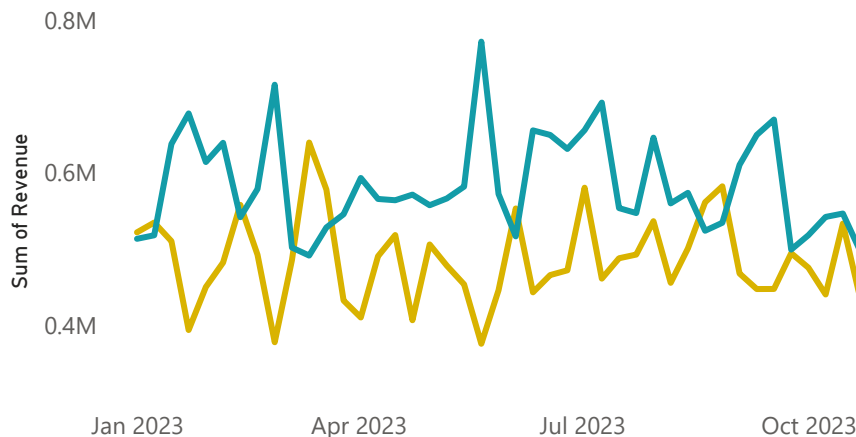
Platinum

Swipe

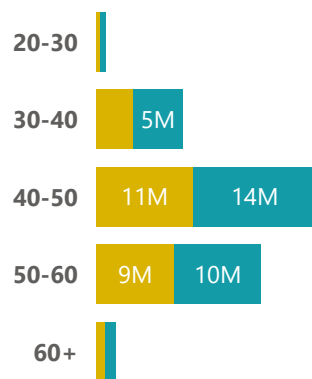
Online

Chip

Revenue by Week

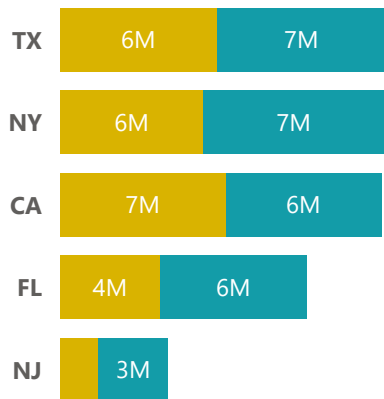


Revenue by Age Group

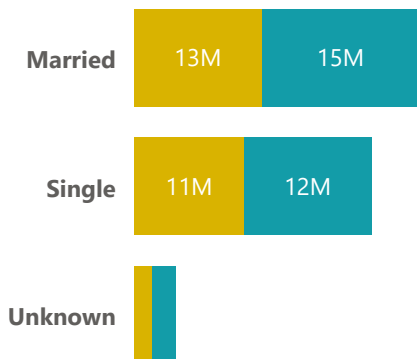


Customer_Job	Sum of Revenue	Sum of Income	Sum of Interest_Earned
Blue-collar	6904286	72262158	952808
Businessman	17387832	186959919	2539390
Govt	8111713	88773989	1160028
Retirees	4535185	48675030	630360
Selfemployeed	8261747	75313288	1119731
White-collar	10114670	103930055	1441088
Total	55315433	575914439	7843405

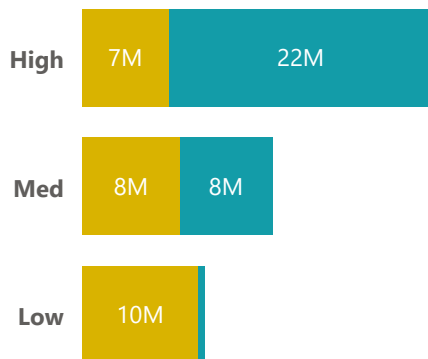
Top 5 State



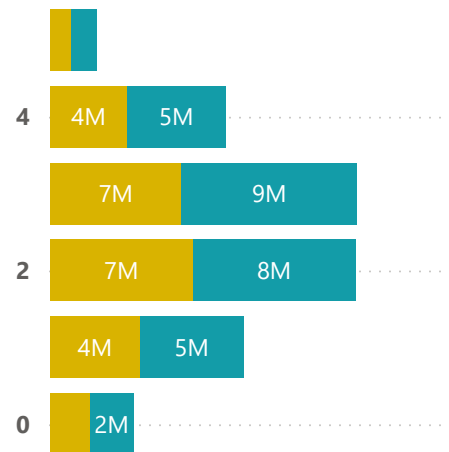
Revenue by Marital Status



Revenue by Income Group



Revenue by Dependent P



Revenue by Education

