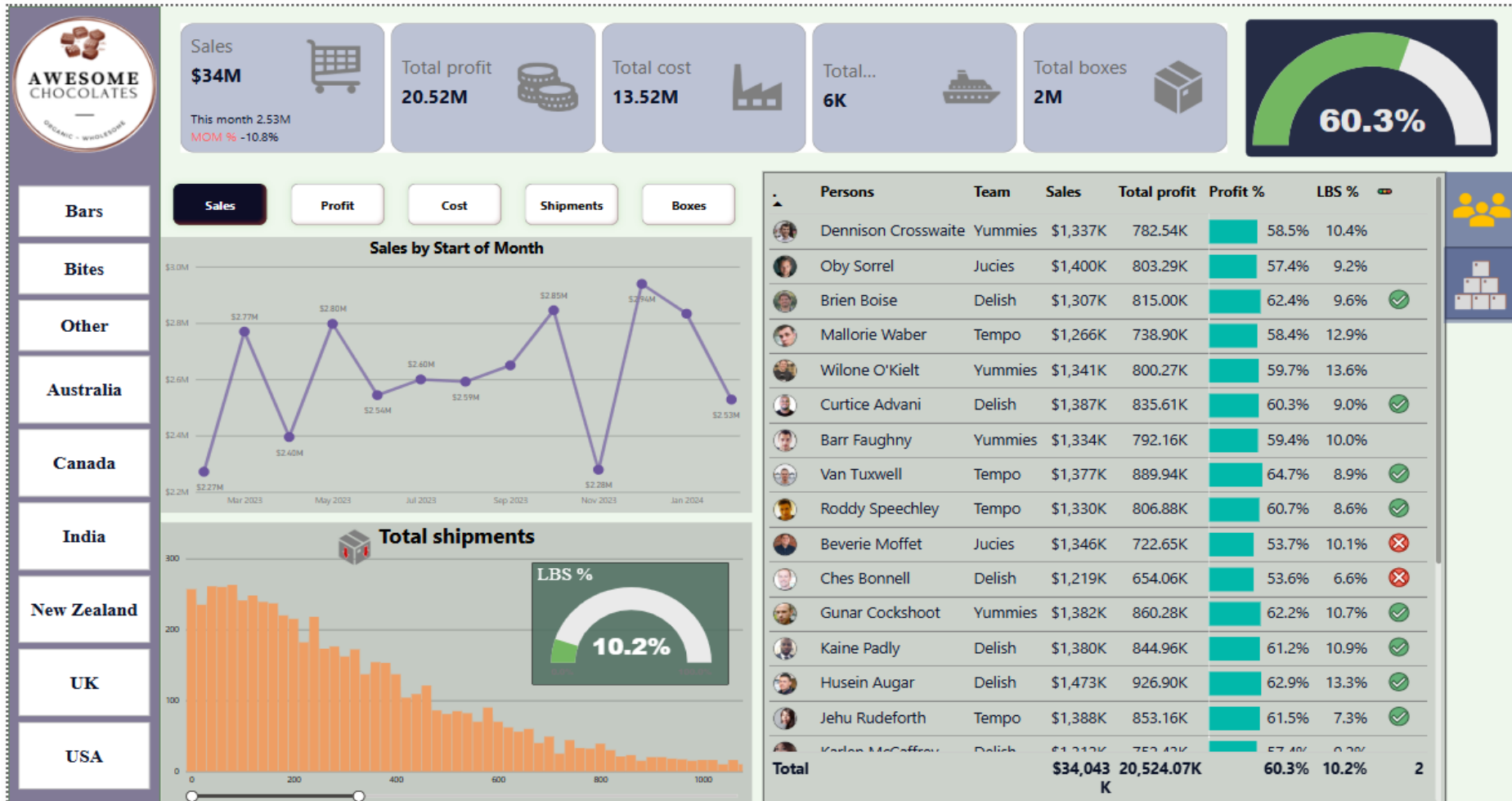
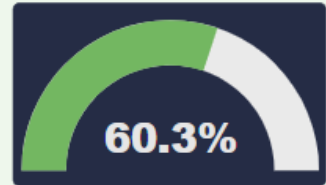
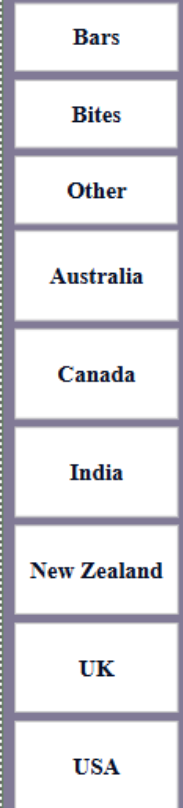


# AWESOME CHOCOLATE SALES PREDICTION































## Boxes


Month	New Job Openings (Millions)
Mar 2023	1.39M
Apr 2023	1.68M
May 2023	1.49M
Jun 2023	1.68M
Jul 2023	1.53M
Aug 2023	1.53M
Sep 2023	1.54M
Oct 2023	1.73M
Nov 2023	1.30M
Dec 2023	1.83M
Jan 2024	1.69M
Feb 2024	1.60M

The chart displays the frequency of LBS % values. The x-axis is labeled 'LBS %' and ranges from 0 to 1000. The y-axis represents frequency, ranging from 0 to 300. The bars show a high frequency of values between 0 and 200, with a peak around 100 LBS %, and then gradually decrease as the LBS % increases. An inset gauge in the top right corner indicates the average LBS % is 10.2%.

	Persons	Team	Sales	Total profit	Profit %	LBS %	
	Dennison Crosswaite	Yummies	\$1,337K	782.54K	<div></div>	58.5%	10.4%
	Oby Sorrel	Jucies	\$1,400K	803.29K	<div></div>	57.4%	9.2%
	Brien Boise	Delish	\$1,307K	815.00K	<div></div>	62.4%	9.6% 
	Mallorie Waber	Tempo	\$1,266K	738.90K	<div></div>	58.4%	12.9%
	Wilone O'Kielt	Yummies	\$1,341K	800.27K	<div></div>	59.7%	13.6%
	Curtice Advani	Delish	\$1,387K	835.61K	<div></div>	60.3%	9.0% 
	Barr Faughny	Yummies	\$1,334K	792.16K	<div></div>	59.4%	10.0%
	Van Tuxwell	Tempo	\$1,377K	889.94K	<div></div>	64.7%	8.9% 
	Roddy Speechley	Tempo	\$1,330K	806.88K	<div></div>	60.7%	8.6% 
	Beverie Moffet	Jucies	\$1,346K	722.65K	<div></div>	53.7%	10.1% 
	Ches Bonnell	Delish	\$1,219K	654.06K	<div></div>	53.6%	6.6% 
	Gunar Cockshoot	Yummies	\$1,382K	860.28K	<div></div>	62.2%	10.7% 
	Kaine Padly	Delish	\$1,380K	844.96K	<div></div>	61.2%	10.9% 
	Husein Augar	Delish	\$1,473K	926.90K	<div></div>	62.9%	13.3% 
	Jehu Rudeforth	Tempo	\$1,388K	853.16K	<div></div>	61.5%	7.3% 
	Karlson McCaffrey	Delish	\$1,313K	753.43K	<div></div>	57.4%	9.3%
Total			\$34,043K	20,524.07K		60.3%	10.2% 2







- \*\*\*
- Bars
- Bites
- Other
- Australia
- Canada
- India
- New Zealand
- UK
- USA

Sales

\$3M

This month 238.63K  
MOM % -0.6%

Total profit

1.63M

Total cost

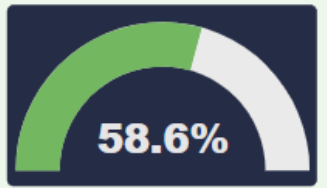
1.15M

Total...

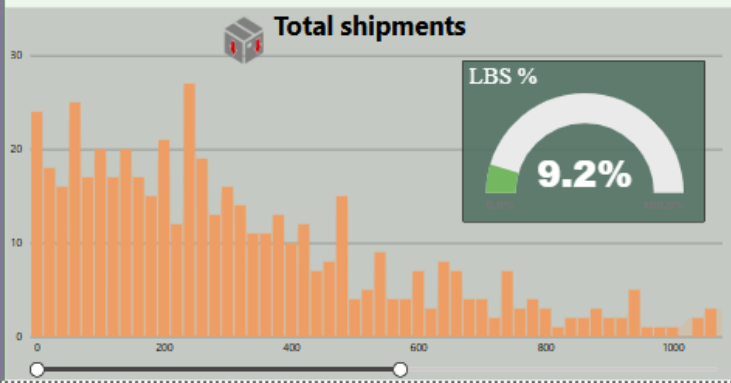
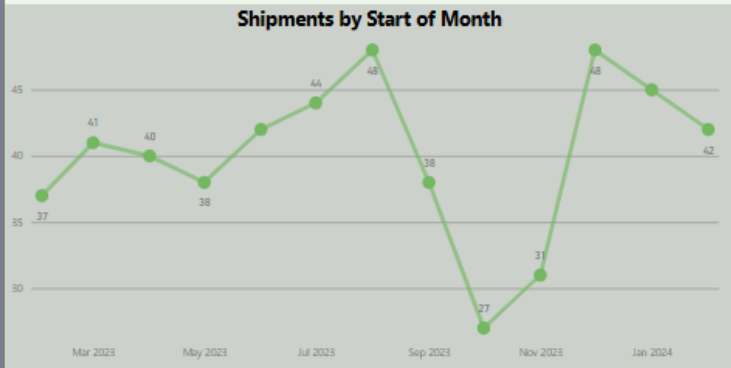
521

Total boxes

188K



- Sales
- Profit
- Cost
- Shipments
- Boxes



Product	Team	Sales	Total profit	Profit %	LBS %	
Orange Choco	Tempo	\$69K	60.09K	87.7%		✓
Smooth Silky Salty	Jucies	\$77K	65.79K	85.6%	28.6%	✓
Orange Choco	Yummies	\$104K	88.40K	85.3%		✓
Almond Choco	Jucies	\$85K	71.80K	84.6%	8.3%	✓
Milk Bars	Tempo	\$48K	40.61K	84.5%	20.0%	✓
Smooth Silky Salty	Delish	\$61K	49.16K	80.5%		✓
Smooth Silky Salty	Yummies	\$61K	49.19K	80.2%	18.2%	✓
Milk Bars	Jucies	\$73K	58.47K	80.0%	28.6%	✓
99% Dark & Pure	Tempo	\$62K	49.57K	79.8%	11.1%	✓
Orange Choco	Jucies	\$98K	75.11K	76.8%		✓
Almond Choco	Yummies	\$88K	66.61K	76.1%	16.7%	✓
99% Dark & Pure	Jucies	\$90K	67.97K	75.8%		✓
Raspberry Choco	Tempo	\$68K	49.98K	73.7%		✓
Mint Chip Choco	Tempo	\$26K	18.82K	71.5%	50.0%	✓
Smooth Silky Salty	Tempo	\$28K	19.86K	70.0%	20.0%	✓
Orange Choco	Delish	\$72K	49.48K	69.0%		✓
99% Dark & Pure	Yummies	\$73K	50.41K	69.0%		✓
Fruit & Nut Bars	Yummies	\$79K	53.73K	68.2%		✓
Total		\$2,789K	1,634.32K	58.6%	9.2%	1





Sales  
**\$34M**  
This month 2.53M  
MOM % -10.8%

Total profit  
**20.52M**

Total cost  
**13.52M**

Total...  
**6K**

Total boxes  
**2M**

60.3%

- Bars
- Bites
- Other
- Australia
- Canada
- India
- New Zealand
- UK
- USA

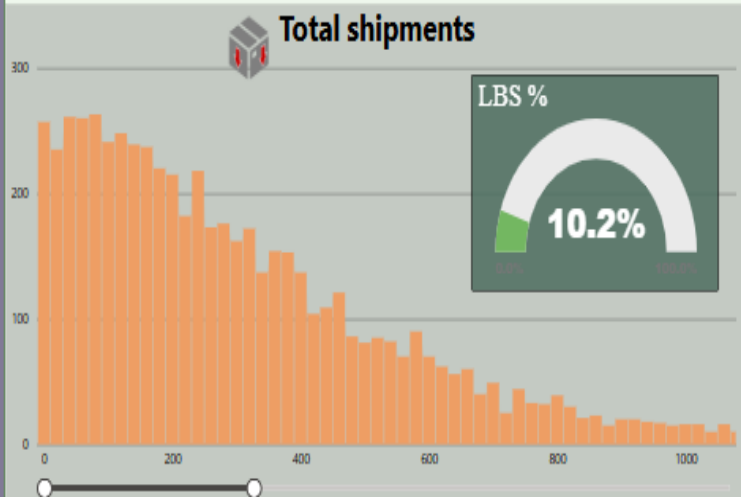
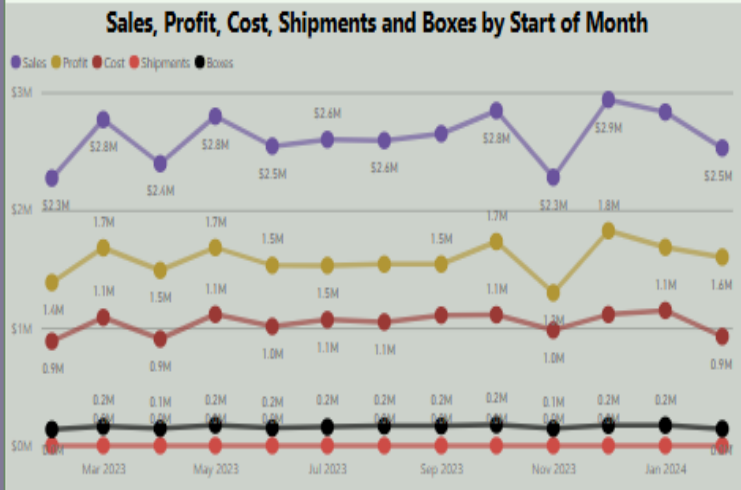
Sales

Profit

Cost

Shipments

Boxes



Product	Team	Sales	Total profit	Profit %	LBS %	
Peanut Butter Cubes	Tempo	\$432K	379.74K	87.9%	10.3%	✓
Peanut Butter Cubes	Jucies	\$550K	481.20K	87.5%	15.0%	✓
Peanut Butter Cubes	Yummies	\$502K	435.07K	86.7%	18.6%	✓
Peanut Butter Cubes	Delish	\$545K	471.66K	86.5%	8.6%	✓
Smooth Silky Salty	Jucies	\$539K	460.91K	85.6%	12.7%	✓
Smooth Silky Salty	Tempo	\$322K	273.49K	85.0%	8.8%	✓
Smooth Silky Salty	Delish	\$492K	416.18K	84.6%	5.1%	✓
Smooth Silky Salty	Yummies	\$365K	298.45K	81.9%	10.4%	✓
Orange Choco	Tempo	\$383K	307.87K	80.3%	1.9%	✓
Orange Choco	Yummies	\$410K	329.48K	80.3%	6.3%	✓
Choco Coated Almonds	Yummies	\$324K	260.04K	80.2%	10.6%	✓
Orange Choco	Jucies	\$499K	398.92K	80.0%	7.8%	✓
Manuka Honey Choco	Tempo	\$338K	267.97K	79.3%	17.9%	✓
Manuka Honey Choco	Jucies	\$533K	422.13K	79.3%	9.9%	✓
Choco Coated Almonds	Tempo	\$236K	186.89K	79.2%	10.5%	✓
Manuka Honey Choco	Yummies	\$452K	357.18K	79.1%	13.0%	✓
Milk Bars	Yummies	\$361K	285.01K	78.9%	22.1%	✓
Manuka Honey Choco	Delish	\$517K	404.39K	78.2%	19.5%	✓
Total		\$34,043 K	20,524.07K	60.3%	10.2%	2

