



## FILTER PANEL

Outlet Location Ty...

All

Outlet Size

All

Item Type

All



\$1.20M  
TOTAL SALES



\$141  
AVG SALES



8523  
NO OF ITEMS

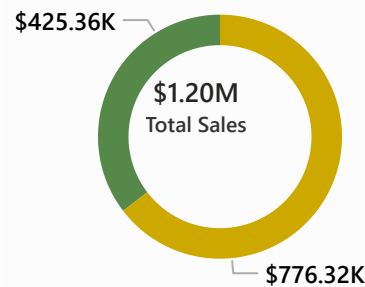


3.9  
AVG RATING



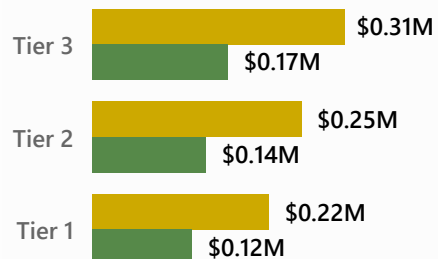
### FAT CONTENT

Low Fat Regular



### FAT BY OUTLET

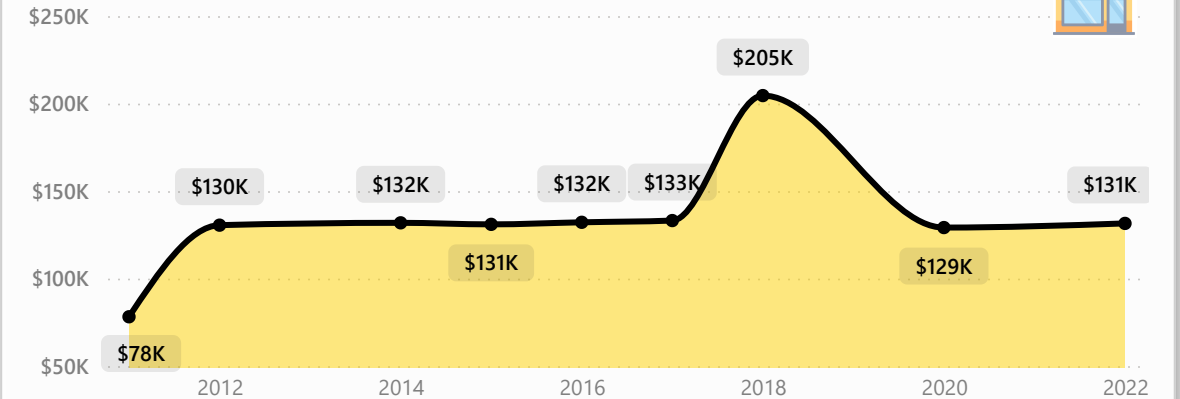
Low Fat Regular



### ITEM TYPE

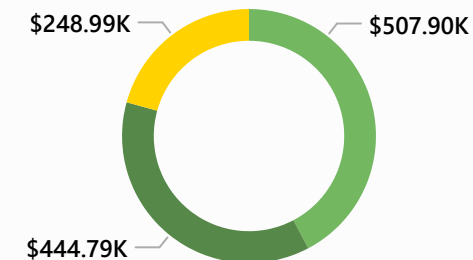


### OUTLET ESTABLISHMENT

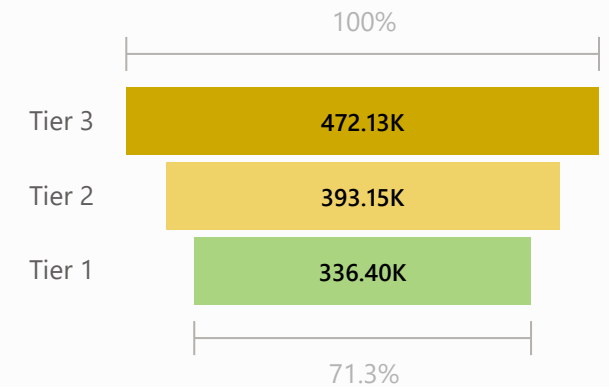


### OUTLET SIZE

Medium Small High



### OUTLET LOCATION



### OUTLET TYPE

Outlet Type	Total Sales	No of Items	Avg Sales	Avg Rating	Item Visibility
Supermarket Type2	\$131.48K	928	\$142	4	0.06
Supermarket Type1	\$787.55K	5577	\$141	4	0.06
Grocery Store	\$151.94K	1083	\$140	4	0.10
Supermarket Type3	\$130.71K	935	\$140	4	0.06