

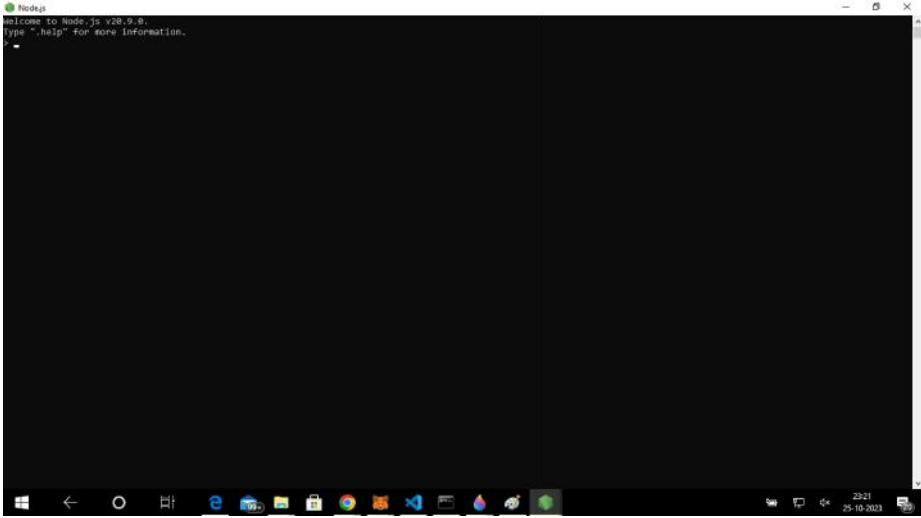
Project Development Phase

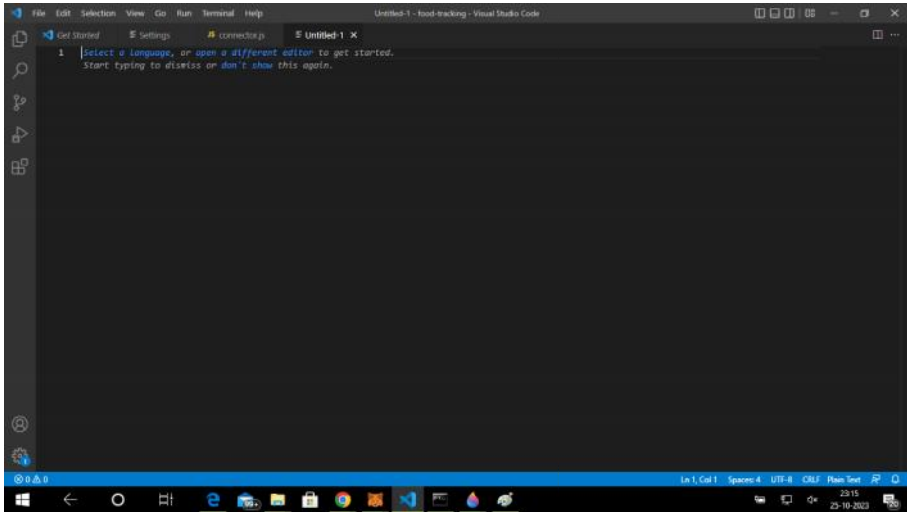
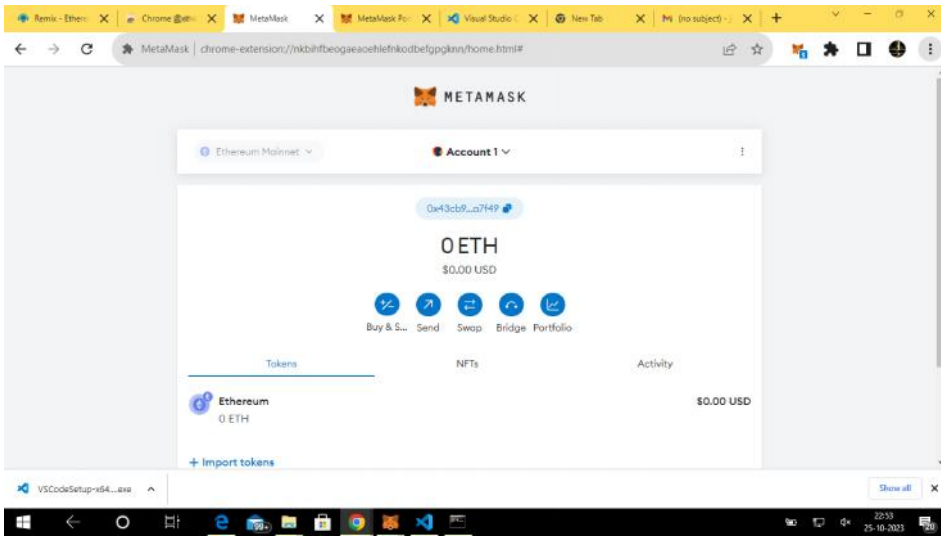
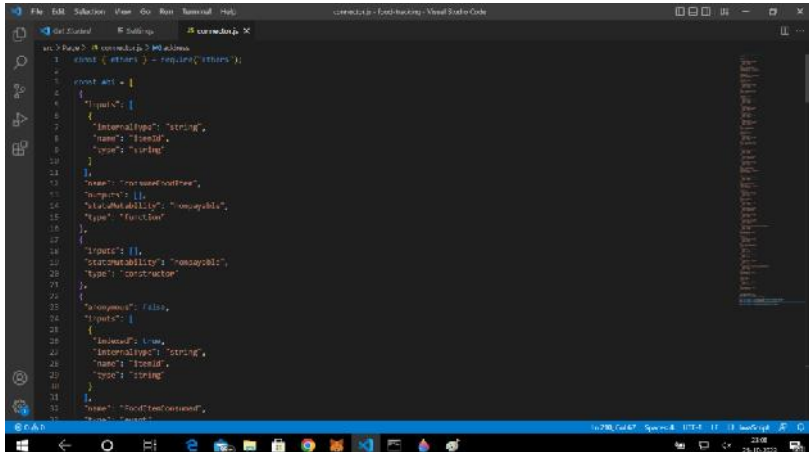
Model Performance Test

Date	21 October 2023
Team ID	NM2023TMID01635
Project Name	Project – Food Tracking System using Blockchain
Maximum Marks	10 Marks

Model Performance Testing:

Project team shall fill the following information when working for blockchain.

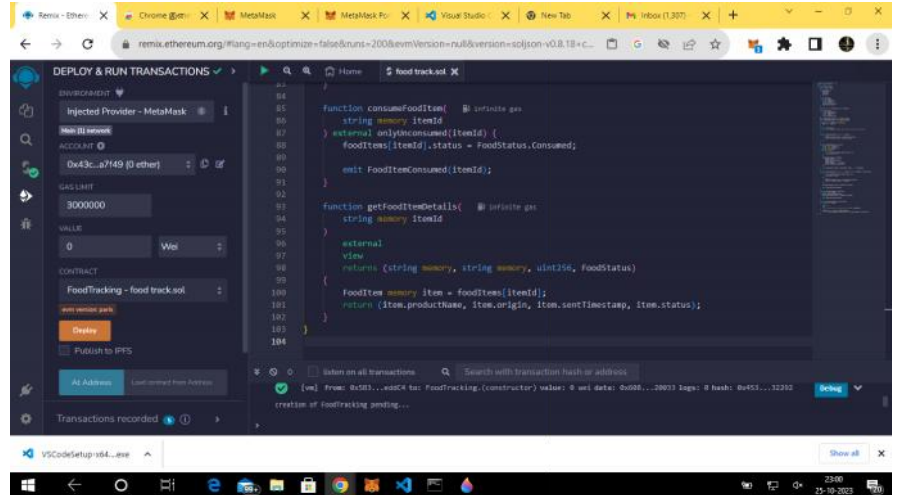
S.No	Parameter	Values	Screenshot
1.	Information gathering	Setup all the Prerequisite: 1.Node js	 A screenshot of a terminal window titled 'Node.js'. The terminal displays the following text: 'Welcome to Node.js v20.9.0.', 'Type ".help" for more information.', and a prompt '>'. The terminal background is black with white text. The Windows taskbar is visible at the bottom of the screen, showing various application icons and the system clock indicating 23:21 on 25-10-2023.

		2.VS code	
		3.Metamask	
2.	Extract the zip files	Open to vs code	

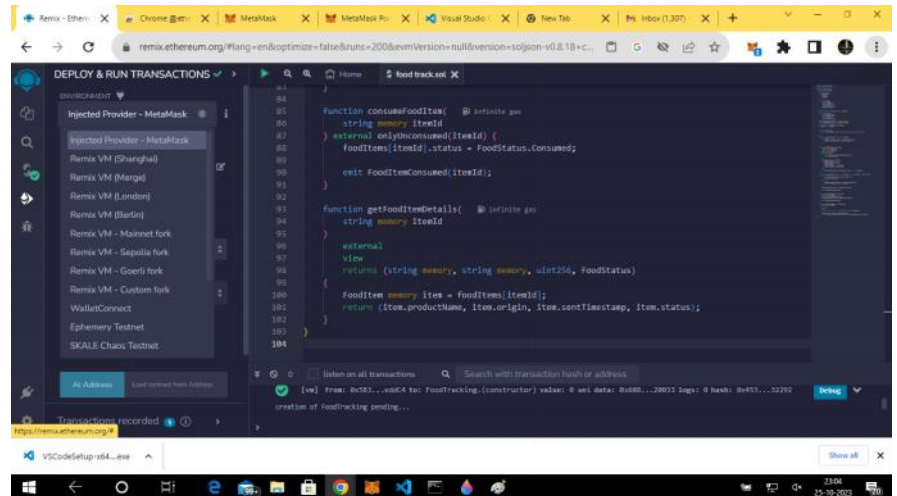
3.

Remix Ide platform
exploring

Deploy the
smart
contract
code



Deploy and
run the
transaction.
By selecting
the
environment
- inject the
MetaMask.



4.	Open file explorer	<p>Open the extracted file and click on the folder.</p> <p>Open src, and search for utiles.</p> <p>Open cmd enter commands</p> <p>1.npm install</p> <p>2.npm bootstrap</p> <p>3. npm start</p>	
5.	{LOCALHOST IP ADDRESS}	copy the address and open it to chrome so you can see the front end of your project.	