

Credit Card Customer Report

Q1

Q2

Q3

Q4

Week Start Date

All

Revenue

\$55M

Total Interest

\$8M

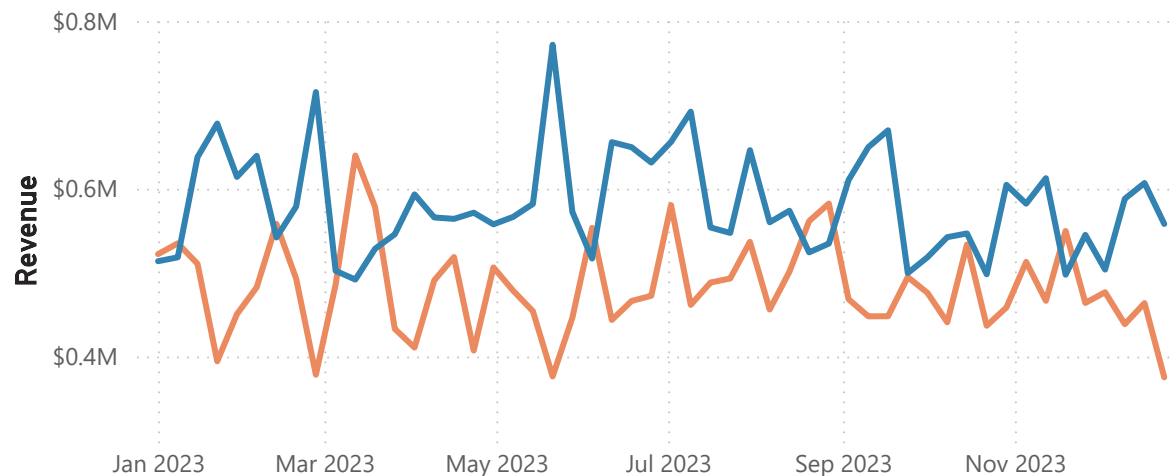
Income

\$576M

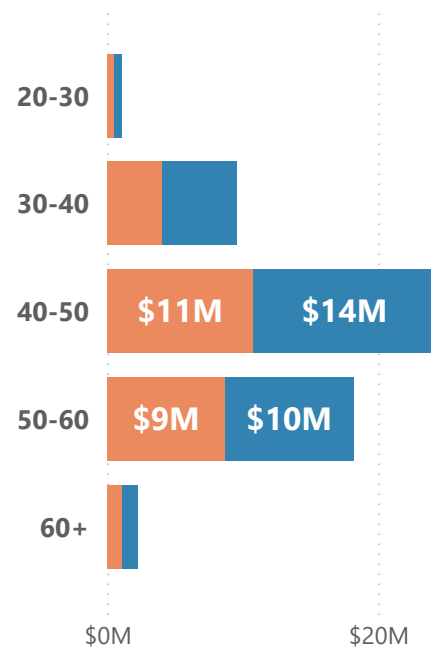
Rating

3.19

Weekly Revenue by Gender



Revenue by Age group



M

\$30M

F

\$25M

Blue

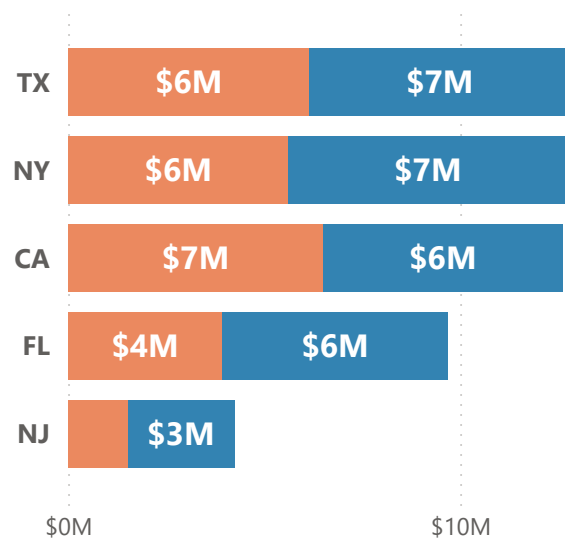
Gold

Platinum

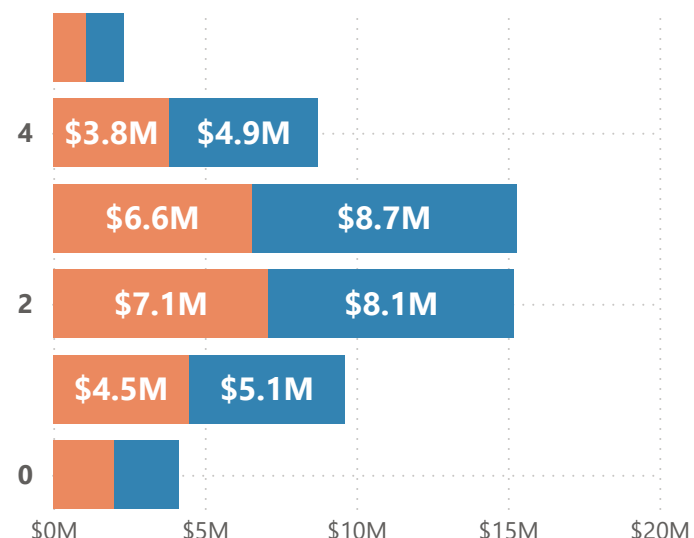
Silver

Customer_Job	Revenue	Interest_Earned	Sum of Income
Blue-collar	\$6,904,279	\$952,801	\$72,262,158
Businessman	\$17,387,832	\$2,539,390	\$186,959,919
Govt	\$8,111,701	\$1,160,016	\$88,773,989
Retirees	\$4,535,184	\$630,359	\$48,675,030
Selfemployed	\$8,261,758	\$1,119,742	\$75,313,288
White-collar	\$10,114,656	\$1,441,074	\$103,930,055
Total	\$55,315,410	\$7,843,382	\$575,914,439

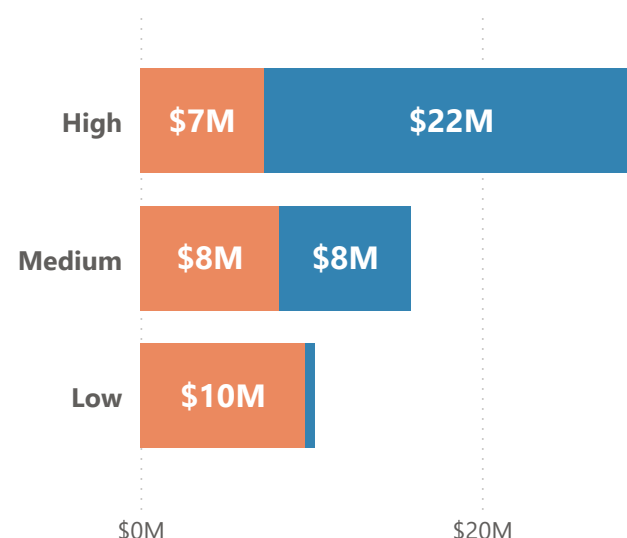
Revenue by Top 5 States



Revenue by Dependent



Revenue by Income gp



Revenue by Education Level

