


		<div>ALCOHOL AND TOBACCO TAX AND TRADE BUREAU</div> <div>TAX DETERMINED (In Barrels)*</div> <div>Beer removed for consumption or sale including beer removed tax determined for consumption or sale in a tavern or on brewery premises</div> <div>23-Mar-18</div>										
STATE	2007	2008	2009	2010	2011	2012	2013	2014	2015**	2016**	2017**	
AK	2,415.76	2,067.69	2,263.65	1,929.15	2,251.02	2,312.43	2,155.60	2,114.97	4,511.48	13,315.93	15,649.51	
AL	658.60	723.53	238.60	161.24	0.00	46.50	130.55	226.25	6,109.99	23,810.78	27,651.36	
AR	1,246.00	1,328.35	1,279.34	1,331.85	1,124.98	1,265.93	558.14	657.12	1,609.38	6,091.89	9,499.40	
AZ	15,668.09	14,857.81	15,640.69	16,800.24	19,897.83	19,165.96	18,763.52	17,173.00	29,869.10	41,613.95	43,712.65	
CA	63,557.26	61,172.74	54,504.99	58,276.38	65,069.70	64,239.95	60,559.56	65,035.40	124,974.70	201,066.01	248,521.97	
CO	48,316.88	48,528.59	49,895.79	50,584.87	60,811.37	57,966.73	60,133.43	72,839.26	121,814.79	141,312.55	142,288.21	
CT	2,993.33	2,205.67	2,075.57	1,988.38	2,530.80	1,876.05	1,770.05	1,447.60	13,218.19	10,705.61	18,811.61	
DC	2,905.21	2,957.74	2,948.61	3,574.26	1,676.54	1,572.75	2,250.90	4,504.30	7,207.31	8,969.72	9,277.98	
DE	2,396.49	2,005.33	2,205.38	2,308.99	2,541.38	2,718.28	2,868.28	2,771.70	5,865.02	7,647.56	8,954.17	
FL	8,376.90	7,078.61	6,426.66	7,554.46	6,761.68	6,817.80	6,440.29	6,585.28	38,265.32	88,092.72	113,566.64	
GA	3,949.61	3,751.97	3,038.61	4,165.69	4,248.35	3,480.30	4,647.37	4,432.32	17,920.74	30,539.97	36,601.97	
HI	2,728.47	1,875.20	1,578.85	1,680.25	1,886.65	2,084.01	1,972.63	1,380.60	4,131.20	5,623.03	8,421.60	
IA	6,202.53	6,817.26	6,487.26	6,597.31	6,808.03	6,515.51	6,003.19	5,676.54	17,866.34	29,975.60	47,348.70	
ID	4,246.57	3,385.10	3,195.88	4,089.04	5,305.86	5,376.69	4,675.48	4,573.66	13,809.09	7,812.70	8,764.29	
IL	17,948.66	17,941.55	17,090.05	20,051.70	22,028.03	23,229.73	26,271.03	91,311.09	46,217.44	72,776.50	96,985.03	
IN	7,748.24	8,775.27	9,190.01	10,589.68	11,063.82	13,120.19	13,119.35	16,356.60	32,880.57	36,829.47	40,270.61	
KS	7,207.89	7,386.89	6,970.03	7,579.85	8,113.96	7,821.78	7,415.82	7,461.26	6,624.10	9,095.51	11,111.75	
KY	4,235.65	5,205.78	5,672.58	5,289.92	4,597.34	4,949.54	6,460.08	6,234.52	7,183.35	16,546.76	25,012.71	
LA	1,455.94	1,421.57	1,513.57	1,775.20	1,535.77	1,606.10	1,723.51	1,579.10	6,238.54	9,478.39	14,193.09	
MA	10,501.79	10,612.91	11,547.20	12,231.98	10,142.24	10,298.65	12,570.98	10,352.16	18,915.57	78,787.14	71,308.10	
MD	8,744.83	6,787.24	7,577.58	7,525.49	7,559.49	6,958.28	7,771.25	7,534.65	17,339.14	23,190.15	27,405.42	
ME	4,725.47	5,094.65	5,528.07	6,978.09	6,717.44	7,404.90	7,960.51	7,501.97	14,981.92	27,827.95	36,085.65	
MI	20,441.09	21,484.83	22,590.99	23,176.79	23,766.64	25,243.93	28,431.97	31,218.34	55,195.44	100,487.69	110,010.52	
MN	8,776.75	8,568.38	7,928.92	8,360.51	9,205.09	11,376.94	11,984.66	12,425.12	35,484.79	50,565.24	57,107.17	
MO	12,709.32	14,793.83	13,213.42	13,289.38	14,315.99	14,047.28	12,949.37	13,379.38	18,369.10	27,933.48	27,722.27	
MS			5.81	12.58	3.23	40.12	0.00	0.00	6,197.57	6,899.51	7,504.02	
MT	100.34	1,039.61	1,827.57	2,944.97	3,806.30	4,375.87	4,373.97	5,997.94	25,759.63	30,906.36	34,049.45	
NC	13,480.81	14,561.53	14,406.80	20,184.07	20,768.59	17,604.53	21,871.66	19,005.47	52,073.41	106,408.50	113,168.26	
ND	609.06	648.33	626.62	731.62	772.39	817.70	1,374.55	1,346.63	2,322.25	2,809.64	5,287.38	
NE	5,259.89	3,927.23	5,007.46	5,392.27	6,111.78	5,596.83	6,392.80	3,651.12	6,340.13	9,731.87	14,868.05	
NH	3,964.37	4,543.38	4,645.59	5,272.03	5,912.51	6,262.36	6,077.87	6,006.92	8,634.11	16,905.67	26,766.46	
NJ	5,127.00	4,958.40	4,944.87	5,642.15	5,500.47	5,385.10	5,535.97	5,907.92	19,453.22	35,059.60	46,652.56	
NM	5,818.64	7,263.27	8,925.99	12,544.54	13,349.80	13,875.29	13,652.70	13,396.75	14,181.52	14,793.89	17,972.50	
NV	15,040.24	15,454.08	14,003.16	15,618.93	15,819.59	15,331.77	14,612.82	16,234.04	21,635.99	17,457.76	13,490.94	
NY	11,320.37	12,354.42	12,034.50	11,614.30	14,572.00	18,110.04	24,800.93	38,325.34	44,491.79	57,825.54	72,923.16	
OH	7,119.78	8,070.58	7,718.23	8,426.00	9,229.08	11,293.61	11,632.86	12,905.42	30,296.19	50,547.69	68,427.59	
OK	3,905.71	3,115.11	2,621.87	2,580.03	2,354.06	2,198.78	2,381.47	2,459.74	9,930.51	9,525.21	9,870.47	
OR	16,962.21	20,091.20	23,391.44	27,650.00	32,250.56	34,755.42	37,006.39	33,472.70	88,028.35	110,352.94	121,426.13	
PA	20,048.89	20,690.29	24,100.19	26,916.15	32,025.24	33,773.09	31,943.35	30,228.30	44,275.02	55,589.65	64,816.03	
RI	908.37	940.31	692.41	788.29	901.31	716.47	830.80	987.13	961.74	5,280.88	6,716.45	
SC	3,492.61	3,250.91	2,901.18	3,091.56	3,037.92	2,904.66	2,711.72	3,131.64	11,328.32	30,163.30	29,784.13	
SD	946.52	879.82	860.25	1,186.62	824.63	773.45	909.14	1,336.27	1,731.45	3,217.49	5,544.92	
TN	10,370.86	12,092.40	11,977.06	13,633.63	9,702.23	10,103.13	9,965.75	9,220.38	18,757.66	35,673.47	38,004.31	
TX	7,133.91	9,670.24	9,814.02	10,556.49	10,299.17	8,503.31	9,242.60	9,471.81	62,757.74	101,466.52	134,192.39	
UT	6,300.55	6,446.05	5,941.77	5,226.60	5,238.62	4,595.18	3,953.10	5,875.72	4,302.44	6,283.83	8,391.41	
VA	11,810.66	11,976.19	12,379.87	12,732.37	12,098.41	10,414.51	12,450.88	12,352.47	36,003.33	68,666.78	108,714.91	
VT	3,489.62	3,486.81	3,587.06	3,661.94	3,263.23	2,216.50	2,563.85	2,692.34	10,792.93	13,299.51	19,774.72	
WA	19,697.39	17,195.23	17,651.64	19,965.32	18,205.29	17,362.29	17,770.87	18,066.36	45,357.11	78,538.88	91,329.51	
WI	15,433.97	14,919.93	14,700.40	16,669.97	19,882.13	18,853.61	19,250.29	17,885.54	34,649.49	55,487.79	64,904.85	
WV	865.02	608.65	78.00	7.16	0.00	14.85	422.15	420.50	3,653.33	6,766.41	7,129.94	
WY	322.24	2,135.61	2,518.90	2,681.61	3,178.55	3,528.21	3,544.63	3,133.63	5,403.20	14,370.22	20,617.48	
total	459,686.36	467,148.07	467,964.96	513,621.90	549,067.09	550,902.89	574,860.64	668,284.27	1,275,921.04	2,014,125.21	2,408,610.40	



* Data compiled from Line 15, Column B (Form TTB 5130.9, Brewer's Report of Operations) +
Line 10 (Form TTB 5130.26, Quarterly Brewer's Report of Operations) (formerly Brewpub Report of Operations)

5130.9 Line 15: Removed for consumption or sale (Bottling/Case)
5130.26 Line 10: Beer tax-determined for use in the tavern on brewery premises

** Increases due to upsurge in the growth of new craft breweries

		ALCOHOL AND TOBACCO TAX AND TRADE BUREAU									
		Taxable Volume of Bottles and Cans*									
		(In Barrels)									
		23-Mar-18									
State	2007	2008	2009	2010	2011	2012	2013	2014	2015	2016	2017
AK	79,423.93	81,218.75	89,762.16	80,889.21	94,781.57	105,416.32	112,008.59	129,181.74	126,309.22	115,823.75	109,652.22
AL					658.96	2,485.79	6,634.43	9,521.26	10,543.00	9,977.46	11,779.07
AR	996.65	1,206.73	1,269.26	1,445.82	1,382.06	8.00	8.00	800.09	872.11	1,737.10	7,295.70
AZ	6,333.37	6,980.87	7,383.27	10,380.26	14,057.56	18,411.25	22,318.65	29,645.05	44,032.85	59,031.78	66,483.94
CA	20,276,679.66	20,082,718.48	19,452,836.45	19,095,643.27	18,204,514.85	18,940,276.02	17,838,853.36	18,052,809.23	17,701,780.59	17,569,308.63	16,669,538.06
CO	21,992,825.69	24,182,900.40	21,095,113.55	18,742,266.67	18,820,319.55	19,267,902.29	18,549,122.13	18,035,909.80	17,755,216.77	18,105,206.85	17,964,830.08
CT	2,874.84	1,985.86	3,152.59	4,822.66	5,578.56	6,372.31	21,549.90	50,874.70	80,241.60	85,586.12	118,767.89
DC		732.36	629.61	184.80	332.23	1,727.77	3,546.13	4,265.73	9,222.28	9,485.89	8,679.10
DE	39,964.25	57,376.89	73,743.37	89,753.27	109,745.27	129,493.68	148,156.85	167,806.22	176,483.90	174,130.96	214,555.74
FL	8,039,385.65	8,301,524.51	9,028,726.18	9,232,548.52	9,380,672.31	9,738,023.02	9,521,482.11	9,439,058.04	9,842,764.82	10,028,963.53	9,755,187.06
GA	14,117,629.75	14,460,115.55	15,110,122.41	14,321,565.18	14,700,163.67	15,000,803.63	14,681,673.20	13,929,282.27	12,869,372.66	13,468,949.41	13,440,447.28
HI	2,892.23	3,244.23	5,154.78	7,518.77	12,683.85	13,350.64	13,208.44	13,039.35	17,643.83	24,101.03	30,194.62
IA	1,213.72	1,951.71	2,714.54	3,817.78	4,178.10	4,309.38	5,519.98	8,090.96	6,886.79	4,303.13	5,121.93
ID	4,644.64	4,710.76	4,765.33	6,143.50	6,407.47	9,112.66	11,093.10	14,718.98	15,257.78	15,422.23	16,068.46
IL	686,411.86	735,775.96	920,737.45	935,134.49	911,312.40	786,867.40	944,038.45	946,826.09	1,177,503.56	1,281,395.63	1,120,009.71
IN	74,919.14	7,626.27	9,704.30	13,724.96	19,393.24	32,664.02	37,750.09	48,204.65	55,466.71	67,624.00	72,344.83
KS	250.42	749.00	1,869.36	4,887.37	9,179.79	9,537.42	11,226.90	15,852.43	19,051.11	17,069.96	16,123.88
KY	117,259.02	76,976.90	76,927.25	68,413.44	58,747.18	70,540.28	78,440.18	86,161.38	99,595.65	97,413.84	115,167.63
LA	49,881.91	53,303.39	58,728.33	71,390.80	81,163.65	98,359.97	101,715.41	109,386.36	109,962.30	104,479.26	102,180.93
MA	48,378.10	51,229.45	64,333.05	72,352.47	91,092.86	107,665.45	127,282.86	133,223.43	140,674.77	168,617.48	227,507.37
MD	47,397.98	47,959.13	48,841.34	63,027.57	74,120.55	75,360.92	89,731.45	104,085.75	113,778.85	110,105.25	109,556.20
ME	82,130.69	76,817.87	74,021.63	88,631.90	114,906.50	124,123.97	122,877.92	132,025.53	136,646.89	136,065.27	126,135.75
MI	65,621.64	83,937.28	95,754.44	129,159.89	198,151.04	284,832.91	272,746.16	419,973.01	542,697.93	630,694.91	781,664.02
MN	187,203.48	223,517.81	221,315.48	212,445.88	259,668.58	232,657.19	253,317.42	285,724.01	314,887.35	305,430.57	328,876.58
MO	13,897,374.55	14,124,480.48	13,429,771.56	12,455,434.53	12,278,066.32	12,808,818.03	12,586,027.39	12,366,680.51	12,493,739.84	12,567,319.73	12,108,505.49
MS	61.48	1,952.64	3,521.57	5,188.87	6,646.41	8,051.63	10,044.08	13,409.98	11,793.55	8,237.78	6,798.97
MT	33,890.82	32,902.39	36,322.98	42,673.97	50,457.49	53,243.54	56,224.96	64,538.30	71,159.76	65,207.68	67,226.51
NC	6,954,288.19	6,717,728.97	7,129,633.14	6,943,748.84	6,600,785.11	6,735,801.22	6,515,751.81	6,311,112.23	6,341,549.69	3,389,539.45	876,886.93
ND							133.11	1,363.95	1,891.37	771.99	1,480.51
NE	1,514.32	1,792.16	2,575.65	4,950.25	5,885.50	6,780.45	2,073.18	12,738.17	10,792.33	13,944.91	13,914.72
NH	2,735,565.87	2,786,576.49	2,817,627.46	2,885,016.06	2,734,941.12	2,927,305.84	2,854,790.85	2,745,595.26	2,856,383.87	2,837,839.95	2,746,078.75
NJ	6,786,713.68	6,600,357.44	6,522,536.49	6,920,666.14	5,908,969.19	4,572,952.86	4,264,380.69	4,316,395.59	3,221,454.37	2,660,433.24	2,439,018.10
NM	3,578.14	4,447.60	6,387.49	9,364.70	14,169.83	17,164.28	18,327.17	26,140.30	30,487.22	29,126.65	38,350.28
NV	216.58	234.05	700.47	939.85	1,790.02	3,647.33	4,561.27	6,322.08	6,091.00	6,477.36	8,418.87
NY	6,695,785.34	6,997,372.81	6,307,846.95	6,376,824.80	5,779,655.18	6,832,275.59	7,166,945.25	6,749,799.40	7,218,516.11	7,555,530.53	7,507,639.43
OH	18,093,553.98	18,015,059.22	17,920,640.25	18,272,288.93	18,312,552.08	17,318,045.77	16,646,929.63	17,044,931.31	18,060,472.31	18,130,886.35	17,733,218.04
OK	1,415.28	1,186.99	2,284.47	2,937.63	3,593.60	3,706.66	3,141.24	5,620.53	6,990.95	8,597.36	8,032.06
OR	463,171.18	524,814.27	581,456.86	659,065.27	772,698.31	848,065.57	937,521.77	1,036,589.35	1,089,613.20	1,124,515.37	1,019,683.45
PA	2,100,671.91	2,238,872.56	2,262,763.16	2,685,440.45	3,128,166.80	3,411,033.49	4,005,887.40	4,246,712.36	4,140,992.46	3,853,670.66	3,637,388.46
RI	84.50	78.00	76.00	1,613.00	1,692.00	2,021.32	4,181.58	4,949.18	5,592.76	6,646.02	15,628.91
SC	2,663.67	3,475.55	4,733.84	6,346.93	10,771.16	12,903.66	17,725.52	21,211.65	24,319.79	20,753.29	20,973.93
SD			97.60	97.60	424.14	619.70	785.06	823.65	1,028.03	935.83	1,132.85
TN	28.65	292.08	98.75	112.10	1,051.89	380,277.00	560,336.92	696,681.85	1,073,651.26	1,116,453.27	1,294,714.77
TX	18,789,638.88	18,671,765.96	19,020,183.48	18,985,409.81	18,934,858.19	17,941,441.31	18,373,013.26	18,841,742.38	18,151,237.17	18,582,286.52	18,110,663.30
UT	20,537.96	22,701.49	22,586.94	28,681.77	40,477.43	62,120.44	80,300.79	101,610.11	117,512.50	124,719.01	126,456.78
VA	13,677,700.70	14,083,265.00	13,471,382.64	12,809,681.79	12,531,661.75	13,408,374.35	12,891,463.92	12,259,344.53	11,190,928.41	11,211,279.68	12,675,322.03
VT	197,799.34	219,875.42	217,101.35	248,184.49	289,840.71	273,965.87	271,560.29	258,101.46	264,417.40	220,195.37	201,787.29
WA	135,954.63	130,485.73	126,287.74	128,996.61	121,471.16	116,944.26	125,917.12	140,925.38	163,346.76	139,649.07	141,268.21
WI	7,394,929.60	7,202,790.46	9,095,536.35	10,240,080.70	9,002,320.57	8,884,190.43	9,038,409.69	9,100,215.78	9,090,297.72	9,142,816.33	9,189,721.78
WV	1,144.66	1,277.63	734.00	569.55	120.33	23.18	87.86	43.45	60.86	40.86	15.6
WY	1,826.80	1,666.38	1,851.16	1,649.54	1,916.37	2,580.15	2,755.25	2,447.42	3,409.94	6,946.93	7,393.61
total	163,914,429.33	166,930,011.93	165,432,246.88	162,972,112.66	159,708,194.46	161,692,656.22	159,413,578.77	158,542,512.22	157,014,623.95	155,415,745.23	151,415,887.68

* Data compiled from Line 14, Column F + Line 15, Column F from Form TTB 5130.9, Brewer's Report of Operations
Line 14: Removed for consumption or sale (Bottling/Case)
Line 15: Removed tax-determined for consumption or sale to tavern on brewery premises (Bottling/Case)

<div>  <div>ALCOHOL AND TOBACCO TAX AND TRADE BUREAU</div> <div>Taxable Volume of Barrels and Kegs* (In Barrels)</div> <div>23-Mar-18</div>  </div>											
State	2007	2008	2009	2010	2011	2012	2013	2014	2015	2016	2017
AK	48,706.76	50,920.35	52,278.05	54,395.32	58,519.66	65,679.13	68,867.58	73,823.62	74,606.28	69,473.78	66,217.06
AL		157.33	459.88	547.69	1,810.06	6,453.45	11,747.74	13,749.96	11,465.23	11,846.23	8,716.57
AR	892.27	882.83	1,081.95	1,318.17	1,144.17	125.94	1,078.21	2,787.48	6,965.83	9,058.30	3,754.97
AZ	16,159.29	18,635.98	18,303.18	24,410.52	32,848.92	44,792.72	59,074.04	80,214.06	74,997.94	71,863.70	70,369.43
CA	2,031,592.76	2,005,517.01	2,070,667.22	2,198,550.10	2,166,028.35	2,272,768.96	2,388,676.84	2,330,092.84	2,220,498.84	2,165,833.96	2,144,580.39
CO	2,203,524.91	2,564,428.26	2,285,814.82	2,279,812.02	2,277,201.65	2,290,799.82	2,177,094.68	2,207,491.04	2,083,226.02	1,898,362.52	1,560,985.12
CT	3,347.21	3,851.71	5,471.25	6,823.23	8,033.77	6,849.69	20,486.04	33,903.03	38,194.71	47,595.20	91,759.81
DC					1,366.16	4,257.53	5,934.43	8,335.80	8,925.18	9,664.33	8,165.04
DE	19,561.75	25,709.65	37,560.36	48,117.54	57,886.92	65,524.44	75,629.27	82,037.96	83,489.86	78,225.11	74,403.02
FL	1,168,248.81	1,188,745.72	1,297,356.04	1,247,064.73	1,287,687.46	1,289,450.36	1,260,567.42	1,242,022.65	1,245,516.38	1,186,318.43	1,172,084.57
GA	370,951.41	412,159.15	578,799.07	518,567.58	482,677.65	480,930.15	545,302.04	489,713.84	463,799.45	533,283.65	499,703.70
HI	12,167.94	13,159.64	13,292.91	15,488.55	19,606.37	19,391.33	18,107.58	21,582.44	25,424.30	28,641.98	32,067.39
IA	1,621.63	2,113.46	2,634.37	3,780.36	6,320.58	8,572.43	13,243.72	21,448.89	15,321.13	7,700.13	10,480.85
ID	6,120.91	6,279.71	6,797.91	6,834.92	7,749.54	11,316.83	15,294.81	17,477.57	16,864.87	16,296.75	17,022.91
IL	33,285.69	39,678.85	46,856.93	63,152.26	64,148.06	60,573.70	68,420.11	145,486.79	214,051.58	243,183.00	227,849.94
IN	8,462.19	11,103.64	14,744.42	23,055.64	36,461.47	48,867.09	61,510.42	66,614.28	66,387.49	68,150.00	62,341.23
KS	1,167.72	1,521.34	1,857.82	3,107.42	5,670.63	4,768.33	6,125.65	7,418.78	8,041.30	9,585.41	9,691.73
KY	3,259.96	4,568.13	5,312.00	8,190.89	9,276.72	11,795.65	19,416.85	24,748.10	30,952.49	30,049.37	32,458.90
LA	25,891.84	28,163.29	34,585.32	43,767.95	53,422.01	56,196.18	62,679.68	69,442.53	72,007.58	61,638.35	53,089.23
MA	77,178.19	79,385.94	84,522.98	98,121.54	119,862.81	131,474.98	126,580.10	128,941.15	149,185.25	138,987.97	158,209.84
MD	21,163.30	23,321.62	24,036.23	29,123.06	38,254.66	46,213.33	52,907.04	58,176.63	64,705.32	68,486.52	69,714.09
ME	38,834.04	42,649.45	47,649.73	58,015.64	77,600.43	97,285.94	110,683.11	116,113.35	117,491.36	120,823.77	116,582.25
MI	59,678.65	74,309.35	94,996.80	118,799.27	148,703.06	185,386.44	227,414.70	297,520.14	330,798.01	329,891.64	347,333.87
MN	56,176.96	62,497.37	67,335.83	79,534.59	101,033.14	115,956.35	133,102.69	154,949.51	154,250.32	159,728.02	158,434.17
MO	1,648,121.55	1,527,439.40	1,382,551.86	1,183,200.36	1,119,507.94	1,019,244.02	942,359.26	891,963.11	881,247.94	913,652.28	838,431.42
MS	2,468.14	2,329.33	3,585.07	5,258.34	6,867.94	6,481.96	6,907.14	7,726.08	5,999.23	5,060.32	4,474.17
MT	34,436.33	36,944.52	35,824.92	41,261.22	46,957.49	50,865.95	54,321.28	58,998.91	53,876.38	50,679.09	47,196.87
NC	905,166.19	834,274.14	766,996.13	903,892.92	1,010,647.87	1,054,976.57	988,300.04	971,829.71	991,004.06	561,127.20	285,887.29
ND							590.57	2,601.31	3,456.60	1,867.45	349,187.87
NE	3,623.24	3,524.26	4,091.47	5,688.77	7,000.95	7,244.52	3,840.44	13,753.51	10,422.01	14,472.86	13,928.55
NH	355,237.90	331,130.43	338,988.75	341,517.58	364,000.89	365,463.83	381,402.55	367,976.50	347,827.51	317,004.98	292,540.18
NJ	518,953.23	489,576.07	487,051.21	544,599.19	559,276.11	502,680.99	443,199.05	447,843.58	423,001.17	376,621.44	367,728.90
NM	6,123.00	5,965.50	7,739.68	7,838.24	10,594.14	12,803.35	15,093.44	21,957.12	26,192.78	27,804.17	34,733.93
NV	14,658.54	14,809.07	13,983.77	14,741.33	7,871.97	4,993.73	5,702.72	8,085.97	5,161.63	8,279.46	10,871.80
NY	795,940.87	749,430.78	650,087.06	583,310.58	604,493.47	668,632.48	674,239.50	596,752.77	589,153.27	566,871.56	519,575.61
OH	1,684,507.38	1,708,860.22	1,895,495.69	2,033,529.73	1,886,886.80	1,790,342.28	1,726,077.24	1,643,427.98	1,628,062.64	1,457,112.02	1,383,108.87
OK	561.61	939.98	2,578.47	3,395.64	4,025.32	4,826.95	4,840.77	6,110.00	4,539.32	5,642.57	5,409.25
OR	267,558.25	302,197.16	325,659.16	341,505.24	357,821.43	375,659.57	415,935.76	479,575.19	489,128.91	477,381.22	641,503.34
PA	594,726.99	772,329.90	953,285.76	998,172.50	1,081,543.30	1,168,462.04	1,172,679.83	1,244,846.05	1,156,462.98	1,035,752.73	946,030.75
RI	3,112.50	2,347.00	2,430.00	3,236.99	3,371.00	4,104.34	5,174.14	4,551.43	3,969.48	3,675.99	6,897.17
SC	4,950.87	6,193.71	6,192.25	7,558.60	11,769.84	15,831.87	18,103.48	19,762.34	19,492.06	13,380.82	20,617.92
SD	907.00	572.00	559.00	586.00	1,237.88	1,521.50	1,753.50	1,923.75	2,406.63	2,606.53	2,629.42
TN	8,598.27	10,155.49	10,982.71	12,988.82	17,597.04	28,387.58	31,767.12	60,753.94	87,084.56	72,261.38	54,337.67
TX	1,088,767.77	1,094,276.99	1,131,030.13	1,143,881.77	1,152,638.24	1,144,585.80	1,038,542.78	1,060,536.45	1,037,119.99	1,073,417.23	1,056,728.18
UT	25,539.65	26,717.11	25,943.15	29,194.74	34,548.18	43,143.32	45,937.83	51,425.32	54,961.49	54,169.39	54,184.15
VA	1,519,072.07	1,425,448.78	1,186,492.73	1,152,090.46	1,165,692.37	1,175,467.01	1,134,449.57	1,048,495.09	1,017,740.25	1,253,898.31	1,460,389.77
VT	66,877.72	70,621.02	86,533.33	105,473.36	91,368.48	98,154.92	98,852.28	93,531.96	89,387.18	68,330.18	61,269.24
WA	175,030.00	165,425.08	155,111.48	195,436.87	218,671.75	240,103.86	274,558.65	297,547.82	291,509.70	251,896.07	221,401.83
WI	1,129,963.27	1,039,757.77	1,191,461.86	1,130,525.73	981,225.81	1,038,914.37	1,071,651.35	1,066,520.15	937,817.99	1,010,565.53	1,092,635.01
WV	853.65	1,655.04	1,725.47	2,582.42	3,264.98	3,701.81	4,525.59	5,160.63	6,640.44	3,835.30	3,564.32
WY	2,749.59	2,989.71	2,489.98	3,852.33	5,055.71	5,752.17	7,216.88	8,379.14	9,671.70	8,328.08	8,312.15
total	17,066,499.77	17,285,670.24	17,461,286.16	17,725,898.72	17,817,251.15	18,157,777.56	18,097,967.51	18,176,128.25	17,750,504.62	17,000,382.28	16,779,591.71

* Data compiled from Line 14, Column D + Line 15, Column D from Form TTB 5130.9, Brewer's Report of Operations
Line 14: Removed for consumption or sale (Racking/Keg)
Line 15: Removed tax-determined for consumption or sale to tavern on brewery premises (Racking/Keg)