

Date

1/22/2020

2/17/2020

Country

Country

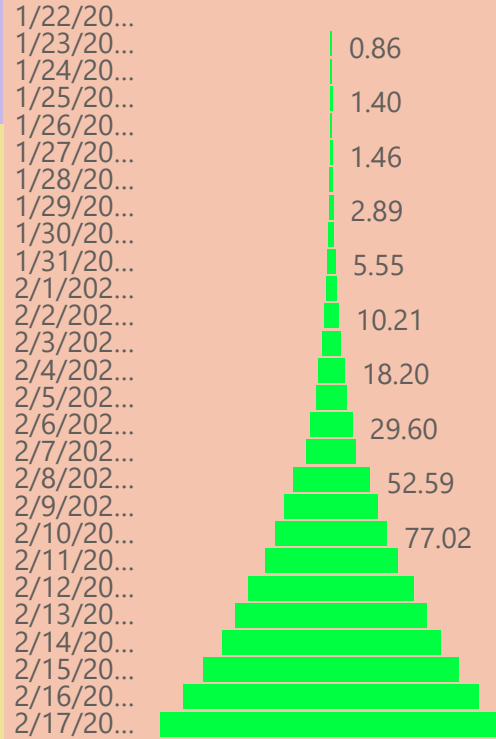
- ☐ Select all
- ☐ Australia
- ☐ Canada
- ☐ China
- ☐ Germany
- ☐ Hong Kong
- ☐ Macau
- ☐ Mainland China
- ☐ Others
- ☐ Taiwan
- ☐ US

Province/State

Province/State

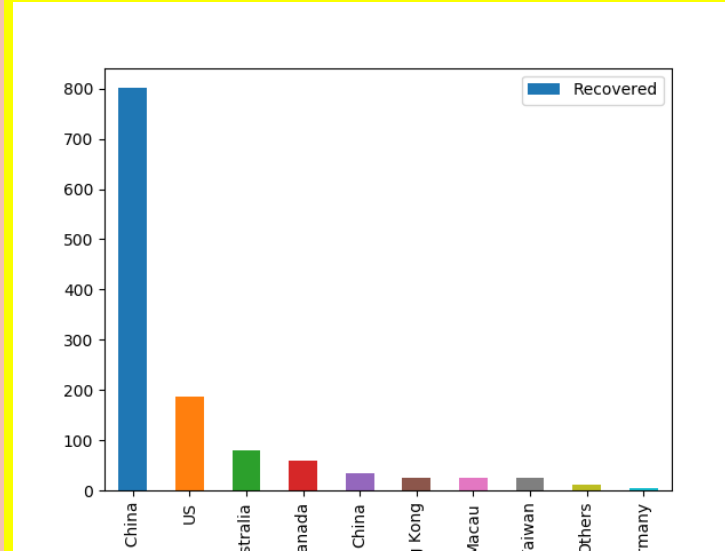
- ☐ Select all
- ☐ Anhui
- ☐ Arizona
- ☐ Bavaria
- ☐ Beijing
- ☐ Boston, MA
- ☐ British Columbia
- ☐ California
- ☐ Chicago
- ☐ Chicago, IL
- ☐ Chongqing
- ☐ Cruise Ship
- ☐ Diamond Princess

Average of Recovered by Date

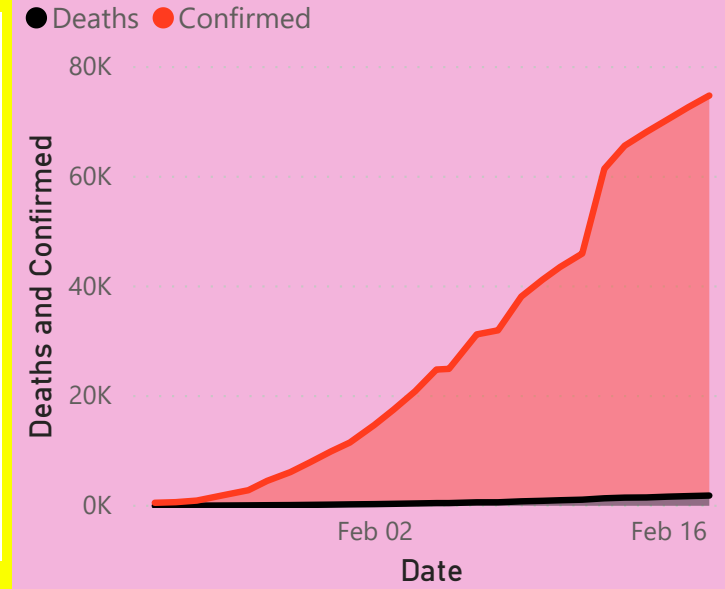


COVID-19

Count of Recovered and Country



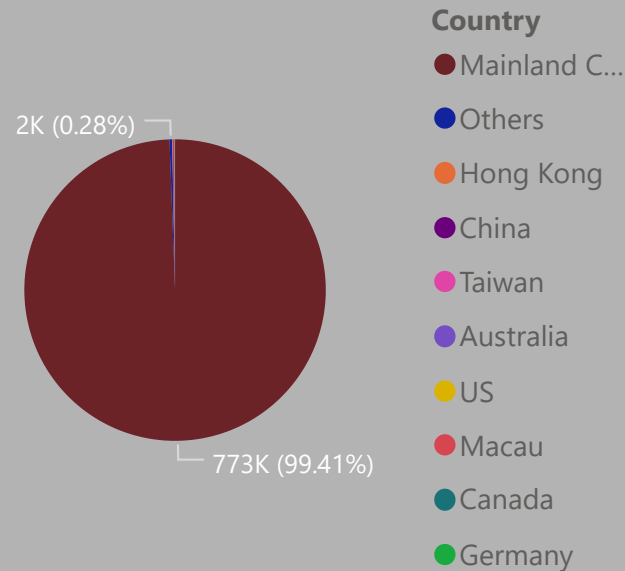
Deaths and Confirmed by Date



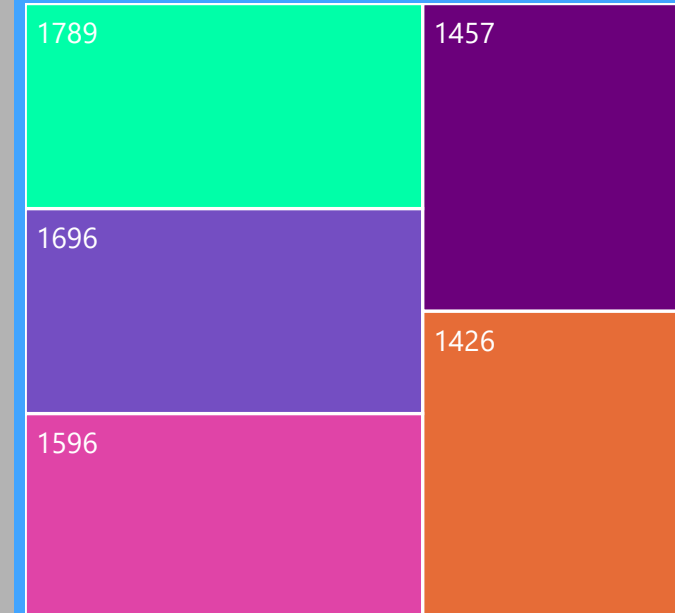
Province/State and Confirmed



Confirmed by Country



Count of Country by Deaths



778K

Confirmed

18K

Deaths

76K

Recovered