

# Global Superstore Sales Analysis Dashboard



→ next

Total sales

12.64M

Total Profit

1.47M

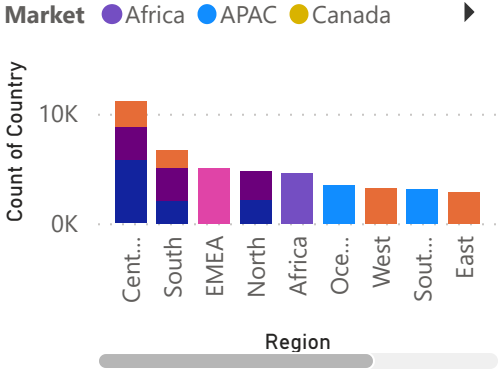
Year

2011	2013
2012	2014

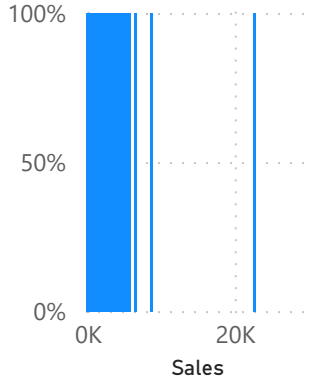
Total Customers

51.29K

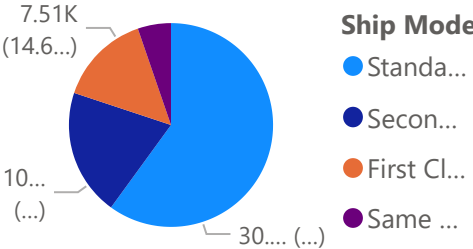
Count of Country by Region and Market



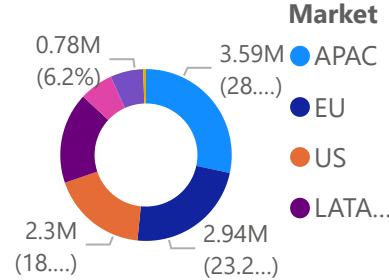
Count of Region by Sales



Count of Ship Mode by Ship Mode



Sum of Sales by Market



count of city by sales

City	Sum of Sales
Aachen	3,8
Aalen	9
Aalst	3
Aba	1,0
Abadan	1,3
Abakaliki	
Abbeville	2
Abbotsford	2
Abeokuta	1
Aberdeen	1,5
Total	12,642,5

count of state by sales

State	Sum of Sales
Zürich	11,707.7
Zulia	4,208.9
Zinder	362.7
Žilina	60.1
Ziguinchor	617.4
Zhytomyr	4,563.8
Zhejiang	26,953.3
Total	12,642,501.9

most selling product name

Showing results for Product name sorted by total sale descending





# Table View of Global Superstore Sales Analysis Dashboard



Total sales

Sum of Sales

2,259,450.90

Year

2011

2013

2012

2014

Total Profit

Sum of Profit

248,940.81

Total Customers

Count of Customer ID

8998

Region	Market	Count of Cou
Central	EU	
EMEA	EMEA	
Africa	Africa	
West	US	
Southeast Asia	APAC	
Oceania	APAC	
Central	LATAM	
East	US	
Total		8

Ship Mode	Count of Ship Mode
Standard Class	5365
Second Class	1799
First Class	1367
Same Day	467
Total	8998

Ask a question about your data

Sal

1

1

25.92

12.96

10.37

24.00

14.94

48.00

Total

8998

Market	Sum of Sales
APAC	639,245.26
US	484,247.50
EU	478,743.28
LATAM	385,098.16
EMEA	136,420.32
Africa	127,187.27
Total	2,259,450.90

count of city by sales

City	Sum of Sales
Aachen	41.04
Aba	134.95
Abadan	97.68
Abha	446.55
Abidjan	5,375.46
Acarigua	479.09
Acayucan	189.94
Accra	1,503.72
Acuña	392.52
Ad Diwaniyah	110.04
Total	2,259,450.90

count of state by sales

State	Sum of Sales
Zürich	399.9
Zulia	2,087.1
Ziguinchor	308.9
Zhejiang	4,030.1
Zhambyl	4.4
Zaporizhzhya	10.8
Zanjan	135.7
Total	2,259,450.9

Ask a question about your data

Try one of these to get started

count people

sort orders by city