

1.7088bn

revenue

233K

Total_capacity

134.6K

Total_successful_booking

57.8...

occupancy%

3.62

Average Rating

92

No of days

33.4K

Total_no_of_booking_cancelled

6.8K

Total no show bo...

100.0

Booking % by Platform

12.70K

ADR

7.35K

RevPAR

135K

Total Bookings

24.8...

cancellation%

0.05

no show %

100.00

Booking % by Room cl...

70.15%

Realisation %

1.46K

DBRN

0.28

Revpar WoW cha...

2.53K

DSRN

94K

Total Checked Out

1.03K

DURN

-0.82

Revenue WoW change...

0.28

Occupancy WoW c...

0.00

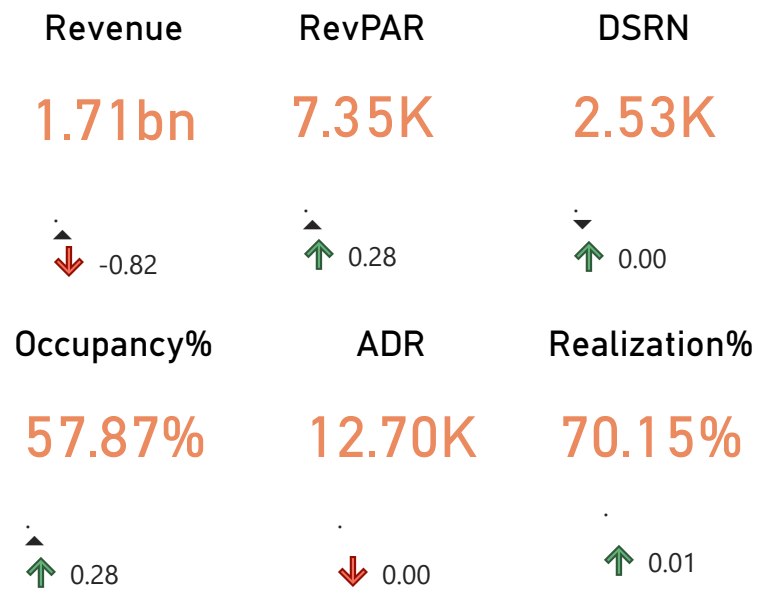
ADR WoW change %

Filter ByCity

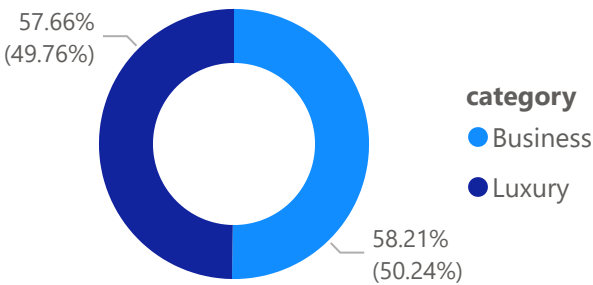
All

Filter By Class

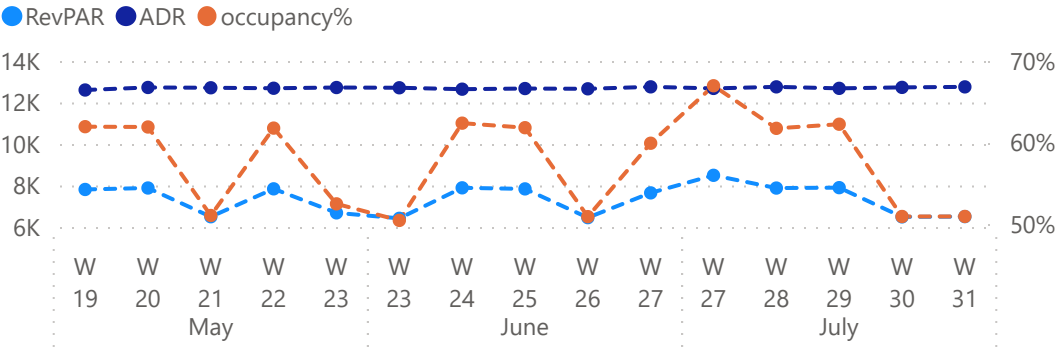
All



occupancy% by category



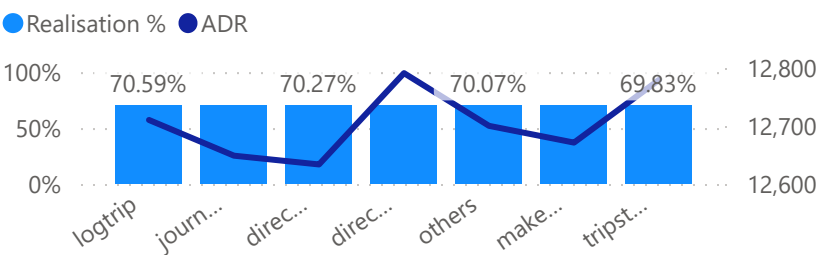
Trend by Key Metrics



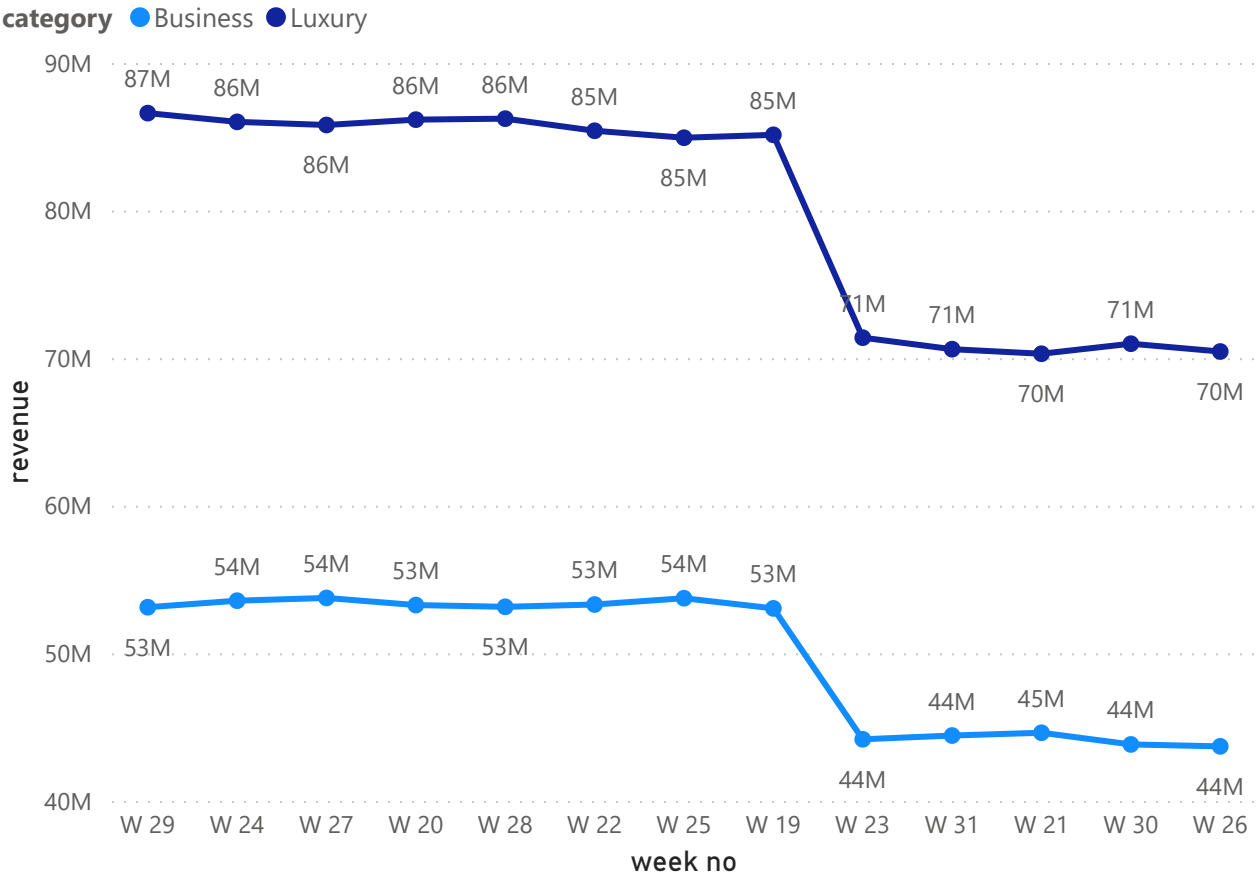
Property by Key Metrics

property_id	property_name	city	revenue	RevPAR	occupancy%	ADR	DSRN	DBRN	DURN	Realisation %	cancellation%	Average Rating
19558	Atliq Grands	Bangalore	54M	5,526.60	44.33%	12,468	107	47	33	70.06%	24.49%	2.37
19559	Atliq Exotica	Bangalore	59M	6,851.26	53.73%	12,751	95	51	36	70.76%	24.54%	3.04
19560	Atliq City	Bangalore	81M	8,964.92	65.53%	13,680	99	65	45	69.00%	26.46%	4.28
19561	Atliq Blu	Bangalore	72M	6,773.87	53.25%	12,722	117	62	43	69.80%	24.64%	3.08
19562	Atliq Bay	Bangalore	81M	9,312.48	65.66%	14,183	96	63	44	70.47%	24.29%	4.28
19563	Atliq Palace	Bangalore	68M	6,768.09	53.42%	12,670	110	59	41	69.50%	25.36%	3.02
16558	Atliq Grands	Delhi	36M	7,525.47	65.81%	11,436	52	34	24	70.01%	25.08%	4.25
16560	Atliq City	Delhi	54M	6,280.66	53.61%	11,714	95	51	36	71.20%	24.03%	3.01
16561	Atliq Blu	Delhi	57M	8,611.61	65.66%	13,115	73	48	33	69.85%	25.56%	4.28
16562	Atliq Bay	Delhi	56M	6,253.81	53.40%	11,712	98	52	36	69.34%	25.24%	3.07
16563	Atliq Palace	Delhi	88M	8,268.72	66.25%	12,480	117	78	54	70.02%	25.19%	4.27
18558	Atliq Grands	Hyderabad	46M	5,513.93	53.38%	10,331	91	49	34	69.73%	25.07%	3.06
Total			1688M	7,336.56	57.79%	12,696	2,528	1,461	1,025	70.14%	24.84%	3.62

Realisation % and ADR by booking_platform



revenue by week no and category



Trend by Key Metrics

