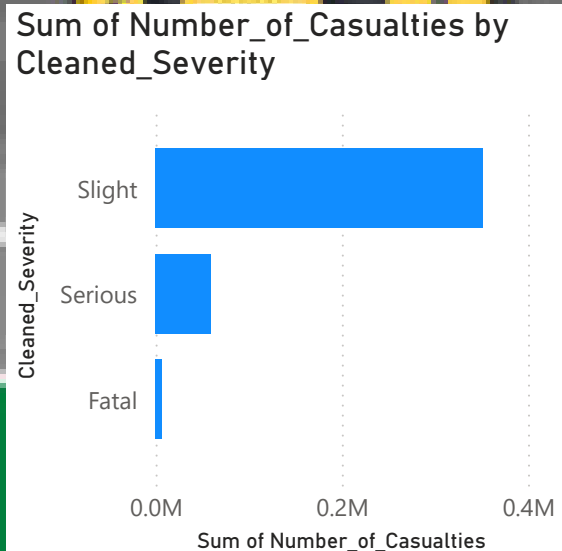
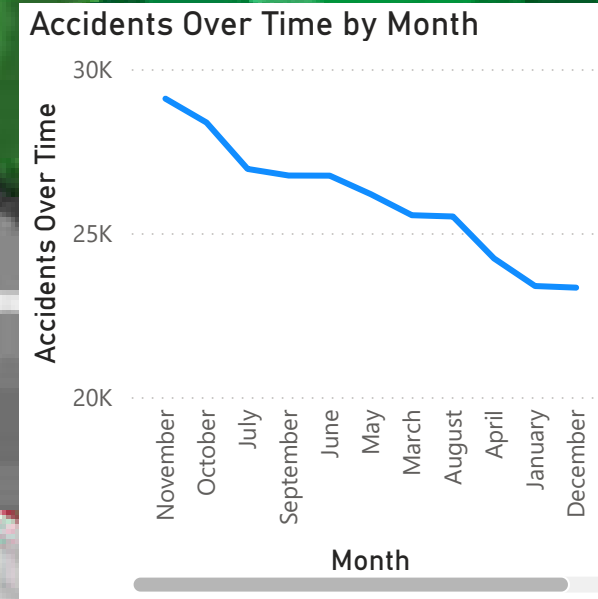


Total Accidents

308K

Sum of Number\_of\_Casualties

418K



Total Fatal Accidents

4K

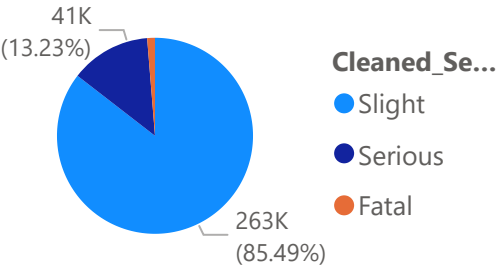
Avg Casualties per Accident

1.36

% Fatal Accidents

0.01

Total Accidents by Cleaned\_Severity



Year, Month, Accident\_Severity, R...

- ✓ ☐ 2021
- ✓ ☐ 2022

Weather\_Conditions

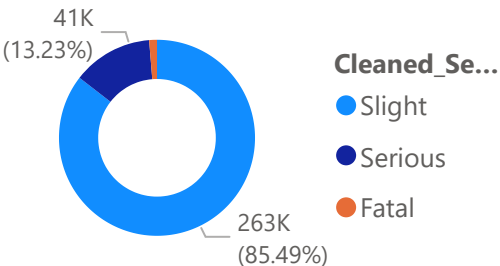
- Fine + High Winds
- Fine No High Winds
- Fog Or Mist
- Other
- Raining + High Winds
- Raining No High Winds
- Snowing + High Winds
- Snowing No High Winds



Total Accidents by Vehicle\_Type



Total Accidents by Cleaned\_Severity



Month	Fatal	Fetal	Serious	Slight
April	549	1	5082	27470
August	666		5190	29737
December	477	13	3998	27288
February	619	4	3864	24965
January	559	1	4250	26525
July	574		5346	30963
June	533	1	5317	30107
March	652	5	4808	28924
May	743	13	5391	29480
November	573	1	5177	33663
October	563	6	5161	32366
<b>Total</b>	<b>7083</b>	<b>52</b>	<b>59312</b>	<b>351434</b>