



# MUHAMMAD ASIM TALIB

## Trading Account - DASHBOARD

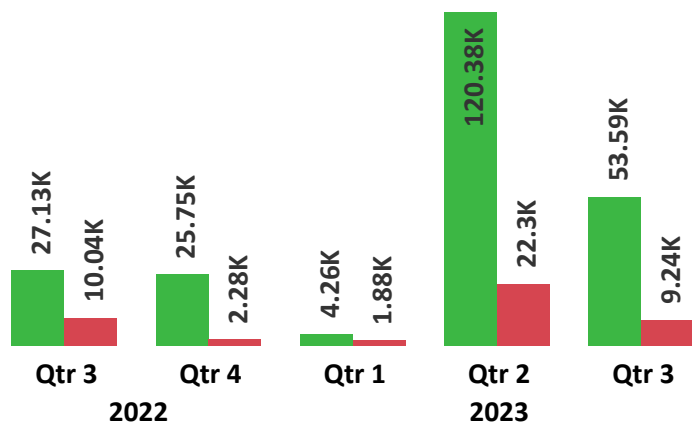
Trade Date

2022

2023


### Gross Profit VS Charges - (Year & Qtr Wise)

Gross Profit fees\_commission



### Net Profit and Loss by Month

Net Profit Loss



Loss

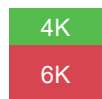
68.62K

Fees + Comm + CGT

54.18K

### Per Trade

Avg Loss Avg Profit



Gross Profit

231.11K

Withdrawal

35.60K

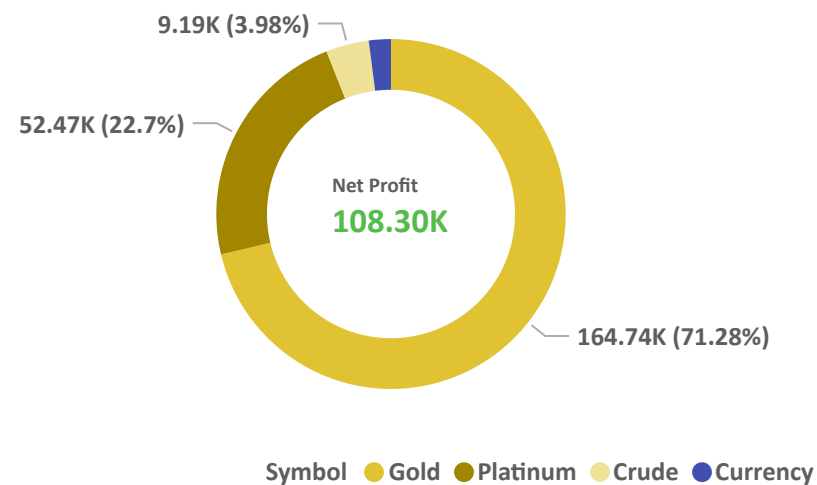
Total Deposit

235K

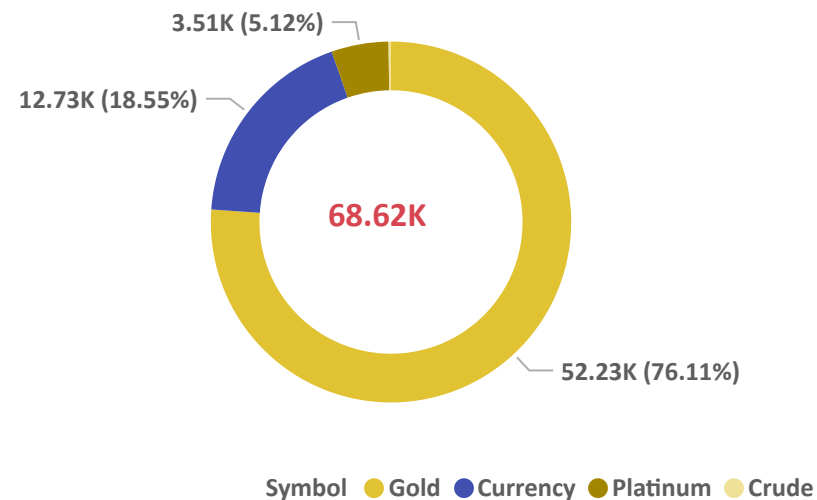
Total Equity

190.71K

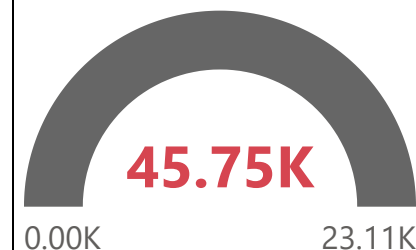
### Gross Profit by Symbol




### Loss by Symbol



### Deducted Charges VS 10% Charges of G.Profit



### Total Trades VS 90% of Successful Trades



### Net Profit VS 15% raise with Actual Deposit

